

APPROPRIATION ACCOUNTS (2022-23)



लोकहितार्थ सत्यनिष्ठा Dedicated to Truth in Public Interest



Government of Uttarakhand

Government of Uttarakhand

APPROPRIATION ACCOUNTS

For the year 2022-23

GOVERNMENT OF UTTARAKHAND

TABLE OF CONTENTS

		Pages (s)
	TABLE OF CONTENTS	i
	INTRODUCTORY	iii
	SUMMARY OF APPROPRIATION ACCOUNTS	iv
	REPORT OF THE COMPTROLLER AND AUDITOR GENERAL OF	XV
	INDIA	
	GRANT/APPROPRIATION NUMBER AND NAME -	
01	LEGISLATURE	1
02	GOVERNOR	4
03	COUNCIL OF MINISTERS	6
04	JUDICIAL ADMINISTRATION	9
05	ELECTION	14
06	REVENUE AND GENERAL ADMINISTRATION	17
07	FINANCE, TAX, PLANNING, SECRETARIAT & MISCELLANEOUS	26
	SERVICES	
08	EXCISE	50
09	PUBLIC SERVICE COMMISSION	52
10	POLICE AND JAIL	54
11	EDUCATION, SPORTS, YOUTH WELFARE & CULTURE	61
12	MEDICAL, HEALTH & FAMILY WELFARE	83
13	WATER SUPPLY, HOUSING & URBAN DEVELOPMENT	95
14	INFORMATION	104
15	WELFARE SCHEMES	108
16	LABOUR & EMPLOYMENT	124
17	CROP HUSBANDRY & RESEARCH	128
18	CO-OPERATIVE	134
19	RURAL DEVELOPMENT	136
20	IRRIGATION & FLOOD	142
21	ENERGY	151
22	PUBLIC WORKS	154
23	INDUSTRIES	160
24	TRANSPORT	168
25	FOOD	174
26	TOURISM	178
27	FOREST	182
	ANIMAL HUSBANDARY	190
29	HORTICULTURE DEVELOPMENT	196
30	WELFARE OF SCHEDULED CASTES	200
31	WELFARE OF SCHEDULED TRIBES	220

APPENDICES

APPENDIX I	Expenditure met out of advances from the Contingency Fund sanctioned during the year 2022-2023 but not recouped to the fund till the close of the year.	241
APPENDIX II	Statement showing Grant-wise details of estimates and actual in respect of recoveries adjusted in the accounts in reduction of expenditure.	242
APPENDIX III	Suspense Transactions-Irrigation Department-Revenue Portion.	244
APPENDIX IV	Suspense Transactions-Irrigation Department-Capital Portion.	245
APPENDIX V	Suspense Transactions-Public Works Department.	246

INTRODUCTORY

This compilation containing the Appropriation Accounts of the Government of Uttarakhand for the year 2022-2023 presents the Accounts of sums expended in the year ended 31 March 2023 compared with the sums specified in the schedules appended to the Appropriation Acts passed under Articles 204 and 205 of the Constitution of India.

In these Accounts-

- 'O' Stands for Original Grant or Appropriation.
- 'S' Stands for Supplementary Grant or Appropriation.
- 'R' Stands for Re-appropriation, Withdrawals or Surrenders sanctioned by the competent authority.

Charged Appropriation and Expenditure are shown in italics.

Norms of selection for Comments

Norms of selection for Comments in Savings:

- a When overall savings in any sector of a grant (ie; Revenue-Voted, Revenue-Charged, Capital-Voted and Capital-Charged) exceeds TWO *PER CENT* of the total budget provisions under each sector of the grant or ₹ 5.00 lakh, whichever is higher.
- b When savings under the individual Sub-head of a grant exceeds TEN PER CENT of the budget provisions of respective Sub-heads or $\stackrel{?}{\sim}$ 5.00 lakh, whichever is higher.

Norms of selection for Comments in Excess:

- a The excess expenditures under the total of any sector of a grant (ie; Revenue-Voted, Revenue-Charged, Capital-Voted and Capital-Charged) are invariably commented upon for regularisation, irrespective of amount of excess.
- b Comments are made in individual Sub-heads for excess in each case where amount of excess is ₹ 2.00 lakh and above or TEN *PER CENT* of the budget provisions, whichever is less.

SUMMARY OF

Number and Name of	Total grant/ap	propriation	Expenditure		
grant/appropriation	Revenue	Revenue Capital		Capital	
			(₹in the	ousand)	
(1)	(2)	(3)	(4)	(5)	
01. LEGISLATURE					
Voted	82,28,63	12,00,00	67,24,42	1,00,00	
Charged	2,54,21		2,14,51		
02. GOVERNOR					
Voted <i>Charged</i>	 14,98,38		12,95,55		
03. COUNCIL OF MIN	NICTEDC				
Voted	59,29,70	50,20,00	38,14,72	47,74,31	
Charged					
04. JUDICIAL ADMIN	IISTRATION				
Voted	3,00,35,56	1,58,65,50	2,54,01,21	96,03,62	
Charged	67,79,01		54,78,58		
05. ELECTION					
Voted	94,96,15	2,90,88	82,03,01	2,49,76	
Charged					
06. REVENUE AND G	ENERAL ADM	INISTRATIO:	N		
Voted	21,92,99,47	2,74,35,01	17,37,57,34	2,34,19,94	
Charged	2,62,78		2,44,49		
07. FINANCE, TAX, P SERVICES	LANNING, SEC	CRETARIAT &	& MISCELLAN	NEOUS	
Voted	1,12,10,76,76	15,36,13,02	1,03,78,73,67	11,68,41,43	
Charged		75,78,24,03	52,17,68,14	84,74,77,00	
00 PVICYO					
08. EXCISE	20.42.00	2 00 00	20 40 21		
Voted	38,42,00	2,00,00	32,48,21		
Charged					

APPROPRIATION ACCOUNTS

Expenditure Compared with total grant/appropriation

Savir	ng	E	xcess	Percen	tage of Sa	ving(-)/exc	ess(+)
Revenue	Capital	Revenue	Capital	2022		2021-	
		(₹in	thousand)	Revenue	Capital	Revenue	Capital
(6)	(7)	(8)	(9)	(10)	(11)	(12)	(13)
15,04,21	11,00,00			(-)18.28	(-)91.67	(-)12.66	(-)85.00
39,70				(-)15.62		(-)14.27	
2,02,83				(-)13.54		(-)6.89	
21,14,98	2,45,69			(-)35.67	(-)4.89	(-)59.03	(-)20.13
46,34,35	62,61,88			(-)15.43	(-)39.47	(-)17.26	(-)74.63
13,00,43				(-)19.18		(-)19.33	
12,93,14	41,12			(-)13.62	(-)14.14	(-)16.58	(-)37.78
4,55,42,13	40,15,07			(-)20.77	(-)14.63	(-)41.47	(-)7.51
18,29				(-)6.96		(-)19.26	
8,32,03,09	3,67,71,59			(-)7.42	(-)23.94	(-)13.39	(-)54.71
12,53,66,43			8,96,52,97 (8,96,52,97,064)	(-)19.37	(+)11.83	(-)21.47	(-)9.70
5,93,79	2,00,00			(-)15.46	(-)100.00	(-)19.16	

SUMMARY OF

Number and Name of	Total grant/ap	propriation	Expenditure		
grant/appropriation	Revenue	Capital	Revenue	Capital	
			(₹in tho	usand)	
(1)	(2)	(3)	(4)	(5)	
09. PUBLIC SERVICE	E COMMISSION	I			
Voted	20,49,50	7,00,00	20,07,57	1,42,08	
Charged	48,13,51		39,89,21		
10. POLICE AND JAI	L				
Voted	24,01,45,64	46,50,00	21,86,00,99	46,05,73	
Charged					
11. EDUCATION, SPO	ORTS, YOUTH V	WELFARE & (CULTURE		
Voted	1,00,97,17,02	5,22,49,67	91,03,25,97	4,14,90,71	
Charged					
12. MEDICAL, HEAL	TH & FAMILY	WELFARE			
Voted	40,31,93,40	3,95,07,42	34,88,09,45	2,98,37,44	
Charged					
13. WATER SUPPLY,	HOUSING & U	RBAN DEVEL	OPMENT		
Voted	9,83,04,93	15,13,96,26	8,88,08,89	10,35,65,60	
Charged					
14. INFORMATION					
Voted	1,78,78,88	1,00,00	1,67,26,24		
Charged					
15. WELFARE SCHEI	MES				
Voted	29,85,85,90	1,34,88,68	22,84,99,98	62,08,94	
Charged					
16. LABOUR & EMPI	LOYMENT				
Voted	5,61,19,50	68,77,11	3,46,05,31	48,33,67	
Charged					

APPROPRIATION ACCOUNTS (Contd.) Expenditure Compared with total grant/appropriation Saving Excess Percentage of Saving(-)/excess(+)

Savii	ng	Exc	ess	Percentage of Saving(-)/excess(+			ess(+)
Revenue	Capital	Revenue		2022	-23	2021-	22
		(₹in th	ousand)	Revenue	Capital	Revenue	Capital
(6)	(7)	(8)	(9)	(10)	(11)	(12)	(13)
41,93	5,57,92					(-)2.84	(-)100.00
8,24,30				<i>(-)17.12</i>		(-)15.52	
				()0.0 -	() a a =	()40.04	/\=
2,15,44,65	44,27			(-)8.97		(-)10.04	(-)7.61
0.02.01.05	1.07.50.07			()0.94	()20.50	(-)10.49	()47.75
9,93,91,05	1,07,58,96			(-)9.84	(-)20.39	(-)10.49	(-)47.73
5 42 82 05	96,69,98			(-)13 49	(-)24 48	(-)22.63	(-)34 84
3,43,63,93	90,09,98			()13.17	()2 1.10	()22.03	()5 1.0 1
94 96 04	4,78,30,66			(-)9.66	(-)31.59	(-)38.53	(-)42.04
11,52,64	1,00,00			(-)6.45	(-)100.00	(-)2.97	(-)47.22
, , , , , , , , , , , , , , , , , , ,							
7,00,85,92	72,79,74			(-)23.47	(-)53.97	(-)29.77	(-)68.67
2,15,14,19	20,43,44			(-)38.34	(-)29.71	(-)15.07	(-)56.29

SUMMARY OF

Number and Name of	Total grant/ap	propriation	Expenditure		
grant/appropriation	Revenue	Capital	Revenue	Capital	
			(₹in tho	ısand)	
(1)	(2)	(3)	(4)	(5)	
17. CROP HUSBANDI	DV & DESEADA	ч			
Voted	11,93,93,55	69,20,63	9,59,41,13	44,42,28	
Charged	11,75,75,55	07,20,03	7,57,41,15		
Chargea					
18. CO-OPERATIVE					
Voted	1,24,79,86	87,00,00	1,12,89,60	73,00,00	
Charged					
19. RURAL DEVELOI	PMENT				
Voted	14,11,78,62	28,87,69,38	11,56,36,18	18,51,71,56	
Charged					
20. IRRIGATION & F.	LOOD				
Voted	5,66,31,84	7,59,87,03	4,94,17,53	3,54,94,38	
Charged	3,00,00		41,60		
21. ENERGY					
Voted	31,30,34	4,51,44,19	16,66,64	1,32,49,34	
Charged	31,30,34		10,00,04	1,32,47,34	
Chargea					
22. PUBLIC WORKS					
Voted	10,49,43,22	15,65,80,00	9,02,35,38	12,35,13,74	
Charged	10,78,30		6,32,56		
23. INDUSTRIES					
Voted	3,90,61,58	1,59,56,02	3,25,25,19	1,20,39,62	
Charged		, ,, 			
24. TRANSPORT					
Voted	1,72,89,57	1,89,85,78	1,54,09,97	1,39,64,72	
Charged	-,,,				
3 6					

APPROPRIAT				mant/an	onvictio			
Savi	_	_	ed with total g cess			ving(-)/exc	ess(+)	
Revenue		Revenue	Capital	2022			2021-22	
	•		ousand)		Capital			
(6)	(7)	(8)	(9)	(10)	(11)	(12)	(13)	
2,34,52,42	24,78,35			(-)19.64	(-)35.81	(-)11.70	(-)36.83	
11,90,26	14,00,00			(-)9.54	(-)16.09	(-)19.99	(-)100.00	
,, 								
				().10.00	() - 0		/\ - 101	
2,55,42,44	10,35,97,82			(-)18.09	(-)35.88	(-)27.51	(-)24.91	
72,14,31	4,04,92,65			(-)12.74	(-)53.29	(-)14.42	(-)68.72	
2,58,40				(-)86.13				
14,63,70	3,18,94,85			(-)46.76	(-)70.65	(-)7.82	(+)39.39	
1,47,07,84	3,30,66,26			(-)14.02	(-)21.12	(-)18.71	(-)23.00	
4,45,74				(-)41.34		(-)12.02		
65,36,39	39,16,40			(-)16.73	(-)24.54	(-)29.64	(-)79.92	
18,79,60	50,21,06			(-)10.87	(-)26.45	(-)29.29	(-)74.54	

SUMMARY OF

Number and Name of	Total grant/a	ppropriation	Expenditure		
grant/appropriation		Revenue Capital		Capital	
			(₹in the		
(1)	(2)	(3)	(4)	(5)	
25. FOOD					
Voted	2,63,29,73	3,24,00,01	1,81,43,61	3,09,86,01	
Charged	-,,,				
26. TOURISM					
Voted	1,34,09,26	2,23,00,03	1,20,22,63	1,91,61,40	
Charged					
27. FOREST					
Voted	8,52,76,62	90,47,40	7,61,84,31	52,60,20	
Charged					
28. ANIMAL HUSBA	ANDARY				
Voted	4,94,17,80	65,25,02	4,04,22,74	26,55,01	
Charged					
29. HORTICULTUR	E DEVELOPME	NT			
Voted	5,36,74,41	36,10,01	3,95,12,59	15,62,50	
Charged	1,99,48		1,65,01		
30. WELFARE OF S	CHEDULED CA	STES			
Voted	17,38,93,18	3,55,97,84	11,04,33,69	2,33,57,81	
Charged					
31. WELFARE OF S	CHEDULED TR	IBES			
Voted	4,66,40,97	1,52,77,30	2,71,94,94	1,07,07,99	
Charged					
Total					
Voted	4,46,66,53,59	1,21,43,94,19	3,84,34,43,11	83,45,39,79	
Charged	66,23,20,24	75,78,24,03	53,38,29,65	84,74,77,00	
GRAND TOTAL	5,12,89,73,83	1,97,22,18,22	4,37,72,72,76	1,68,20,16,79	

APPROPRIATION ACCOUNTS (Contd.) Expenditure Compared with total grant/appropriation

Savi	ing	Exc	ess	Percentage of Saving(-)/excess(ess(+)
Revenue	Capital	Revenue	Capital			2021-	
		(₹in the	ousand)	Revenue	Capital	Revenue	Capital
(6)	(7)	(8)	(9)	(10)	(11)	(12)	(13)
81,86,12	14,14,00			(-)31.09	(-)4.36	(-)36.99	(-)1.03
13,86,63	31,38,63			(-)10.34	(-)14.07	()38 46	(-)27.02
13,80,03	31,38,03			(-)10.54	(-)14.07	(-)36.40	(-)27.02
90,92,31	37,87,20			(-)10.66	(-)41.86	(-)13.67	(-)39.43
89,95,06	38,70,01			(-)18.20	(-)59.31	(-)18.16	(-)73.29
1 11 61 02	20.45.51			()2(20	()56.72	()17.20	()22 00
1,41,61,82	20,47,51			(-)26.38		(-)17.30	(-)23.88
34,47				(-)17.28		(-)9.46	
6,34,59,49	1,22,40,03			(-)36.49	(-)34.38	(-)42.25	(-)49.13
0,54,57,47	1,22,40,03						
1,94,46,03	45,69,31			(-)41.69	(-)29.91	(-)32.78	(-)44.33
				()10.05	()21.22	()10.00	()2665
62,32,10,48	37,98,54,40		0.07.53.07	(-)13.95	(-)31.28	(-)18.88	(-)36.91
12,84,90,59	25.00.54.40		8,96,52,97	(-)19.40	(+)11.83	(-)21.38	(-)9.70 (-)20.05
75,17,01,07	37,98,54,40		8,96,52,97	(-)14.66	(-)14.71	(-)19.22	(-)30.05

Summary of Appropriation Accounts-(Contd.)

The Excess over the following Charged Appropriation requires regularisation:

Capital Section

07-Finance, Tax, Planning, Secretariat & Miscellaneous Services

The expenditure shown in the summary of Appropriation Accounts does not include an amount of ₹ 1,78,50,36 thousand spent out of advances from the Contingency Fund sanctioned during 2022-23 which was not recouped to the Fund till the close of the year. The details of expenditure are given in **Appendix-I.**

The expenditure shown in the summary of Appropriation Accounts include an amount of ₹ 2,68,66,45 thousand spent out of advance from the Contingency fund in previous years which have been recouped during the financial year 2022-23. It has also been shown in ₹ thousand under Grants, it pertains to.

The expenditure shown in the summary of Appropriation Accounts includes an amount of ₹ 6,05,28 thousand (It has also been shown under Grants, it pertains to) which are lying unspent in DDOs' Bank Accounts as on 31.03.2023. This information is based on the data received from 04 CCOs out of 62 CCOs of State Government. However, out of 62 CCOs, 36 have not responded, whereas 22 have reported 'Nil' amount in their DDOs' Bank Accounts as on 31.03.2023.

As the Grants and Appropriation are for gross amounts required for expenditure, the expenditure figures shown against them do not include recoveries (details given in **Appendix-II**) adjusted in the accounts in reduction of expenditure. The net expenditure figures are shown in the Finance Accounts.

Summary of Appropriation Accounts-(Concld.)

The reconciliation between the total expenditure according to the Appropriation Accounts for 2022-23 and that shown in the Finance Accounts for the year is given below:

	Charged		Voted		
]	Revenue	Capital	Revenue (₹ In thousan	Capital (ds)	
Total Expenditure accord	ing to Appropriation	n Accounts			
	53,38,29,65	84,74,77,00	3,84,34,43,11	83,45,39,79	
Deduct-Total of recoverie	Deduct-Total of recoveries as shown in Appendix-II				
	•••			57,25,58	
Net expenditure as shown in Statement No. 11 of the Finance Accounts					
	53,38,29,65	84,74,77,00	3,84,34,43,11	82,88,14,21	

The Details of the recoveries referred to above are given in Appendix-II

Report of the Comptroller and Auditor General of India

Audit of the Appropriation Accounts of the Government of Uttarakhand

Opinion

We have audited the Appropriation Accounts of the Government of Uttarakhand for the year ended 31 March 2023, which present the accounts of the sums expended in the year compared with the sums specified in the schedules appended to the Appropriation Acts passed under Article 204 and 205 of the Constitution of India. The Finance Accounts of the Government for the year showing the financial position along with the accounts of the receipts and disbursements of the Government for the year are presented separately.

On the basis of the information and explanations that my officers required and have obtained and as a result of test audit of the accounts, in my opinion, the Appropriation Accounts read with the observations in this compilation present fairly the accounts of the sums expended in the year ended 31 March 2023 compared with the sums specified in the schedules appended to the Appropriation Acts passed by the State Legislature under Article 204 and 205 of the Constitution of India.

Observations arising from audit of these accounts as well as audit conducted during the year or earlier years are contained in my Financial, Compliance and Performance Audit Reports on the Government of Uttarakhand being presented separately for the year ended 31 March 2023.

Basis for Opinion

The audit was conducted in accordance with the CAG's Auditing Standards. These Standards require that we plan and perform audits to obtain reasonable assurance that the accounts are free from material misstatement. An audit includes examination, on a test basis, of evidence relevant to the amounts and disclosures in the financial statements. The audit evidence that we have obtained provides a basis for my opinion.

Responsibilities for Preparation of the Initial and Subsidiary Accounts

The State Government is responsible for obtaining authorisation of budget from the State Legislature. The State Government and those responsible for execution of budget such as treasuries, offices and departments of the Government of Uttarakhand are responsible for preparation and correctness of the initial and subsidiary accounts as well as for ensuring the regularity of transactions in accordance with the applicable laws, standards, rules and regulations.

Also, they are responsible for rendering the initial and subsidiary accounts and information related thereto to the Office of the Accountant General (Accounts and Entitlements) of Uttarakhand for compilation and preparation of the Appropriation Accounts.

xvi

Responsibilities for Compilation of Annual Accounts

The Office of the Accountant General (Accounts and Entitlements) of Uttarakhand functioning under my control is responsible for compilation and preparation of Annual Accounts of the State Government. This is in accordance with the requirements of the Comptroller and Auditor General's (Duties, Powers and Conditions of Service) Act, 1971.

The Annual Accounts have been compiled from the vouchers, challans and initial and subsidiary accounts rendered by the treasuries, offices and departments of the Government of Uttarakhand and the statements received from the Reserve Bank of India.

Responsibilities for the Audit of the Annual Accounts

The audit of the Annual Accounts is conducted through the Office of the Principal Accountant General (Audit) in accordance with the requirements of Articles 149 and 151 of the Constitution of India and the Comptroller and Auditor General's (Duties, Powers and Conditions of Service) Act, 1971 for expressing an opinion on these Accounts based on the results of such audit.

The Office of the Principal Accountant General (Audit) and the Office of the Accountant General (Accounts and Entitlements) are independent organisations with distinct cadres, separate reporting lines and management structure.

7

Date: 27.10.2023 (GIRISH CHANDRA MURMU)

Place: New Delhi Comptroller and Auditor General of India

Grant No. 01 LEGISLATURE

Major Heads

Total Grant/ Actual Excess (+)

Appropriation Expenditure Saving (-)

(₹ in thousands)

Revenue:

2011 Parliament, State/Union Territory Legislatures

Voted-

Original 82,28,63 82,28,63 67,24,42 (-)15,04,21 Supplementary ...

Amount surrendered during the year (March 2023) ...

Charged-

Original 2,54,21 2,54,21 2,14,51 (-)39,70 Supplementary ...

Amount surrendered during the year (March 2023) ...

Capital:

4059 Capital Outlay on Public Works

Voted-

Original 12,00,00 12,00,00 1,00,00 (-)11,00,00 Supplementary ...

Amount surrendered during the year (March 2023) ...

NOTES AND COMMENTS

Revenue:

Voted-

- (i) Out of final saving of ₹ 1,504.21 lakh, no amount could be anticipated for surrender.
- (ii) There was a persistent saving under the Revenue Voted Section of the grant for last five years as under-

		(₹ in lakhs)
Year	Budget	Expenditure	Savings
	Provision		
2017-18	4,364.73	4,318.90	45.83
2018-19	7,234.35	6,915.19	319.16
2019-20	7,068.51	6,465.44	603.07
2020-21	6,702.44	5,974.19	728.25
2021-22	6,804.98	5,943.39	861.59

Grant No. 01 LEGISLATURE contd...

Sl.	Head	Total Grant/	Actual	Excess (+)
No.		Appropriation Exp	oenditure	Savings (-)
				(₹ in lakhs)

(iii) Saving occurred under the following head:

2011 Parliament/State/Union Territory Legislatures

- 02 State/Union Territory Legislatures
- 103 Legislative Secretariat
- 03 Legislative Assembly Secretariat

O 4,478.02 4,493.02 3,348.38 (-)1,144.64 R 15.00

Augmentation in provision through re-appropriation by ₹ 15.00 lakh on 14 February 2023 was due to requirement of fund for Payment for professional and specialized services. Reasons for final saving under the head have not been intimated (June 2023).

Revenue: Charged-

- (iv) Out of final saving of ₹ 39.70 lakh, no amount could be anticipated for surrender.
- (v) There was a persistent saving under the Revenue Charged Section of the appropriation for last five years as under-

			(₹ in lakhs)
Year	Budget	Expenditure	Savings
	Provision		
2017-18	238.59	138.75	99.84
2018-19	261.32	221.88	39.44
2019-20	224.82	223.80	1.02
2020-21	237.22	232.35	4.87
2021-22	255.76	219.26	36.50

(vi) Saving occurred under the following head:

2011 Parliament, State/Union Territory Legislatures

- 02 State/Union Territory Legislatures
- 101 Legislative Assembly
- 03 Legislative Assembly

O 2,54.21 2,54.21 2,14.51 (-)39.70 Reasons for final saving under the head have not been intimated (June 2023).

Capital:

Voted-

(vii) Out of final saving of ₹ 1,100.00 lakh, no amount could be anticipated for surrender.

Grant No.	01	LEGISLA	ATURE	concld.

Sl.	Head	Total Grant Actual	Excess (+)
No.		Expenditure	Savings (-)
			(₹ in lakhs)

(viii) There was a persistent saving under the Capital Voted Section of the grant for last five years as under-

		(₹ in lakhs)
Year	Budget	Expenditure	Savings
	Provision		
2017-18	2,020.00	1,974.12	45.88
2018-19	3,150.00	3,145.00	5.00
2019-20	1,560.00	1,200.09	359.91
2020-21	1,060.00	183.32	876.68
2021-22	1,300.00	195.00	1,105.00

(ix) Instances where the entire provision remained un-utilized:

4059 Capital Outlay on Public Works

- 80 General
- 051 Construction
- (1) 03 Construction of Summer Legislative Assembly in Gairsen
 O 1,000.00 1,000.00 0.00 (-)1,000.00
 During 2021-22 also, entire provision under the above head remained un-utilised.
- (2) 04 International Parliamentary Study Research and Training Institute in Gairsen (Bhararisain)

 O 100.00 100.00 0.00 (-)100.00

 During 2021-22 also, entire provision under the above head remained un-utilised.

Reasons for non-utilisation of entire provision under the above heads have not been intimated (June 2023).

Grant No. 02 GOVERNOR

Major Heads Total Appropriation Actual Excess (+)

Expenditure Saving (-)

(₹ in thousands)

Revenue:

2012 President, Vice-President, Governor/Administrator of Union Territories

Charged-

Original *14,77,33*

14,98,38 12,95,55 (-)2,02,83

Supplementary 21,05

Amount surrendered during the year (March 2023)

The expenditure under Revenue Charged section of the appropriation includes ₹ 7thousand which are lying unspent in DDO's Bank Accounts as on 31.03.2023.

NOTES AND COMMENTS

Revenue:

Charged-

- (i) Out of final saving of ₹ 202.83 lakh, no amount could be anticipated for surrender.
- (ii) In view of final saving of ₹ 202.83 lakh, supplementary appropriation of ₹ 21.05 lakh obtained in December 2022 proved unnecessary.
- (iii) There was a persistent saving under the Revenue Charged Section of the appropriation for last five years as under-

			(₹ in lakhs)
Year	Budget	Expenditure	Savings
	Provision		
2017-18	1,040.07	821.64	218.43
2018-19	1,252.95	937.41	315.54
2019-20	1,293.19	930.99	362.20
2020-21	1,197.07	991.19	205.88
2021-22	1,190.68	1,108.70	81.98

(iv) Saving occurred under the following heads:

Sl. Head Total Appropriation Actual Excess (+)
No. Expenditure Savings (-)
(₹ in lakhs)

2012 President, Vice-President, Governor/Administrator of Union Territories

- 03 Governor/Administrator of Union Territories
- 090 Secretariat
- (1) 03 Establishment Expenses

O 900.04 906.09 753.68 (-)152.41 S 6.05

Sl. No.	Head	Grant No.	02 GOVERN Total Appro		ld. Actual Expenditure	Excess (+) Savings (-) (₹ in lakhs)
(2)		Emoluments and Allowan	ces of the Gove	ernor/Adm	ninistrator of Uni	` /
(2)	03	Governor O	42.00	42.00	28.50	(-)13.50
		Reasons for final saving 2023).	under the abov			
	(v)	Excess occurred under the	e following hea	d٠		

(v) Excess occurred under the following head:

2012 President, Vice-President, Governor/Administrator of Union Territories

- 03 Governor/Administrator of Union Territories
- 106 Entertainment Expenses
- 03 Entertainment/Hospitality Expenditure

11.30

14.40 14.40 0.00

R 3.10

Augmentation in provision through re-appropriation by $\stackrel{?}{\checkmark}$ 3.10 lakh on 19 February 2023 was due to requirement of fund for hospitality expenses.

Grant No. 03 COUNCIL OF MINISTERS

Major Heads Total Grant Actual Excess (+)

Expenditure Saving (-)

(₹ in thousands)

Revenue:

2013 Council of Ministers

Voted-

Original 48,79,70

59,29,70 38,14,72 (-)21,14,98

Supplementary 10,50,00

Amount surrendered during the year (March 2023)

Capital:

4059 Capital Outlay on Public Works

Voted-

Original 50,20,00

50,20,00 47,74,31 (-)2,45,69

Supplementary ...

Amount surrendered during the year (March 2023)

NOTES AND COMMENTS

Revenue:

Voted-

- (i) Out of final saving of ₹ 2,114.98 lakh, no amount could be anticipated for surrender.
- (ii) In view of final saving of ₹ 2,114.98 lakh, supplementary grant of ₹ 1,050.00 lakh obtained in December 2022 proved unnecessary.
- (iii) There was a persistent saving under the Revenue Voted Section of the grant for last five years as under-

			(₹ in lakhs)
Year	Budget	Expenditure	Savings
	Provision		
2017-18	6,429.99	5,231.05	1,198.94
2018-19	7,671.59	6,446.14	1,225.45
2019-20	4,651.90	3,670.68	981.22
2020-21	6,220.20	5,027.30	1,192.90
2021-22	18,327.56	7,508.67	10,818.89

Grant No	03	COUNCIL	OF MINISTERS contd	
THAILLING.	w		COLUMN TARREST TARREST CONTRA	

Sl. No.	Head		3 COUNCIL O	Total Grant	Actual Expenditure	Excess (+) Savings (-) (₹ in lakhs)
	(iv)	Saving occurred und	er the following	heads:		(
	2013 00	Council of Minister	·s			
(1)	101	Salary of Ministers a Salary & other allow Assembly Secretary			, Deputy Ministe	er and
		O	550.00	550.00	370.76	(-)179.24
(2)		Entertainment and H Entertainment and H				
		O	330.00	330.00	179.21	(-)150.79
(3)		Discretionary Grant Chief Minister Discr O	•			
		S	1,000.00	4,000.00	2,885.04	(-)1,114.96
(4)		Lump sum Grant for O	Hon'bl Chief Mi 500.00	inister's Anno 500.00	uncements 65.75	(-)434.25
(5)		Tour Expenses Tour Expenses of M	inisters and Den	uty Ministers		
,	03	O	120.00	120.00	77.55	(-)42.45
(6)		Other Expenditure Miscellaneous Experio	nditure of Minis 357.20	ters and Depu	ity Ministers	
		S	50.00	407.20	236.39	(-)170.81
		Reasons for final sa 2023).	wing under the a	above heads l	nave not been in	ntimated (June
	(v)	Instances where the	entire provision 1	remained un-u	ıtilized:	
	<i>00</i> 800	Other Expenditure	rs			
	04	PMU in CM Office O Reasons for non-uti been intimated (June		20.00 e provision un	0.00 nder the above	(-)20.00 head have not

Grant No. 03 COUNCIL OF MINISTERS concld.

Sl.	Head	Total Grant Actual	Excess (+)
No.		Expenditure	Savings (-)
			(₹ in lakhs)

Capital: Voted-

- (vi) Out of final saving of ₹ 245.69 lakh, no amount could be anticipated for surrender.
- (vii) There was a persistent saving under the Capital Voted Section of the grant for last five years as under-

			(₹ in lakhs)
Year	Budget	Expenditure	Savings
	Provision		
2017-18	2,500.00	2,371.70	128.30
2018-19	6,500.00	5,455.97	1,044.03
2019-20	6,000.00	4,207.90	1,792.10
2020-21	6,000.00	5,448.69	551.31
2021-22	13,920.55	11,118.99	2,801.56

(viii) Instances where the entire provision remained un-utilized:

4059 Capital Outlay on Public Works

60 Other Buildings

800 Other Expenditure

03 PMU in CM Office

O 20.00 20.00 0.00 (-)20.00 Reasons for non-utilisation of entire provision under the above head have not

been intimated (June 2023).

Grant No. 04 JUDICIAL ADMINISTRATION

Major Heads

Total Grant/ Actual Excess (+)

Appropriation Expenditure Saving (-)

(₹ in thousands)

Revenue:

2014 Administration of Justice

Voted-

Original 2,67,63,83

3,00,35,56 2,54,01,21 (-)46,34,35

Supplementary 32,71,73

Amount surrendered during the year (March 2023)

The expenditure under Revenue Voted section of the grant does not include ₹ 92,15 thousand spent out of advance from the Contingency Fund but not recouped to the fund till the close of the year (Appendix-I).

Charged-

Original *64,03,01*

67,79,01 54,78,58 (-)13,00,43

Supplementary 3,76,00

Amount surrendered during the year (March 2023)

The expenditure under Revenue Charged section of the grant does not include ₹ 34,45 thousand spent out of advance from the Contingency Fund but not recouped to the fund till the close of the year (Appendix-I).

Capital:

4059 Capital Outlay on Public Works

Voted-

Original 1,03,09,50

1,58,65,50 96,03,62 (-)62,61,88

Supplementary 55,56,00

Amount surrendered during the year (March 2023)

NOTES AND COMMENTS

Revenue:

Voted-

- (i) Out of final saving of ₹ 4,634.35 lakh, no amount could be anticipated for surrender.
- (ii) In view of final saving of ₹ 4,634.35 lakh, supplementary grant of ₹ 3,271.73 lakh obtained in December 2022 proved unnecessary.

Grant No	04	HIDICIAL	ADMINISTR	ATION contd
THAIL NO.	17-	.,,,,,,,,,,,,,,,,,,,,,,,,,,,,,,,,,,,,,,	ADVITATION	/* I I

Sl.	Head	Total Grant Actual	Excess (+)
No.		Expenditure	Savings (-)
			(₹ in lakhs)

(iii) There was a persistent saving under the Revenue Voted Section of the grant for last five years as under-

			(₹ in lakhs)
Year	Budget	Expenditure	Savings
	Provision		
2017-18	16,372.26	14,434.60	1,937.66
2018-19	20,764.85	16,791.61	3,973.24
2019-20	22,028.61	16,164.54	5,864.07
2020-21	24,710.55	18,047.03	6,663.52
2021-22	25,087.39	20,756.53	4,330.86

(iv) Saving occurred under the following heads:

2014 Administration of Justice

00

105 Civil and Session Courts

(1) 01 Centrally Sponsored Scheme

O	311.00			
S	60.50	371.26	263.63	(-)107.63
R	(-)0.24			

Reduction in provision through re-appropriation by ₹ 0.24 lakh on 28 July 2022 was due to saving in transfer of CSS to SNA.

(2) 06 Railway Magistrate's Court

O 103.02 103.02 55.86 (-)47.16

108 Criminal Courts

(3) 03 Regular Establishment

O	2,603.60			
S	655.50	3,260.35	2,355.51	(-)904.84
R	1.25			

Augmentation in provision through re-appropriation by ₹ 1.25 lakh on 16 March 2023 was due to requirement of fund for Remuneration.

114 Legal Advisers and Counsels

(4) 03 Advocate General O 2,064.73 2,064.73 1,694.73 (-)370.00

Grant No.	04	JUDICIAL A	ADMINISTR	ATION contd
Orant 110.	υŦ	JUDICIAL		ALLIOIT COMU

		Grant No. 04 JUI	JICIAL ADNI	IINISTKAT	ION conta	
Sl.	Head		To	otal Grant	Actual	Excess (+)
No.					Expenditure	Savings (-)
					•	(₹ in lakhs)
	117 Fa	mily Courts				()
(5)		mily Court Establishn	nent			
(-)	0	inity Court Establishin	1,248.65			
	S		600.00	1,485.66	1,258.71	(-)226.95
	R	,	(-)362.99	1,465.00	1,236.71	(-)220.93
			` '		∓ 411 40 1-1-1-	16 Assessed
		duction in provision	-			
		22 was due to variou			•	~
		ovision through re-app				
	rec	quirement of fund	for remunerat	tion, trainin	g expenses and	d entitlement
	ex	penses.				
	800 Ot	her Expenditure				
(6)	04 Pu	blic Service Tribunal				
	O		667.52	667.52	446.53	(-)220.99
						,
(7)	05 Sta	ate Legal Service Auth	nority			
	O	\mathcal{E}	607.60	607.60	249.92	(-)357.68
						()= = : = =
(8)	06 Di	strict Legal Service A	uthority			
	0	201100 20801 201 1100 11	1,002.70	1,002.70	739.04	(-)263.66
	<u> </u>		1,002.70	1,002.70	733.01	()203.00
(9)	07 A	lministration General	office Nainital			
(-)	0/ / 10	illinistration General	27.30	27.30	13.96	(-)13.34
	O		27.50	27.30	13.70	(-)13.54
(10)	10 I o	k Adalat				
(10)	0 L0	K Audiai	511.50	511.50	123.85	(-)387.65
	U		311.30	311.30	123.03	(-)367.03

Reasons for final saving under the above heads have not been intimated (June 2023).

(v) Excess occurred under the following head:

2014 Administration of Justice

00

105 Civil and Session Courts

04 Family Court

O 0.00 411.42 256.45 (-)154.97 R 411.42

Augmentation in provision through re-appropriation by $\rat{11.42}$ lakh on 16 August 2022 was due to requirement of fund for various items of establishment expenditure.

Grant No. 04 JUDICIAL ADMINISTRATION contd...

Sl.	Head	Total Grant/	Actual	Excess (+)
No.		Appropriation	Expenditure	Savings (-)
				(₹ in lakhs)

Revenue: Charged-

- (vi) Out of final saving of ₹ 1,300.43 lakh, no amount could be anticipated for surrender.
- (vii) In view of final saving of $\ \ 1,300.43$ lakh, supplementary appropriation of $\ \ \ \ \ 376.00$ lakh obtained in December 2022 proved unnecessary.
- (viii) There was a persistent saving under the Revenue Charged Section of the appropriation for last five years as under-

			(₹ in lakhs)
Year	Budget	Expenditure	Savings
	Provision		
2017-18	3,941.50	3,221.84	719.66
2018-19	5,376.42	3,567.28	1,809.14
2019-20	4,725.64	3,644.96	1,080.68
2020-21	5,098.00	3,956.66	1,141.34
2021-22	5,948.95	4,799.23	1,149.72

(ix) Saving occurred under the following head:

2014 Administration of Justice

00

102 High Courts

03 High Court

O 6,403.01 6,779.01 5,478.58 (-)1,300.43 S 376.00

Reasons for final saving under the above head have not been intimated (June 2023).

Capital:

Voted-

- (x) Out of final saving of ₹ 6,261.88 lakh, no amount could be anticipated for surrender.
- (xi) In view of final saving of ₹ 6,261.88 lakh, supplementary grant of ₹ 5,556.00 lakh obtained in December 2022 proved unnecessary.

Grant No. 04 JUDICIAL ADMINISTRATION concld.

Sl.	Head	Total Grant Actual	Excess (+)
No.		Expenditure	Savings (-)
			(₹ in lakhs)

(xii) There was a persistent saving under the Capital Voted Section of the grant for last five years as under-

			(₹ in lakhs)
Year	Budget	Expenditure	Savings
	Provision		
2017-18	1,850.02	1,474.01	376.01
2018-19	4,510.00	4,045.78	464.22
2019-20	5,540.00	2,641.31	2,898.69
2020-21	5,580.00	2,463.43	3,116.57
2021-22	5,530.00	1,403.12	4,126.88

(xiii) Saving occurred under the following heads:

4059 Capital Outlay on Public Works

- 60 Other Buildings
- 051 Construction
- (1) 01 Centrally Sponsored Scheme O 8,000

O 8,000.00 13,000.00 8,000.00 (-)5,000.00 S 5,000.00

(2) 05 Development of Infrastructure for the Judicia

05 Development of Infrastructure for the Judicial work
O 1,364.50 1,364.50 669.89 (-)694.61

(3) 95 State Share in Centrally Sponsored Scheme

O 900.00 1,456.00 888.89 (-)567.11 S 556.00

Reasons for final saving under the above heads have not been intimated (June 2023).

Grant No. 05 ELECTION

Major Heads Total Grant Actual Excess (+)

Expenditure Saving (-) (₹ in thousands)

Revenue:

2015 Elections

Voted-

Original 93,37,83

94,96,15 82,03,01 (-)12,93,14

Supplementary 1,58,32

Amount surrendered during the year (March 2023)

The expenditure under Revenue Voted section of the grant does not include ₹ 5,07 thousand spent out of advance from the Contingency Fund but not recouped to the fund till the close of the year (**Appendix-I**).

The expenditure under Revenue Voted section of the grant includes ₹ 3,62,16 thousand which are lying unspent in DDO's Bank Accounts as on 31.03.2023.

Capital:

4059 Capital Outlay on Public Works

Voted-

Original 2,90,88

2,90,88 2,49,76 (-)41,12

Supplementary ...

Amount surrendered during the year (March 2023)

NOTES AND COMMENTS

Revenue:

Voted-

- (i) Out of final saving of ₹ 1,293.14 lakh, no amount could be anticipated for surrender.
- (ii) In view of final saving of ₹ 1,293.14 lakh, supplementary grant of ₹ 158.32 lakh obtained in December 2022 proved unnecessary.
- (iii) There was a persistent saving under the Revenue Voted Section of the grant for last five years as under-

			(₹ in lakhs)
Year	Budget	Expenditure	Savings
	Provision		
2017-18	4,434.78	4,113.04	321.74
2018-19	4,688.29	3,592.92	1,095.37
2019-20	15,198.97	11,972.30	3,226.67
2020-21	4,540.63	3,733.67	806.96
2021-22	13,755.21	11,473.95	2,281.26

Grant No. 05 ELECTION contd...

		Grant No. 05 ELECTION contd				
Sl.	Head		Total Grant	Actual	Excess (+)	
No.				Expenditure	Savings (-) (₹ in lakhs)	
	(iv)	Saving occurred under the follow	ing heads:		(\maxis)	
	2015	Elections				
		Preparation and Printing of Elect	oral Rolls			
(1)		Legislative Assembly and Parliar O 1,113.85	nent (50 per cent	Centrally Spons	ored Scheme)	
		1,113.00	990.90	944.11	(-)46.79	
		R (-)122.95		,	()	
		Reduction in provision through r 2023 was due to saving in honora	e-appropriation by	y ₹ 122.95 lakh	on 09 January	
(2)	05	Election Establishment Expenses O 1,757.20		trally Sponsored	Scheme)	
			1,963.15	1,537.94	(-)425.21	
		R 205.95				
		Augmentation in provision thro January 2023 was due to require fixtures, equipment, computer maintenance, operation, maintena	ment of fund for whardware software	vages, remunerate and peripher	tion, furniture, rals purchase/	
(3)	95	State Share in Centrally Sponsors O 750.77				
		750.77	274.85	70.86	(-)203.99	
		R (-)475.92		70.00	()203.55	
		Reduction in provision through r 2023 was due to saving in honora	e-appropriation by	y ₹ 475.92 lakh	on 09 January	
	106	Charges for Conduct of Elections	to State/Union T	amitam, I agislat	umo.	
(4)		•		erritory Legislati	ure	
(+)	03	By-election State Legislative Ass O 200.01	200.01	139.07	(-)60.94	
		200.01	200.01	139.07	(-)00.94	
	109	Charges for Conduct of Election	to Panchyats/Loca	al Rodies		
(5)		State Election Commission distri	-	ii Bodies		
()	05	O 543.10				
		S 158.32		493.36	(-)205.06	
		R (-)3.00		., 2	()=00.00	
		Reduction in provision through a 2023 was due to saving in honora	re-appropriation b	y ₹ 3.00 lakh o	n 24 February	
		Reasons for final saving under	the above heads h	nave not been in	timated (June	

2023).

Grant No. 05 ELECTION concld.

Sl. Head Total Grant Actual Excess (+)
No. Expenditure Savings (-)
(₹ in lakhs)

(v) Instances where the entire provision remained un-utilized:

2015 Elections

00

- 103 Preparation and Printing of Electoral Rolls
- 01 Centrally Sponsored Scheme

O 715.00 27.50 0.00 (-)27.50

R (-)687.50

Reduction in provision through re-appropriation by ₹ 687.50 lakh on 09 January 2023 was due to saving in honorarium, printing, stationery and other departmental expenditure. Reasons for non-utilisation of entire provision under the head have not been intimated (June 2023).

(vi) Excess occurred under the following head:

2015 Elections

00

- 106 Charges for conduct of elections to State/Union Territory Legislature
- 03 General Election-State Legislative Assembly

O 3,977.02

5,057.44 4,764.67 (-)292.77

R 1,080.42

Augmentation in provision through re-appropriation by ₹ 1,080.42 lakh on 09 January 2023 was due to requirement of fund for various items of establishment expenditure.

Capital:

Voted-

- (vii) Out of final saving of ₹ 41.12 lakh, no amount could be anticipated for surrender.
- (viii) Saving occurred under the following head:

4059 Capital Outlay on Public Works

- 60 Other Buildings
- 051 Construction
- 95 State Share in Centrally Sponsored Scheme

O 290.87 290.87 249.76 (-)41.11 Reasons for final saving under the above head have not been intimated (June 2023).

Grant No. 06 REVENUE AND GENERAL ADMINISTRATION

Major Heads

Total Grant/ Actual Excess (+)

Appropriation Expenditure Saving (-)

(₹ in thousands)

Revenue:

2029 Land Revenue

2052 Secretariat - General Services

2053 District Administration

2062 Vigilance

2070 Other Administrative Services

2245 Relief on account of Natural Calamities

2506 Land Reforms

Voted-

Original 20,80,92,13

21,92,99,47 17,37,57,34 (-)4,55,42,13

Supplementary 1,12,07,34

Amount surrendered during the year (March 2023)

The expenditure under Revenue Voted section of the grant does not include ₹ 45,00,00 thousand spent out of advance from the Contingency Fund but not recouped to the fund till the close of the year (Appendix-I).

The expenditure under Revenue Voted section of the grant includes ₹ 71,70 thousand which are lying unspent in DDO's Bank Accounts as on 31.03.2023.

Charged-

Original *2,62,78*

2,62,78 2,44,49 (-)18,29

Supplementary ...

Amount surrendered during the year (March 2023)

Capital:

4059 Capital Outlay on Public Works

4250 Capital Outlay on Other Social Services

Voted-

Original 2,58,90,01

2,74,35,01 2,34,19,94 (-)40,15,07

Supplementary 15,45,00

Amount surrendered during the year (March 2023)

NOTES AND COMMENTS

Revenue:

Voted-

- (i) Out of final saving of ₹ 45,542.13 lakh, no amount could be anticipated for surrender.
- (ii) In view of final saving of ₹ 45,542.13 lakh, supplementary grant of ₹ 11,207.34 lakh obtained in December 2022 proved unnecessary.

Grant No.	06	REVENUE	ΔND	CENERAL	LADMINISTRATION contd	
CTEMBLE NO.	w		AIII	TTOINGAL	L ADBULINIS I NA LION COILO	

Sl.	Head	Total Grant Actual	Excess (+)
No.		Expenditure	Savings (-)
			(₹ in lakhs)

(iii) There was a persistent saving under the Revenue Voted Section of the grant for last five years as under-

			(₹ in lakhs)
Year	Budget	Expenditure	Savings
	Provision		
2017-18	1,75,266.79	92,937.44	82,329.35
2018-19	1,23,440.67	86,186.63	37,254.04
2019-20	1,12,142.36	83,037.99	29,104.37
2020-21	1,84,021.41	1,63,451.65	20,569.76
2021-22	2,56,137.71	1,49,918.59	1,06,219.12

(iv) Saving occurred under the following heads:

2029 Land Revenue

 Ω

001 Direction and Administration

(1) 03 Land Acquisition-General Revenue Expenses O 427.71 427.71 357.20 (-)70.51

(2) 05 Strengthening of Revenue Police O 999.50 999.50 4.36 (-)995.14

(3) 06 Land acquisition rehabilitation and resettlement authority
O 34.10 34.10 12.56 (-)21.54

103 Land Records

(4) 03 District Establishment

O 15,285.01 15,265.01 13,702.03 (-)1,562.98 R (-)20.00

Reduction in provision through re-appropriation by ₹ 20.00 lakh on 24 February 2023 was due to saving in honorarium.

(5) 07 Revenue police and Land Record Training center

O 217.05 243.05 101.44 (-)141.61 R 26.00

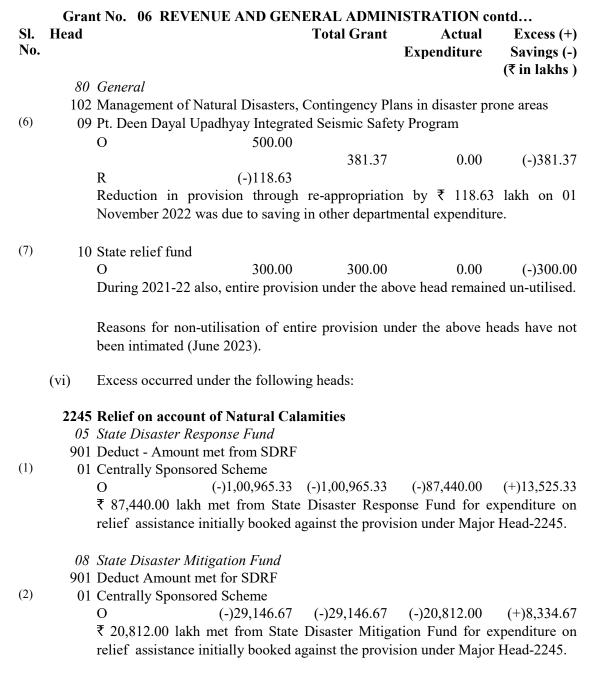
Augmentation in provision through re-appropriation by ₹ 26.00 lakh on 25 January 2023 was due to requirement of fund for pay, dearness allowance and other allowances.

Sl. No.	Grant No. 06 REVEN Head		RAL ADMIN Total Grant	ISTRATION co Actual Expenditure	Excess (+) Savings (-) (₹ in lakhs)
	2052 Secretariat - Gene	ral Services			
	00				
(6)	099 Board of Revenue	T (11: 1			
(6)	02 Revenue Commissi O	oner Establishme 658.10	nt 658.10	552 44	()105 66
	U	038.10	038.10	552.44	(-)105.66
	2053 District Administr	ration			
	093 District Establishm	ents			
(7)	03 Establishment of Co	ollectorate			
	O	18,778.00			
			18,798.00	15,716.57	(-)3,081.43
	R	20.00		1 = 200	0 1 11 24
	Augmentation in prebruary 2023 we expenditure.				
(8)	04 Untied Fund on the	diamonal of Dist	miat Magiatuata		
(0)	04 Untied Fund on the O	3,900.00	3,900.00	2,765.42	(-)1,134.58
	O	3,700.00	3,700.00	2,703.12	()1,13 1.30
	101 Commissioners				
(9)	03 Main Office				
	O	571.00	571.00	502.52	(-)68.48
	2062 Vigilance 00 105 Other Vigilance Ag	gencies			
(10)	02 Vigilance Establish				
	0	1,337.20			
	S	80.00	1,417.20	1,273.01	(-)144.19
(11)	04 Right to Service Co O	ommission 326.52			
	S	13.00	339.52	284.89	(-)54.63
	2070 Other Administra	tive Services			
	003 Training				
(12)	03 State Academy of A	Administration Na 1,241.00	ninital		
	~		1,281.00	966.75	(-)314.25
	S	40.00			

	Grant No. 06 REV	ENUE AND GENE	RAL ADMIN	ISTRATION co	ontd
Sl.	Head		Total Grant	Actual	Excess (+)
No.				Expenditure	Savings (-)
				•	(₹ in lakhs)
	106 Civil Defense				,
(13)	03 Establishment (2	25 per cent Centrally	Sponsored)		
	O	94.30	1 /		
			96.60	81.87	(-)14.73
	S	2.30			, ,
	800 Other Expenditu				
(14)	13 Establishment of	f Information Comm	nission		
	O	426.01			
			500.01	442.04	(-)57.97
	S	74.00			
	2245 Relief on accou		mities		
	05 State Disaster R	-			
	101 Transfer to Rese		sit Accounts S	SDRF	
(15)	01 Centrally Spons				
	O	92,245.33	92,245.33	78,720.00	(-)13,525.33
(16)	02 Digastar Baliafi	Francis Even an ditrana			
(10)	02 Disaster Relief I	•			
	O	1,00,965.33	97 440 00	97 440 00	0.00
	ח	()12 525 22	87,440.00	87,440.00	0.00
	R	(-)13,525.33		T 10 707 00 1	
	_	ovision through re-a			kh on 29 April
	2022 was due to	saving in other depart	artmental expe	enditure.	
	00 0 0	free er E 1			
	08 State Disaster M	_			
(17)	797 Transfer to reser				
(17)	01 Centrally Spons		260666	0.040.00	()1510665
	O	26,966.67	26,966.67	9,840.00	(-)17,126.67
(18)	03 Evnanditura fra	n State Disaster Mit	igation Fund		
(10)		29,146.67	iganon rund		
	O	49,140.07	42,672.00	20,812.00	(-)21,860.00
	R	13,525.33	42,072.00	20,012.00	(-)21,000.00
		13,323.33 n provision through	ra annuanist	on by 7 12 505	22 Jolch on 20
	<u> </u>			•	
	April 2022 Was	due to requirement of	or runa for othe	er departmental 6	expenditure.

	Grant No. 06 REVENUE AND GENE	RAL ADMIN	ISTRATION co	ontd
Sl. No.		Total Grant	Actual	Excess (+)
110.			Expenditure	Savings (-) (₹ in lakhs)
	80 General			,
(10)	102 Management of Natural Disasters, Co	ontingency Pla	ans in Disaster P	rone Areas
(19)	01 Centrally Sponsored Scheme O 300.00			
	S 300.00	718.63	418.63	(-)300.00
	R 118.63			
	Augmentation in provision through		•	
	November 2022 was due to requested expenditure.	urement of	fund for other	departmentai
(20)	02 Disaster Management Authority			
	O 1,019.52		• • • • • •	() (200
	S 10.00	1,029.52	389.67	(-)639.85
	3 10.00			
(21)	04 Rehabilitation of the households affe	cted by natura	al disasters	
, ,	O 2,500.00	2,500.00	870.51	(-)1,629.49
(22)	05 Operation of District Emergency Cer	nter		
, ,	O 489.01	489.01	284.21	(-)204.80
(23)	07 District Disaster Management Autho	rity		
,	O 543.03	543.03	251.34	(-)291.69
(24)	13 Uttarakhand Landslide Mitigation an	d Managemer	nt Center	
()	O 0.00	a managemen	it contei	
		168.04	2.87	(-)165.17
	S 168.04			
(25)	97 External Aided Schemes (SDMA)			
	O 1,500.00	1,500.00	1,300.00	(-)200.00
	800 Other Expenditure			
(26)	<u>-</u>			
	O 1,750.03	1,750.03	470.67	(-)1,279.36

	Grai	nt No. 06 REVEN	UE AND GENE	RAL ADMIN	ISTRATION c	ontd
Sl.	Head			Total Grant	Actual	Excess (+)
No.					Expenditure	Savings (-)
						(₹ in lakhs)
	2506	Land Reforms				
	00					
		Consolidation of Ho	•			
(27)	03	Kheton Kee Chakab				
		O	1,563.86	1 505 06	1.000.06	()220.60
		D	()26.00	1,537.86	1,298.26	(-)239.60
		R	(-)26.00	1	3 3 6 0 0 1 1 1	25 1
		Reduction in provis 2023 was due to say	_	appropriation t	by < 26.00 lakh	on 25 January
		Reasons for final s 2023).	aving under the	above heads l	have not been in	ntimated (June
	()	,				
	(v)	Instances where the	entire provision	remained un-u	ıtılızed:	
		Land Revenue				
	00	Diagram and A 4				
(1)		Direction and Admit Linking with C.C.T		Dolina		
(1)	07	O	200.00	200.00	0.00	(-)200.00
		O	200.00	200.00	0.00	(-)200.00
		Land Records				
(2)	06	Expenditure for cor	•			ing on vacant
		posts of Revenue St	ub Inspector (Pat	wari/Lekhpal)		
		O	300.00	300.00	0.00	(-)300.00
	2053	District Administr	ation			
	00					
		District Establishme	ents			
(3)	05	Regarding the arran	gements during	the Vidhan Sal	ha session in the	e Gairsen
		(Bhardisain)district	Chamoli			
		O	150.00	150.00	0.00	(-)150.00
		During 2021-22 also	o, entire provisio	on under the ab	ove head remain	ed un-utilised.
		Other Administrat	tive Services			
	00	g :10 ::	CE :			
(4)		Special Commission a State Commission a				
(4)	03	O State Commission a	7.16	7.16	0.00	()7.16
					0.00	(-)7.16
		Relief on account of		mities		
		State Disaster Resp		• • •	NDDE.	
(5)		Transfer to Reserve Externally Aided So	_	osit Accounts S	SDRF	
	- •	0	0.00			
				100.00	0.00	(-)100.00
		S	100.00			



Revenue: Charged-

(vii) Out of final saving of ₹ 18.29 lakh, no amount could be anticipated for surrender.

Grant No. 06 REVENUE AND GENERAL ADMINISTRATION contd...

Sl.	Head	Total Grant Actual	Excess (+)
No.		Expenditure	Savings (-)
			(₹ in lakhs)

Capital:

Voted-

- (viii) Out of final saving of ₹ 4,015.07 lakh, no amount could be anticipated for surrender.
- (ix) In view of final saving of ₹ 4,015.07 lakh, supplementary grant of ₹ 1,545.00 lakh obtained in December 2022 proved unnecessary.
- (x) There was a persistent saving under the Capital Voted Section of the grant for last five years as under-

			(₹ in lakhs)
Year	Budget	Expenditure	Savings
	Provision		
2017-18	72,890.06	58,275.23	14,614.83
2018-19	44,275.03	17,023.97	27,251.06
2019-20	41,025.01	19,790.25	21,234.76
2020-21	35,396.73	17,776.12	17,620.61
2021-22	40,014.01	37,009.86	3,004.15

(xi) Saving occurred under the following heads:

4059 Capital Outlay on Public Works

60 Other Buildings

051 Construction

(1) 16 Construction work in ATI

O 200.00 200.00 114.74 (-)85.26

(2) 97 External Aided Schemes

O 21,000.00 22,000.00 18,700.00 (-)3,300.00 S 1,000.00

4250 Capital Outlay on Other Social Services

nn

101 Natural Calamities

O Treatment of Varunavat Parvat Under Tambakhani Nala Shut
O 300.00 300.00 66.19 (-)233.81

Reasons for final saving under the above heads have not been intimated (June 2023).

Grant No. 06 REVENUE AND GENERAL ADMINISTRATION concld. Sl. Head **Total Grant** Excess (+) Actual No. **Expenditure** Savings (-) (₹ in lakhs) (xii) Instances where the entire provision remained un-utilized: 4059 Capital Outlay on Public Works 60 Other Buildings 051 Construction (1) 07 Construction of Collectorate Buildings 100.00 0.00 (-)100.00O 100.00 4250 Capital Outlay on Other Social Services 101 Natural Calamities (2) 04 Construction of District Disaster Management Centers 40.00 40.00 0.00 (-)40.00During 2020-21 and 2021-22 also, entire provision under the above head remained un-utilised.

been intimated (June 2023).

Reasons for non-utilisation of entire provision under the above heads have not

Major Heads

Total Grant/ Actual Excess (+)

Appropriation Expenditure Saving (-)

(₹ in thousands)

Revenue:

2030 Stamps and Registration

2040 Taxes on Sales, Trade etc.

2043 Collection Charges under State Goods and Services Tax

2045 Other Taxes and Duties on Commodities and Services

2047 Other Fiscal Services

2048 Appropriation for reduction or avoidance of Debt

2049 Interest Payments

2052 Secretariat - General Services

2054 Treasury and Accounts Administration

2071 Pensions and Other Retirement Benefits

2075 Miscellaneous General Services

2235 Social Security and Welfare

2245 Relief on account of Natural Calamities

2515 Other Rural Development Programmes

3435 Ecology and Environment

3451 Secretariat - Economic Services

3454 Census surveys and Statistics

3604 Compensation and Assignments to Local Bodies and Panchayati Raj

Institutions

Voted-

Original 1,08,74,34,63

1,12,10,76,76 1,03,78,73,67 (-)8,32,03,09

Supplementary 3,36,42,13

Amount surrendered during the year (March 2023)

The expenditure under Revenue Voted section of the grant does not include ₹ 27,31,44 thousand spent out of advance from the Contingency Fund but not recouped to the fund till the close of the year (Appendix-I).

The expenditure under Revenue Voted section of the grant includes ₹ 11,77,92 thousand spent out of advance from the Contingency fund in previous years which have been recouped during the financial year 2022-23.

Charged-

Original *62,71,34,57*

64,71,34,57 52,17,68,14 (-)12,53,66,43

Supplementary *2,00,00,00*

Amount surrendered during the year (March 2023)

Sl. Head **Total Grant/** Actual Excess (+) No. Savings (-) Appropriation Expenditure (₹ in thousands)

Capital:

4047 **Capital Outlay on Other Fiscal Services**

Capital Outlay on Public Works 4059

4216 **Capital Outlay on Housing**

6003 **Internal Debt of the State Government**

6004 Loans and Advances from the Central Government

7610 Loans to Government Servants etc.

7615 **Miscellaneous Loans**

Voted-

Original 15,36,13,01

> 11,68,41,43 (-)3,67,71,59 15,36,13,02

Supplementary

Amount surrendered during the year (March 2023)

The expenditure under Capital Voted section of the grant does not include ₹ 31,00,99 thousand spent out of advance from the Contingency Fund but not recouped to the fund till the close of the year (Appendix-I).

The expenditure under Capital Voted section of the grant includes ₹ 16,64,00 thousand spent out of advance from the Contingency fund in previous years which have been recouped during the financial year 2022-23.

Charged-

Original 55,68,24,03

75,78,24,03 84,74,77,00 (+)8,96,52,97

Supplementary 20,10,00,00

Amount surrendered during the year (March 2023)

NOTES AND COMMENTS

Revenue:

Voted-

- Out of final saving of ₹ 83,203.09 lakh, no amount could be anticipated for (i) surrender.
- In view of final saving of ₹83,203.09 lakh, supplementary grant of ₹33,642.13 (ii)lakh obtained in December 2022 proved unnecessary.

Sl. Head	Total Grant	Actual	Excess (+)
No.		Expenditure	Savings (-)
			(₹ in lakhs)

(iii) There was a persistent saving under the Revenue Voted Section of the grant for last five years as under-

		(₹ in lakhs)
Year	Budget	Expenditure	Savings
	Provision		
2017-18	7,62,963.29	7,40,348.58	22,614.71
2018-19	8,43,999.02	7,74,229.83	69,769.19
2019-20	9,55,441.34	8,14,942.08	1,40,499.26
2020-21	9,79,184.66	9,09,188.07	69,996.59
2021-22	10,80,082.81	9,35,487.12	1,44,595.69

(iv) Saving occurred under the following heads:

2030 Stamps and Registration

- 01 Stamps-Judicial
- 102 Expenses on sale of Stamps
- (1) 03 Judicial Stamps

O 80.00 80.00 52.03 (-)27.97

2043 Collection Charges under State Goods and Services Tax

00

001 Direction and Administration

(2) 03 Establishment

O 2,758.51 2,287.51 1,909.40 (-)378.11 R (-)471.00

Reduction in provision through re-appropriation by ₹ 100.00 lakh on 10 October 2022, ₹ 85.00 lakh on 28 December 2022, ₹ 75.00 lakh on 22 February 2023, ₹ 200.00 lakh on 09 March 2023 and ₹ 11.00 lakh on 14 March 2023 was due to saving in utility bill payment, payment for professional and specialized services and other departmental expenditure.

(3) 06 Insurance Scheme for Registered Dealers

O 90.00 80.00 80.00 0.00 R (-)10.00

Reduction in provision through re-appropriation by ₹ 10.00 lakh on 22 February 2023 was due to saving in insurance policy/premium.

Sl. No.	Head		SERVICES ,	Total Grant	Actual Expenditure	Excess (+) Savings (-) (₹ in lakhs)
		Other Taxes and Dutie	es on Commo	odities and Se	ervices	,
(4)		Collection Charges-Elect Power Protection Direct O	•	253.62	202.41	(-)51.21
	00	Other Fiscal Services				
(5)		Promotion of small Sav State Small Saving Orga O	•	377.30	331.45	(-)45.85
(6)		Other Expenditure Indian Partnership Act,	Societies Chi	its Fund Act ir	nnlementation-F	Stahlishment
(0)	03	O	140.98	140.98	110.48	(-)30.50
	2052	Secretariat - General S	Services			
(7)		Secretariat Resident Commissioner O	, New Delhi- 196.32	Establishment		
		S	6.00	202.32	153.71	(-)48.61
(8)	11	Establishment of Secret	ariat Training 42.04	g and manager	ment Institute	
		R	(-)13.00	29.04	8.17	(-)20.87
		Reduction in provision 2023 was due to saving	through re-ap		y ₹ 13.00 lakh c	on 10 February
(9)	12	Establishment of legisla O	ative cell 103.90	103.90	60.97	(-)42.93
(10)	19	Gopan Vibhag (E-Cabir O	net) 15.00	15.00	6.57	(-)8.43
(11)		Attached Offices Estate Department O	8,983.12	8,983.12	7,288.98	(-)1,694.14
(12)	04	Directorate of Budget F	iscal Plannin 183.50	g and Resourc 183.50	e 129.10	(-)54.40

Sl. No.	Head			Total Grant	Actual Expenditure	Excess (+) Savings (-) (₹ in lakhs)
(13)	05	Provision of Lump sum Districts	n payment for	surplus staff in	n different depar	,
		0	45.78	45.78	39.09	(-)6.69
(14)	07	Inspection Offices O	49.33	49.33	42.35	(-)6.98
(15)	09	Establishment of Institu O	ational Financ 34.03	ce Cell 34.03	26.52	(-)7.51
(16)	10	Directorate Finance Co O	ommission 110.43	110.43	85.34	(-)25.09
(17)	15	Establishment of Pay C	Commission C 65.50	ell 65.50	53.77	(-)11.73
(18)	16	D.B.T. Cell O	27.00	27.00	5.63	(-)21.37
(19)		Other Offices Payment to governmen insurance scheme	t employees a	gainst employe	ee provident fun	d deposit
		O	100.00	100.00	42.78	(-)57.22
	00	Treasury and Accoun				
(20)		Directorate of Account Implementation of E-pr			ents	
		O	184.60	184.60	142.69	(-)41.91
(21)	03	Establishment of Treas	ury and Finar 698.60	ncial Services		
		R	24.00	722.60	556.38	(-)166.22
		Augmentation in prov December 2022 was d professional and specia	rision through ue to require	ment of fund f	or remuneration	, payment for
(22)	05	Establishment of Depart	rtmental Acco	ounts 223.70	183.34	(-)40.36
(23)	07	Financial Data Center O	2,180.00	2,180.00	183.85	(-)1,996.15

		SER	VICES conta		
Sl.	Head		Total Grant	Actual	Excess (+)
No.	110114		Total Grant		` '
110.				Expenditure	Savings (-)
					(₹ in lakhs)
	097	Treasury Establishment			
(24)		-			
(24)	03	Establishment of Treasury			
		O 7,24	10.70		
			7,214.70	6,052.15	(-)1,162.55
		D ()′		0,002.10	()1,102.55
			26.00		
		Reduction in provision th	irough re-appropriatio	on by ₹ 26.00	lakh on 29
		December 2022 was due to s	saving in furniture, fixt	ures and equipm	ent.
(25)	0.4	D	I 144 1-1 1 NI' NI	D. 11. :	
(25)	04	Pay and Accounts Office in		ew Deini	
		O 14	41.88		
			143.88	123.20	(-)20.68
		R	2.00	120.20	()=0.00
		Augmentation in provision	ı through re-approprıa	ation by $\stackrel{?}{\checkmark}$ 2.00	lakh on 29
		December 2022 was due to a	requirement of fund for	r dearness allowa	ince.
			1		
	008	Local Fund Audit			
(2.0)				~	
(26)	05	Account Organization of Zil	la Panchayat and Kshe	tr Samıtıyon	
		O 33	30.20 330.20	280.61	(-)49.59
					、
(27)	0.0	A 1'4 D' 4 4-			
(27)	06	Audit Directorate			
		O 1,20	54.00 1,264.00	1,094.32	(-)169.68
	2071	Pensions and Other Retire	ment Renefits		
			ment Denents		
		Civil			
	101	Superannuation and Retirem	nent Allowances		
(28)	04	Predecessor UP State Electr	icity Board		
			00.00		
		51,00		24.555.01	()1.002.00
			25,850.00	24,757.91	(-)1,092.09
		R $(-)5,1$	50.00		
		Reduction in provision through	igh re-appropriation by	v ₹ 5.150.00 lakl	on 15 March
		2023 was due to saving in pe	ension/grailiteation/oth	ier retirement bei	nems.
	109	Pensions to Employees of St	tate Aided Educational	Institutions	
(29)		Facilities to Government Ai			schools
(-)	03		_	inglier secondary	50110015
		O 75,00	00.00		
			50,975.00	49,993.49	(-)981.51
		R (-)24,02	25.00		
				by ₹ 22.500.00	O lokh on 15
		Reduction in provision thr		•	
		March 2023 and ₹ 1,525.0	00 lakh on 24 March	2023 was due	to saving in
		pension/gratification/other r	etirement benefits		-
		pension granification office i	omonioni ochonio.		

Sl. No.	Head		Total Grant	Actual Expenditure	Excess (+) Savings (-) (₹ in lakhs)
(30)	05	Pensions to State university teacher O 19,515.00	s/non teaching s	taff	,
		R (-)2,600.00	16,915.00	16,291.23	(-)623.77
		Reduction in provision through re-a 2023 and ₹ 600.00 lakh on pension/gratification/other retireme	27 March 202		
		Other Pensions			
(31)	06	Payment to CRA for new pension so 300.00	300.00	144.21	(-)155.79
(32)		Other Expenditure Assistance for special medical treats (Uttarakhand)	ment for retired	state employee	s and officials
		O 1,450.00	1,061.16	270.08	(-)791.08
		R (-)388.84	1,001.10	270.08	(-)/91.00
		Reduction in provision through re- 2023 and ₹ 213.84 lakh on 29 h reimbursement.	• •		
(33)	08	Assistance for medical treatment to O 50.00	All India Servic	e Pensioners	
		D ()45.00	5.00	25.34	(+)20.34
		R (-)45.00 Reduction in provision through re- 2023 was due to saving in medical r		y ₹ 45.00 lakh	on 15 March
	2075 00	Miscellaneous General Services			
(2.4)		Deduct-Recoveries of over payment			
(34)	03	Refund of unutilized money deposit O (-)0.01	ted in PLA for m (-)0.01	(-)122.55	years (-)122.54
	60	Social Security and Welfare Other Social Security and Welfare I Swatantrata Sainik Samman Pension	_		
(35)		Pension to freedom fighters and the O 2,400.00		1,972.83	(-)427.17

Sl. No.	Head			Total Grant	Actual Expenditure	Excess (+) Savings (-) (₹ in lakhs)
	3435	Ecology and Environ	ıment			,
	03	Environment Researc	h and Ecologi	cal Regeneratio	on	
		Environmental Planni	~	ination		
(36)	02	Environment Director				
		O	1,245.51	1,245.51	40.56	(-)1,204.95
		Secretariat -Econom	ic Services			
	00	Other Offices				
(37)		Planning Establishme	nt			
(-,)	03	O C	683.62	683.62	396.88	(-)286.74
(38)	04	Evaluation of Plan Evaluation of Planne System / DPR Format	d Developme	-		· ·
		O	1,000.00	1,000.00	360.77	(-)639.23
(39)	12	Development and Ma				
		0	15.00	15.00	3.95	(-)11.05
(40)	<i>02</i> 112	Census surveys and Surveys and Statistics Economic Advice and Establishment of twen	l Statistics	ram Implements	ntion	
,	01	O	135.64	135.64	101.04	(-)34.60
(41)		Other Expenditure Establishment of GIS	cell and Geo l	Portal		ν,
		O	89.05	89.05	79.22	(-)9.83
		Compensation and A Institutions	Assignments t	o Local Bodies	and Panchaya	ti Raj
	<i>00</i>	Other Miscellaneous	Compensation	and Assignmen	nte	
(42)		Centrally Sponsored	•	anu Assigninei	1113	
(· -)	O1	• 1	1,08,421.34	1,08,421.34	49,061.11	(-)59,360.23

			SERVICES	s conta		
Sl. No.	Head			Total Grant	Actual Expenditure	Excess (+) Savings (-)
					•	(₹ in lakhs)
(43)	02	State Finance Comm	nission			()
()	02	O	1,72,787.98			
		S	10,584.13	1,62,372.11	1,55,004.69	(-)7,367.42
				1,02,372.11	1,55,004.09	(-)/,30/.42
		R	(-)21,000.00	• ,•	1 = 21 000 0	0 1 11 22
		Reduction in provi	•		•	0 lakh on 22
		March 2023 was du	e to saving in g	rants in aid othe	er than salary.	
		Reasons for final sa 2023).	aving under the	e above heads l	nave not been in	ntimated (June
	(v)	Instances where the	entire provision	n remained un-u	itilized:	
	2030	Stamps and Regist	ration			
		Stamps-Judicial				
		Cost of Stamps				
(1)		Judicial Stamps				
(1)	03	O Statilps	20.00			
		U	20.00	0.00	0.00	0.00
		D	()20.00	0.00	0.00	0.00
		R	(-)20.00			
		Reduction in provis	_		•	
		2023 was due to say	ring in other de	partmental expe	enditure. During	2021-22 also,
		entire provision und	er the above he	ad remained un	-utilised.	
		_				
	02	Stamps-Non-Judicia	.1			
		Cost of Stamps	· ·			
(2)		_				
(2)	03	Non-judicial Stamps				
		O	20.00			
				0.00	0.00	0.00
		R	(-)20.00			
		Reduction in provis	sion through re	-appropriation	by ₹ 20.00 lakh	on 21 March
		2023 was due to sav	ing in other dep	partmental expe	nditure.	
	03	Registration				
		Direction and Admi	nistration			
(3)		Compensation of St		on in Local Rod	ies Area	
(3)	03	_ *		ni ili Locai Bou	ics Aica	
		0	10.00	0.00	0.00	0.00
		D	()10.00	0.00	0.00	0.00
		R	(-)10.00			
		Reduction in provis	•		•	
		2023 was due to sa	ving in other of	departmental ex	xpenditure. Duri	ng 2018-19 to
		2021-22 also, entire	provision unde	r the above hea	d remained un-u	tilised.

Total Grant Sl. Head Actual Excess (+) No. **Expenditure** Savings (-) (₹ in lakhs) 2052 Secretariat - General Services 00 090 Secretariat (4) 13 Honorarium for personal staff of Assembly Secretaries 0.00 (-)5.005.00 5.00 During 2013-14 to 2021-22 also, entire provision under the above head remained un-utilised. 091 Attached Offices (5) 18 Innovation and Reforms in Government Departments 5,000.00 O 1,000.00 0.00 (-)1,000.00R (-)4,000.00Reduction in provision through re-appropriation by ₹ 4,000.00 lakh on 15 March 2023 was due to saving in other departmental expenditure. 2054 Treasury and Accounts Administration 00 003 Training 97 Project Funded by USDAID (6) 4,000.00 0.00 0.00 0.00 R (-)4,000.00Reduction in provision through re-appropriation by ₹4,000.00 lakh on 15 March 2023 was due to saving in grants in aid other than salary. 2071 Pensions and Other Retirement Benefits 01 Civil 105 Family Pensions **(7)** 06 All India Service Pensioners 100.00 100.00 0.00 (-)100.00During 2019-20 to 2021-22 also, entire provision under the above head remained un-utilised. 800 Other Expenditure (8) 09 Domestic servant allowance to retired executives State Judicial/Higher Judicial Service O 5.00 0.00 4.00 (-)4.00(-)1.00Reduction in provision through re-appropriation by ₹ 1.00 lakh on 15 March 2023 was due to saving in pension/gratification/other retirement benefits. During 2020-21 and 2021-22 also, entire provision under the above head remained un-utilised.

Sl. No.	Head		T	otal Grant	Actual Expenditure	Excess (+) Savings (-)
(9)	10	Retirement benefits of	different depart	tments state e	mployees and of	(₹ in lakhs) ficials (One
		time)	20,000,00			
		O	20,000.00	0.00	0.00	0.00
		R (-)20,000.00	0.00	0.00	0.00
		Reduction in provision		nnronriation	by ₹ 17.525.00	lakh on 15
		March 2023 and ₹ 2				
		pension/gratification/o				to swing in
		Secretariat -Economi	c Services			
	00	Other Offices				
(10)		Establishment of Bord	er Area Develo	ament Author	itsz	
(10)	03	O Dord	40.00	40.00	0.00	(-)40.00
		O	40.00	40.00	0.00	(-)40.00
(11)	11	Youth Commission Ut	tarakhand			
		O	5.06	5.06	0.00	(-)5.06
		During 2020-21 and remained un-utilised.	2021-22 also,	entire provi	sion under the	above head
	02	Census surveys and S Surveys and Statistics Economic Advice and				
(12)		State Integrated Statist				
,	0.5	O	20.00	20.00	0.00	(-)20.00
			_0.00	_0.00		()=0.00
		Reasons for non-utilis been intimated (June 2		provision und	der the above he	eads have not
	(vi)	Excess occurred under	the following h	neads:		
	2030	Stamps and Registra	tion			
		Registration				
		Direction and Adminis	stration			
(1)		Headquarter				
		0	1,789.05			
				1,866.55	1,831.55	(-)35.00
		R	77.50			
		Augmentation in probable March 2023 and ₹ 58.	_			

for computer hardware, software and peripherals purchase/maintenance.

Sl. Head Total Grant Actual Excess (+)
No. Expenditure Savings (-)
(₹ in lakhs)

2043 Collection Charges under State Goods and Services Tax

00

800 Other Expenditure

(2) 02 State share in GSTN

O 500.00

700.00 696.91 (-)3.09

R 200.00

Augmentation in provision through re-appropriation by ₹ 200.00 lakh on 09 March 2023 was due to requirement of fund for payment for professional and specialized services.

2071 Pensions and Other Retirement Benefits

01 Civil

- 101 Superannuation and Retirement Allowances
- (3) 03 Superannuation and Retirement Allowances

O 1,58,400.00

1,90,200.00 1,93,570.38 (+)3,370.38

R 31.800.00

Augmentation in provision through re-appropriation by ₹ 10,000.00 lakh on 15 March 2023, ₹ 21,000.00 lakh on 22 March 2023 and ₹ 1,000.00 lakh on 24 March 2023 was due to requirement of fund for pension/gratification/other retirement benefits. Reduction in provision through re-appropriation by ₹ 200.00 lakh on 27 March 2023 was due to saving in pension/gratification/other retirement benefits.

(4) 07 Retired personnel of Roadways Transport Corporation

O 50.00

90.00 77.82 (-)12.18

R 40.00

Augmentation in provision through re-appropriation by ₹ 40.00 lakh on 15 March 2023 was due to requirement of fund for pension/gratification/other retirement benefits.

Sl.	Head	Total Grant Actual	Excess (+)
No.		Expenditure	Savings (-)
			(₹ in lakhs)

102 Commuted value of Pensions

(5) 03 Commuted Value of Pension

O 32,000.00

S 10,000.00 56,100.00 55,856.57 (-)243.43

R 14,100.00

Augmentation in provision through re-appropriation by ₹ 15,000.00 lakh on 15 March 2023, ₹ 400.00 lakh on 27 March 2023 and ₹ 700.00 lakh on 31 March 2023 was due to requirement of fund for pension/gratification/other retirement benefits. Reduction in provision through re-appropriation by ₹ 2,000.00 lakh on 15 March 2023 was due to saving in pension/gratification/other retirement benefits.

(6) 04 Predecessor UP State Electricity Board

O 2,000.00

2,375.00 2,235.27 (-)139.73

R 375.00

Augmentation in provision through re-appropriation by ₹ 200.00 lakh on 15 March 2023 and ₹ 175.00 lakh on 27 March 2023 was due to requirement of fund for pension/gratification/other retirement benefits.

104 Gratuities

(7) 03 Gratuities

O 45,000.00 S 13,000.00 71,800.00 71,524.04 (-)275.96 R 13,800.00

Augmentation in provision through re-appropriation by ₹ 17,500.00 lakh on 15 March 2023, ₹ 600.00 lakh on 27 March 2023 and ₹ 700.00 lakh on 31 March 2023 was due to requirement of fund for pension/gratification/other retirement benefits. Reduction in provision through re-appropriation by ₹ 5,000.00 lakh on 15 March 2023 was due to saving in pension/gratification/other retirement benefits.

(8) 04 Predecessor UP State Electricity Board

O 500.00 2,500.00 2,339.61 (-)160.39 R 2.000.00

Augmentation in provision through re-appropriation by ₹ 2,000.00 lakh on 15 March 2023 was due to requirement of fund for pension/gratification/other retirement benefits.

Sl. Head **Total Grant** Actual Excess (+) No. **Expenditure** Savings (-) (₹ in lakhs) 105 Family Pensions (9) 03 Family Pension \mathbf{O} 1,17,550.00 1,26,550.00 1,24,919.20 (-)1,630.80R 9,000.00 Augmentation in provision through re-appropriation by ₹ 9,000.00 lakh on 15 March 2023 was due to requirement of fund for pension/gratification/other retirement benefits. (10)04 Predecessor UP State Electricity Board 5,615.00 \mathbf{O} 9,115.00 8,418.98 (-)696.023,500.00 R Augmentation in provision through re-appropriation by ₹ 3,500.00 lakh on 15 March 2023 was due to requirement of fund for pension/gratification/other retirement benefits. 106 Pensionary charges in respect of High Court Judges 03 Contribution to Pension and Gratuities (11)O 100.01 130.01 427.75 (+)297.74R 30.00 Augmentation in provision through re-appropriation by ₹ 30.00 lakh on 15 March 2023 was due to requirement of fund for pension/gratification/other retirement benefits. 111 Pensions to Legislators (12)03 Legislators pensions - Members of the State Legislature O 665.00 815.00 812.27 (-)2.73R 150.00

Augmentation in provision through re-appropriation by ₹ 150.00 lakh on 15 March 2023 was due to requirement of fund for pension/gratification/other retirement benefits.

Sl. Head Total Grant/ Actual Excess (+)
No. Appropriation Expenditure Savings (-)
(₹ in lakhs)

117 Government Contribution for Defined Contribution Pension Scheme

(13) 03 State Government Contribution

O 70,000.00

82,213.84 82,213.84

(**手:**-- 1-1-1--)

0.00

R 12,213.84

Augmentation in provision through re-appropriation by ₹ 9,000.00 lakh on 15 March 2023, ₹ 3,000.00 lakh on 24 March 2023 and ₹ 213.84 lakh on 29 March 2023 was due to requirement of fund for pension/gratification/other retirement benefits.

Reasons for final excess under the heads at Sl. No. (3) and (11) above have not been intimated (June 2023).

Revenue: Charged-

- (vii) Out of final saving of ₹ 1,25,366.43 lakh, no amount could be anticipated for surrender.
- (viii) In view of final saving of ₹ 1,25,366.43 lakh, supplementary appropriation of ₹ 20,000.00 lakh obtained in December 2022 proved unnecessary.
- (ix) There was a persistent saving under the Revenue Charged Section of the appropriation for last five years as under-

			(₹ in lakhs)
Year	Budget	Expenditure	Savings
	Provision		
2017-18	4,63,432.80	3,98,818.25	64,614.55
2018-19	5,17,462.33	4,47,532.44	69,929.89
2019-20	5,67,569.45	4,65,478.86	1,02,090.59
2020-21	6,04,573.95	4,92,435.83	1,12,138.12
2021-22	6,55,612.62	5,14,856.06	1,40,756.56

(x) Saving occurred under the following heads:

2048 Appropriation for reduction or avoidance of Debt

00

- 797 Transfer from/to Reserved Funds and Deposited Accounts
- (1) 03 Transfer of State Development Loans to Consolidated Debt Fund

O 20,000.00 40,000.00 10,000.00 (-)30,000.00

S 20,000.00

Sl. No.	Head		Total A _l	ppropriation	Actual Expenditure	Excess (+) Savings (-) (₹ in lakhs)
(2)	04	Transfer of securitie	es offered by the	State Governn	nent to the Debt	,
		Fund O	5,000.00	5,000.00	1,000.00	(-)4,000.00
		Interest Payments Interest on Internal	Debt			
		Interest on Market I				
(3)	29	State Development	Loans, which wa	as received in 2	2018-19	
		O	52,894.50	52,894.50	45,002.50	(-)7,892.00
(4)	32	Market Loan receive	ed in the financi	al year 2021-22	2	
		O	42,848.00	42,848.00	24,613.00	(-)18,235.00
(5)		Interest on Ways an Interest on Ways an				
		O	4,000.00	4,000.00	222.81	(-)3,777.19
(6)		Interest on Special S Central Government Interest on loans fro O	by State Gover	nment.	for State Develo	
(7)		Interest on Other Interest on Loan rec		onal Co-operat	ive Developmen	nt Corporation
		O	1,800.00	1,800.00	1,413.79	(-)386.21
(8)	07	Interest on loan from O	n NABARD and 25,000.00	other 25,000.00	13,202.25	(-)11,797.75
(9)	104	Interest on Small Sa Interest on State Pro Interest on providen O	vident Funds		icers 309.97	(-)140.03

Sl. Head **Total Appropriation** Actual Excess (+) No. **Expenditure** Savings (-) (₹ in lakhs) 60 Interest on Other Obligations 701 Miscellaneous (10)03 Interest on late payment of retirement gratuity/death gratuity O 35.00 26.77 (-)31.6958.46 R 23.46 Augmentation in provision through re-appropriation by $\stackrel{?}{=} 23.46$ lakh on 18 May 2022 was due to requirement of fund for interest/dividend. Augmentation in provision and then occurrence of final saving show wrong estimation of budget provision. Reasons for final saving under the above heads have not been intimated (June (xi) Instances where the entire provision remained un-utilized: **2049 Interest Payments** 01 Interest on Internal Debt 101 Interest on Market Loans (1) 33 Market loan received in the financial year 2022-23 O 30,000.00 30,000.00 0.00*(-)30,000.00* 200 Interest on Other Internal Debts (2) 12 Interest on loan received from REC (-)700.00 \mathbf{O} 700.00 700.00 0.00 03 Interest on Small Savings Provident Funds etc.-108 Interest on Insurance and Pension Fund (3) 03 Interest on Employees Group Insurance Scheme 350.00 350.00 0.00 (-)350.00During 2020-21 and 2021-22 also, entire provision under the above head remained un-utilised. 05 Interest on Reserve Funds 105 Interest on General and other Reserve Funds (4) 02 Interest on State Disaster Response Fund 5.500.00 0.00 (-)5,500.005,500.00 During 2021-22 also, entire provision under the above head remained un-utilised.

Sl. Head **Total Appropriation** Actual Excess (+) No. **Expenditure** Savings (-) (₹ in lakhs) 60 Interest on Other Obligations 701 Miscellaneous (5) 06 Interest on library development fund deposit 22.00 22.00 0.00 (-)22.00During 2021-22 also, entire provision under the above head remained un-utilised. Reasons for non-utilisation of entire provision under the above heads have not been intimated (June 2023). Excess occurred under the following heads: (xii) **2049 Interest Payments** 01 Interest on Internal Debt 101 Interest on Market Loans (1) 26 State Development Loan, which was receive in year 2015-16 O 34,199.00 34,199.00 34,774.75 (+)575.75(2) 28 State Development Loans, which was received in 2017-18 O 51,489.40 51,489.40 60,791.57 (+)9,302.17305 Management of Debt (3) 03 Expenditure on Debt Management 600.00 600.00 985.78 (+)385.7804 Interest on Loans and Advances from Central Government-101 Interest on loan for State/Union Territory Plan Schemes (4) 03 Pro-Rata Interest of Central Government Loans and loans there after as a result of Uttar Pradesh Re-Organization Act 2000 6,500.00 6,500.00 7,296.12 (+)796.122052 Secretariat - General Services 00 092 Other Offices (5) 03 Funds relating to decree by Hon. Courts 350.00 O 326.54 405.53 (+)78.99R (-)23.46Reduction in provision through re-appropriation by ₹ 23.46 lakh on 18 May 2022 was due to saving in other departmental expenditure. Although, reduction in provision and then occurrence of final excess show wrong budget estimation. Reasons for final excess under the above heads have not been intimated (June

2023).

Sl. Head Total Grant Actual Excess (+)
No. Expenditure Savings (-)
(₹ in lakhs)

Capital:

Voted-

- (xiii) Out of final saving of ₹ 36,771.59 lakh, no amount could be anticipated for surrender.
- (xiv) Recovery of ₹ 127.76 lakh received under the Capital Voted Grant (Appendix-II)
- (xv) There was a persistent saving under the Capital Voted Section of the grant for last five years as under-

			(₹ in lakhs)
Year	Budget	Expenditure	Savings
	Provision		
2017-18	45,199.70	18,958.43	26,241.27
2018-19	32,812.73	16,778.70	16,034.03
2019-20	29,655.47	9,030.27	20,625.20
2020-21	58,467.02	44,532.07	13,934.95
2021-22	1,14,093.98	51,675.58	62,418.40

(xvi) Saving occurred under the following heads:

4059 Capital Outlay on Public Works

- 80 General
- 051 Construction
- (1) 03 Construction of Commercial Tax Department Residential/Non-Residential
 Building
 O 300.00 300.00 236.28 (-)63.72

800 Other Expenditure

(2) 01 Centrally Sponsored Scheme

O 1,20,000.00 S 0.01 1,36,348.61 1,07,284.75 (-)29,063.86 R 16,348.60

Augmentation in provision through re-appropriation by ₹ 12,775.50 lakh on 27 March 2023 and ₹ 3,573.10 lakh on 30 March 2023 was due to requirement of fund for major works.

(3) 08 Land Acquisition and Construction of Buildings for Subordinate offices of Finance

O 1,200.00 1,200.00 1,075.94 (-)124.06

		ĸ.	DERVICES CO	mu		
Sl. No.	Head		To	otal Grant	Actual Expenditure	Excess (+) Savings (-) (₹ in lakhs)
(4)	17	Immortant installation vv	مار			(VIII lakiis)
(ד)	1 /	Important installation we				
		O 2	0,000.00	2 (51 40	2.720.64	()021.7(
		D ()1	C 2 40 CO	3,651.40	2,729.64	(-)921.76
		. ,	6,348.60			
		Reduction in provision				
		March 2023 and ₹ 3,573 works.	3.10 lakh on 3	0 March 202	23 was due to sa	aving in major
(5)	1.0	I. f	T T.1	D1	4	
(5)	18	Infrastructure Constructi		•		()2.220.66
		O	5,000.00	5,000.00	1,779.34	(-)3,220.66
	<i>02</i> 800	Capital Outlay on Hou Urban Housing Other Expenditure	J			
(6)	03	Construction of Residen	tial /Non-Resi	dential Build	ling by Estate D	epartment
		0	1,000.00	1,000.00	192.98	(-)807.02
(7)	14	Demolition of Uttarakha	nd Niwas (Ne	w Delhi) and	Construction o	f new building
		0	2,000.00	2,000.00	1,500.00	(-)500.00
(8)	15	Renovation of State Gue	st House, Nair	nital		
		0	400.00	400.00	79.17	(-)320.83
(9)	16	Construction of State Gu	est House in l	Rudraprayag	and Haridwar	
		0	500.00	500.00	15.25	(-)484.75
						()
	7615	Miscellaneous Loans				
		Miscellaneous Loans				
(10)		Housing loans for Legisl	ators			
, ,	0.5	O	100.00	100.00	35.50	(-)64.50
		O	100.00	100.00	33.30	(-)04.50
		Reasons for final saving 2023).	g under the ab	pove heads h	nave not been in	ntimated (June
	(xvii)	Instances where the entire	e provision re	mained un-u	tilized:	
	01	Capital Outlay on Publi Office Buildings Construction	ic Works			
(1)	03	Finance Training and Re	search Institut	te		
		0	10.00	10.00	0.00	(-)10.00
						. ,

		SERVICES COMU					
Sl. No.	Head	Total Grant Actual Excess (+) Expenditure Savings (-)					
(2)	0.4	(₹ in lakhs)					
(2)	04	State Planning Commission/Construction of Planning Directorate Building O 98.99 98.99 0.00 (-)98.99					
		Capital Outlay on Housing					
		Government Residential Buildings					
		Other Housing-Scheme					
(3)	02	Construction of Chief Secretary level Residential Building					
		O 50.00 50.00 0.00 (-)50.00					
	02	Urban Housing					
	800	Other Expenditure					
(4)		Expansion and Renovation etc. of Uttarakhand Niwas, New Delhi					
		O 100.00 100.00 0.00 (-)100.00					
(5)	11	Acquisition of Radha Bhawan Estate for State Guest House in Mussoorie					
` /	11	O 200.00 200.00 0.00 (-)200.00					
		During 2018-19 to 2021-22 also, entire provision under the above head remained					
		un-utilised.					
(6)	19	Construction of Mini Secretariat building in Bradhisan (Gairsain) district Chamoli					
		()					
		During 2019-20 to 2021-22 also, entire provision under the above head remained un-utilised.					
	80	General					
		Direction and Administration					
(7)		Demolition / renovation of non-residential buildings in Sachivalaya campus					
()	02	O 200.00 200.00 0.00 (-)200.00					
	7610	Loans to Government Servants etc.					
	00						
	201	House Building Advance					
(8)		Advance for Construction/renovation to All India Service officers					
		O 10.00 10.00 0.00 (-)10.00					
		During 2019-20 to 2021-22 also, entire provision under the above head remained un-utilised.					

Sl. Head Total Grant/ Actual Excess (+)
No. Appropriation Expenditure Savings (-)
(₹ in lakhs)

7615 Miscellaneous Loans

00

200 Miscellaneous Loans

(9) 02 Loans for purchasing vehicles for legislators

O 10.00 10.00 0.00 (-)10.00

During 2014-15 to 2021-22 also, entire provision under the above head remained un-utilised.

Reasons for non-utilisation of entire provision under the above heads have not been intimated (June 2023).

Capital:

Charged-

- (xviii) There is an excess of ₹ 89,652.97 lakh under the Capital Charged Appropriation, excess requires regularisation.
- (xix) In view of final excess of ₹ 89,652.97 lakh, supplementary appropriation of ₹ 2,01,000.00 lakh obtained in December 2022 proved insufficient.
- (xx) Excess occurred under the following heads:

6003 Internal Debt of the State Government

00

- 108 Loans from National Co-operative Development Corporation
- (1) 04 Redemption to National Cooperative Development Corporation

O 2,000.00

3,031.58 4,619.84 (+)1,588.26

R 1.031.58

Augmentation in provision through re-appropriation by $\sqrt{1,031.58}$ lakh on 30 December 2022 was due to requirement of fund for loan.

- 110 Ways and Means Advances from the Reserve Bank of India
- (2) 03 Redemption of Ways and Means Advance

O 1,20,000.00

3,20,000.00 4,39,547.48 (+)1,19,547.48

S 2,00,000.00

Sl. No.	Head	Total Appropriation Actual Excess (+) Expenditure Savings (-) (₹ in lakhs)					
6004 Loans and Advances from the Central Government							
		Other Loans for States/Union Territory with Legislature Schemes					
		Block Loans					
(3)	03	Lump sum Loan					
		O 0.01					
		1,000.01 1,039.19 (+)39.18					
		S 1,000.00					
		Reasons for final excess under the above heads have not been intimated (June 2023).					
	(xxi)	Saving occurred under the following heads:					
	6003 Internal Debt of the State Government						
		Market Loans					
(1)		Redempetion of Non- Interest Market Loan					
		O 60.00 60.00 0.54 (-)59.46					
	105	Loans from the National Bank for Agricultural and Rural Development					
(2)	03	03 Redemeption of NABARD Loan O 1,06,500.00					
		1,05,468.42 77,972.94 (-)27,495.48					
		R (-)1,031.58					
		Reduction in provision through re-appropriation by ₹ 1,031.58 lakh on 30 December 2022 was due to saving in loan.					
	6004 Loans and Advances from the Central Government						
		Non-Plan Loans					
		Other Loans					
(3)	03	03 Repayment of Loans to Central Government (obtained due to from Division of Predecessor Uttar Pradesh)					
		O 110.00 110.00 43.33 (-)66.67					
	02 Loans for State / Union Territory Plan Schemes						
(4)		Blocks Loans Loans for Central Plan Schames					
(4)	03	Loans for Central Plan Schemes O 7,000.00 7,000.00 5,136.03 (-)1,863.97					
	Reasons for final saving under the above heads have not been intimated (June 2023).						

Sl. Head Total Appropriation Actual Excess (+)
No. Expenditure Savings (-)
(₹ in lakhs)

(xxii) Instances where the entire provision remained un-utilized:

6003 Internal Debt of the State Government

00

- 109 Loans from other Institution
- (1) 01 Centrally Sponsored Scheme

O 60.00 60.00 0.00 0.00 (-)60.00 During 2016-17 to 2021-22 also, entire provision under the above head remained un-utilised.

800 Other Loans

(2) 03 Other Debt

O 22.00 22.00 0.00 (-)22.00 During 2016-17 to 2021-22 also, entire provision under the above head remained un-utilised.

6004 Loans and Advances from the Central Government

04 Loans for Centrally Sponsored Plan Schemes

800 Others Loans

(3) 03 Co-operative

O 10.00 10.00 0.00 (-)10.00 During 2014-15 to 2021-22 also, entire provision under the above head remained un-utilised.

Reasons for non-utilisation of entire provision under the above heads have not been intimated (June 2023).

Grant No. 08 EXCISE

Major Heads

Total Grant

Actual

Excess (+)

Expenditure

Saving (-)

xpenditure Saving (-) (₹ in thousands)

Revenue:

2039 State Excise

Voted-

Original 38,42,00

38,42,00 32,48,21 (-)5,93,79

Supplementary ...

Amount surrendered during the year (March 2023) ...

Capital:

4059 Capital Outlay on Public Works

Voted-

Original 2,00,00

2,00,00 ... (-)2,00,00

Supplementary ...

Amount surrendered during the year (March 2023)

NOTES AND COMMENTS

Revenue:

Voted-

- (i) Out of final saving of ₹ 593.79 lakh, no amount could be anticipated for surrender.
- (ii) There was a persistent saving under the Revenue Voted Section of the grant for last five years as under-

·		(*	₹ in lakhs)	
Year	Budget	Expenditure	Savings	
	Provision			
2017-18	2,540.58	2,281.99	258.59	
2018-19	2,935.50	2,623.60	311.90	
2019-20	2,963.39	2,539.78	423.61	
2020-21	3,305.07	2,757.91	547.16	
2021-22	3,690.15	2,983.26	706.89	

Grant No. 08 EXCISE concld.

Sl. Head Total Grant Actual Excess (+)
No. Expenditure Savings (-)
(₹ in lakhs)

(iii) Saving occurred under the following head:

2039 State Excise

00

- 001 Direction and Administration
- 03 Establishment

O 1,117.00 1,117.00 634.47 (-)482.53 Reasons for final saving under the above head have not been intimated (June 2023).

Capital:

Voted-

- (iv) Out of final saving of ₹ 200.00 lakh, no amount could be anticipated for surrender.
- (v) Instances where the entire provision remained un-utilized:

4059 Capital Outlay on Public Works

- 60 Other Buildings
- 051 Construction
- 04 Construction of Excise Office Buildings

O 200.00 200.00 0.00 (-)200.00

Reasons for non-utilisation of entire provision under the above head have not been intimated (June 2023).

Grant No. 09 PUBLIC SERVICE COMMISSION

Major Heads

Total Grant/ Actual Excess (+)

Appropriation Expenditure Saving (-)

(₹ in thousands)

Revenue:

2051 Public Service Commission

Voted-

Original 20,49,50

20,49,50 20,07,57 (-)41,93

Supplementary ...

Amount surrendered during the year (March 2023)

The expenditure under Revenue Voted section of the grant includes ₹ 10,00,00 thousand spent out of advance from the Contingency fund in previous years which have been recouped during the financial year 2022-23.

Charged-

Original *48,13,51*

48,13,51 39,89,21 (-)8,24,30

Supplementary ...

Amount surrendered during the year (March 2023)

The expenditure under Revenue Charged section of the appropriation does not include $\stackrel{?}{\underbrace{}} 27,12,24$ thousand spent out of advance from the Contingency Fund but not recouped to the fund till the close of the year (**Appendix-I**).

The expenditure under Revenue Charged section of the appropriation includes ₹ 6,65,31 thousand spent out of advance from the Contingency fund in previous years which have been recouped during the financial year 2022-23.

Capital:

4059 Capital Outlay on Public Works

Voted-

Original 7,00,00

7,00,00 1,42,08 (-)5,57,92

Supplementary ...

Amount surrendered during the year (March 2023)

NOTES AND COMMENTS

Revenue:

Voted-

(i) Out of final saving of ₹ 41.93 lakh, no amount could be anticipated for surrender.

Grant No	N9	PURLIC	SERVICE	COMMISSION	concld
CTI AIIL NO.	リフ				COHCIU.

Sl. Head Total Grant/ Actual Excess (+)
No. Appropriation Expenditure Savings (-)
(₹ in lakhs)

Revenue: Charged-

- (ii) Out of final saving of ₹ 824.30 lakh, no amount could be anticipated for surrender.
- (iii) There was a persistent saving under the Revenue Charged Section of the appropriation for last five years as under-

			(₹ in lakhs)
Year	Budget	Expenditure	Savings
	Provision		
2017-18	2,447.55	1,436.65	1,010.90
2018-19	2,912.01	1,734.80	1,177.21
2019-20	2,764.02	1,915.18	848.84
2020-21	3,271.43	1,737.00	1,534.43
2021-22	2,698.01	2,279.28	418.73

(iv) Saving occurred under the following head:

2051 Public Service Commission

00

- 102 State Public Service Commission
- 03 State Public Service Commission

O 4,813.51 4,813.51 3,989.21 (-)824.30 Reasons for final saving under the above head have not been intimated (June 2023).

Capital:

Voted-

- (v) Out of final saving of ₹ 557.92 lakh, no amount could be anticipated for surrender.
- (vi) Saving occurred under the following heads:

4059 Capital Outlay on Public Works

- 60 Other Buildings
- 051 Construction
- (1) 02 Construction of non-residential buildings for Uttarakhand Subordinate Services Selection Commission

O 500.00 500.00 40.00 (-)460.00

(2) 03 Construction of residential/non-residential building for Public Service

Commission

O 200.00 200.00 102.08 (-)97.92

Reasons for final saving under the above heads have not been intimated (June 2023).

Grant No. 10 POLICE AND JAIL

Major Heads Total Grant Actual Excess (+)

Expenditure Saving (-)

(₹ in thousands)

Revenue:

2055 Police2056 Jails

Voted-

Original 23,77,05,04

24,01,45,64 21,86,00,99 (-)2,15,44,65

Supplementary 24,40,60

Amount surrendered during the year (March 2023)

The expenditure under Revenue Voted section of the grant does not include ₹ 3,00,00 thousand spent out of advance from the Contingency Fund but not recouped to the fund till the close of the year (Appendix-I).

The expenditure under Revenue Voted section of the grant includes ₹ 44,46,65 thousand spent out of advance from the Contingency fund in previous years which have been recouped during the financial year 2022-23.

Capital:

4055 Capital Outlay on Police

4059 Capital Outlay on Public Works

Voted-

Original 46,50,00

46,50,00 46,05,73 (-)44,27

Supplementary ...

Amount surrendered during the year (March 2023)

NOTES AND COMMENTS

Revenue:

Voted-

- (i) Out of final saving of ₹ 21,544.65 lakh, no amount could be anticipated for surrender.
- (ii) In view of final saving of ₹ 21,544.65 lakh, supplementary grant of ₹ 2,440.60 lakh obtained in December 2022 proved unnecessary.

Sl.	Head	Total Grant Actual	Excess (+)
No.		Expenditure	Savings (-)
			(₹ in lakhs)

(iii) There was a persistent saving under the Revenue Voted Section of the grant for last five years as under-

		(₹ in lakhs)
Year	Budget	Expenditure	Savings
	Provision		
2017-18	1,73,448.94	1,66,059.35	7,389.59
2018-19	1,93,877.78	1,83,347.98	10,529.80
2019-20	1,97,056.34	1,82,088.34	14,968.00
2020-21	2,14,274.66	1,86,514.58	27,760.08
2021-22	2,25,431.64	2,02,804.67	22,626.97

(iv) Saving occurred under the following heads:

2055 Police

00

001 Direction and Administration

(1) 01 Centrally Sponsored Scheme

O 200.01 595.69 6.13 (-)589.56 S 395.68

(2) 03 Headquarter

O	5,060.50			
S	20.21	4,775.01	4,210.77	(-)564.24
R	(-)305.70			

Reduction in provision through re-appropriation by ₹ 333.00 lakh on 15 March 2023 was due to saving in material and supply. Augmentation in provision through re-appropriation by ₹ 27.30 lakh on 15 March 2023 was due to requirement of fund for travelling allowance, remuneration, medical reimbursement, operation, maintenance of vehicles and purchase of fuel.

(3) 06 Establishment of State Level Police Complaints Authority

	О	187.40	205.40	174.05	()21.15
	S	18.00	205.40	174.25	(-)31.15
(4)	08 State Women help cell O	63.00	63.00	51.74	(-)11.26
(5)	09 State Human Rights Con		(24.40	240.41	()205.00
	O	634.49	634.49	349.41	(-)285.08

Sl.	Head	Grant 100.		Total Grant	Actual	Excess (+)
No.					Expenditure	Savings (-) (₹ in lakhs)
(6)	13	Establishment prosecu	tion			,
		0	1,205.52	1,205.52	1,054.56	(-)150.96
(7)	14	State crime inspection	bureau			
		0	630.65	630.65	470.75	(-)159.90
(8)	15	Pension scheme to der	nocracy fighte	ers and their de	pendents	
		O	200.00	200.00	130.92	(-)69.08
		Criminal Investigation	and Vigilanc	e		
(9)	04	Security Arrangement				
		O	3,077.90			
		S R	10.00 (-)3.00	3,084.90	2,746.63	(-)338.27
		Reduction in provisio	` '	-appropriation	by ₹ 3.00 lakh	on 15 March
		2023 was due to saving			•	
(10)	05	Criminal Investigation				
		O	1,735.32			
		S	1.55	1,736.37	1,442.56	(-)293.81
		R	(-)0.50			
		Reduction in provision 2023 was due to saving	_	-appropriation	by ₹ 0.50 lakh	on 15 March
		2025 was due to saving	g in wages.			
(11)	06	Strengthening of Indo-	Nepal border	information sy	rstems	
		0	186.04			
		_		190.44	167.07	(-)23.37
		S	4.40			
	104	Special Police				
(12)	03	State Arms Constabula	ary-Main			
		O	29,135.60			
		S	92.00	29,141.60	25,708.82	(-)3,432.78
		R	(-)86.00			
		Reduction in provisio	•		•	
		2023 was due to saving	g in travelling	allowance and	l medical reimbu	rsement.
(10)		State Headquarters Po	lice			
(13)	02	Election				
		O	1,000.00	(40.00	222.64	()214 45
		D	()251 01	648.09	333.64	(-)314.45
		R Reduction in provision	(-)351.91	nnuanistice 1	vy ∓ 251 01 1 ₀ 1-1-	on 15 Manal
		Reduction in provision	n unougn re-a	appropriation t	y ₹ 331.91 lakn 1:4	on 13 March

2023 was due to saving in other departmental expenditure.

Sl. Head No.		Total Grant	Actual Expenditure	Excess (+) Savings (-) (₹ in lakhs)
(14) 05 Uniform Civil	Code			,
O	500.00	500.00	61.62	(-)438.38
109 District Police				
(15) 07 Mounted Polic	e Unit			
O	632.01			
		573.16	522.47	(-)50.69
R	(-)58.85			
Reduction in p	provision through re	-appropriation	by ₹ 58.85 lakh	on 15 March
2023 was due	to saving in trave	lling allowance	, medical reimb	oursement and

(16) 14 District level police complaint authority

general office expenses.

O 143.05 S 8.64 138.69 114.13 (-)24.56 R (-)13.00

Reduction in provision through re-appropriation by ₹ 13.00 lakh on 15 March 2023 was due to saving in remuneration, printing and stationery, furniture, fixtures and equipment, advertisement, publicity and payment for professional and specialized services.

111 Railway Police

(17) 03 Main

O 2,146.01 2,158.06 1,916.94 (-)241.12 R 12.05

Augmentation in provision through re-appropriation by ₹ 12.05 lakh on 12 March 2023 was due to requirement of fund for remuneration, printing and stationery, furniture, fixtures and equipment, advertisement, publicity and payment for professional and specialized services.

113 Welfare of Police Personnel

(18) 04 Hospital Expenses

O 432.75 431.75 328.66 (-)103.09 R (-)1.00

Reduction in provision through re-appropriation by ₹ 1.00 lakh on 15 March 2023 was due to saving in travelling allowance.

Sl. No.	Head		Total Grant	Actual Expenditure	Excess (+) Savings (-) (₹ in lakhs)
	115	Modernisation of Police Force			, ,
(19)	01	Centrally Sponsored Scheme			
		O 775.	20		
			1,525.15	795.15	(-)730.00
		S 749.	95		
(20)	95	State share in Centrally Spons	ored Scheme		
		O 86.	.15		
			110.59	32.05	(-)78.54
		S 24.	.44		
	116	Forensic Science			
(21)	03	Forensic Science Laboratory			
		O 544.	.10		
			551.10	454.11	(-)96.99
		R 7.	.00		
		Augmentation in provision the 2023 was due to requirement of		•	h on 15 March

2056 Jails

00

001 Direction and Administration

(22) 03 Jail Establishment

O 7,893.71

7,887.36 7,083.54 (-)

(-)803.82

R (-)6.35

Reduction in provision through re-appropriation by ₹ 4.50 lakh on 01 December 2022 and ₹ 1.85 lakh on 17 January 2023 was due to saving in medical reimbursement, advertisement and publicity.

Reasons for final saving under the above heads have not been intimated (June 2023).

(v) Instances where the entire provision remained un-utilized:

2055 Police

00

001 Direction and Administration

(1) 05 Rajya Andoolankari Kalyan Parishd O 17.20 17.20 0.00 (-)17.20

Grant No.	10	POLICE	AND	JAIL	contd
THAIL NO.		- 1 (71/11(-12		.,,,,,,,,,,,,,,,,,,,,,,,,,,,,,,,,,,,,,,	COHLU

Sl. No.	Head	92441	T	otal Grant	Actual xpenditure	Excess (+) Savings (-) (₹ in lakhs)
	113	Welfare of Police Pers	sonnel			((III lakiis)
(2)	10	Assistance/Awards for	Police Forces f	or Death in Enc	ounter/Braver	y Activity
		O	20.00	20.00	0.00	(-)20.00
(3)	11	Paramilitary force wel	fare council 21.71	21.71	0.00	(-)21.71
(4)		Modernisation of Police Modernization of State O During 2020-21 and remained un-utilised.	e Police Forces 5.00	5.00 entire provision	0.00 on under the	(-)5.00 above head
(5)		Internal Security Centrally Sponsored S O During 2020-21 and remained un-utilised.	100.01	100.01 entire provision	0.00 on under the	(-)100.01 above head
		Reasons for non-utilis been intimated (June 2	· ·	provision under	the above he	eads have not
	(vi)	Excess occurred under	the following h	ead:		
	00	Police				
		Welfare of Police Pers				
	09	Special Grant for Polic O	250.00			
		O	230.00	300.00	299.92	(-)0.08
		R	50.00	2000		,

Capital:

Voted-

(vii) Out of final saving of ₹ 44.27 lakh, no amount could be anticipated for surrender.

Augmentation in provision through re-appropriation by $\rat{0.00}$ lake on 15 March 2023 was due to requirement of fund for other departmental expenditure.

Sl.	Head	Total Grant	Actual	Excess (+)
No.			Expenditure	Savings (-)
				(₹ in lakhs)

(viii) There was a persistent saving under the Capital Voted Section of the grant for last five years as under-

			(₹ in lakhs)
Year	Budget	Expenditure	Savings
	Provision		
2017-18	2,650.02	1,806.73	843.29
2018-19	2,322.01	1,858.80	463.21
2019-20	5,372.65	3,606.51	1,766.14
2020-21	5,050.00	3,173.90	1,876.10
2021-22	5,250.00	4,850.58	399.42

(ix) Saving occurred under the following head:

4055 Capital Outlay on Police

00

- 210 Research, Education and Training
- 02 Establishment of Police Training College

O 50.00 50.00 42.92 (-)7.08 Reasons for final saving under the above head have not been intimated (June 2023).

Grant No. 11 EDUCATION, SPORTS, YOUTH WELFARE & CULTURE

Major Heads Total Grant Actual Excess (+)

Expenditure Saving (-)

(₹ in thousands)

Revenue:

2202 General Education

2203 Technical Education

2204 Sports and Youth Services

2205 Art and Culture

Voted-

Original 1,00,14,98,78

1,00,97,17,02 91,03,25,97 (-)9,93,91,05

Supplementary 82,18,24

Amount surrendered during the year (March 2023)

The expenditure under Revenue Voted section of the grant includes ₹ 5,22,65 thousand spent out of advance from the Contingency fund in previous years which have been recouped during the financial year 2022-23.

Capital:

4202 Capital Outlay on Education, Sports, Art and Culture

Voted-

Original 4,78,93,21

5,22,49,67 4,14,90,71 (-)1,07,58,96

Supplementary 43,56,46

Amount surrendered during the year (March 2023)

NOTES AND COMMENTS

Revenue:

Voted-

- (i) Out of final saving of ₹ 99,391.05 lakh, no amount could be anticipated for surrender.
- (ii) In view of final saving of ₹ 99,391.05 lakh, supplementary grant of ₹ 8,218.24 lakh obtained in December 2022 proved unnecessary.
- (iii) There was a persistent saving under the Revenue Voted Section of the grant for last five years as under-

		(₹ in lakhs)
Year	Budget	Expenditure	Savings
	Provision		
2017-18	6,67,017.93	6,23,077.13	43,940.80
2018-19	7,60,974.26	7,06,732.74	54,241.52
2019-20	8,37,976.63	7,40,291.24	97,685.39
2020-21	9,03,510.19	7,79,175.03	1,24,335.16
2021-22	9,11,104.87	8,15,496.10	95,608.77

G Sl. No.		. 11 EDUCATION, SPOI	-	tal Grant	RE & CULTU Actual Expenditure	RE contd Excess (+) Savings (-) (₹ in lakhs)
	(iv)	Saving occurred under the f	following he	ads:		(
	01	General Education Elementary Education Government Primary School	nle			
(1)		Model school at block level				
		O 4	55.00	455.00	243.60	(-)211.40
(2)	12	Development of infrastructor	ure facilities	in primary s	schools	
		-	00.00	4,400.00	2,143.75	(-)2256.25
(3)		Assistance to Non Governm Teaching material/free textl O 9	•		ents	
		D ()1	<i>52</i> 00	827.00	777.24	(-)49.76
		R (-)1 Reduction in provision thro 2023 was due to saving in g				n 08 February
(4)	24	Reimbursement under the RO 13,1	04.00			
		R (-)2,4	04.55	10,699.45	10,678.80	(-)20.65
		Reduction in provision the February 2023 and ₹ 5.55 departmental expenditure.	rough re-ap			
		Inspection				
(5)	05	Establishment of Deputy Ed O 4,2	ducation offi 57.01	cers at Blocl 4,257.01	k level 3,454.16	(-)802.85
(6)		National Programme of Mic Centrally Sponsored Schem	-	in Schools		
		O 10,1	05.93	10,105.93	8,444.35	(-)1,661.58
(7)	001	Secondary Education Direction and Administration Establishment of Secondary O 9				
		ח	10.00	989.60	846.12	(-)143.48
		R Augmentation in provision March 2023 was due to rec expenditure.	_			

Gi Sl. No.	rant No. 11 EDUCATION, SPORTS, YOUTH WELFARE & CULTURE contd Head Total Grant Actual Excess (+) Expenditure Savings (-) (₹ in lakhs)
(8)	10 Maintenance / Operating fund grants for Sainik School, Ghordhakhal Nainital O 500.00 500.00 428.31 (-)71.69
(9)	16 National New Education Policy 2020 O 500.00
	43.42 11.41 (-)32.01 R (-)456.58
	Reduction in provision through re-appropriation by ₹ 255.00 lakh on 20 February 2023, ₹ 201.58 lakh in March 2023 was due to saving in remuneration, training expenses, advertisement and publicity and payment for professional and specialized services.
(10)	004 Research and Training 03 Establishment of CEMAT O 213.43 213.43 164.16 (-)49.27
(11)	101 Inspection 03 Regional Inspection O 3,193.05
	3,221.90 2,847.96 (-)373.94
	R 28.85 Augmentation in provision through re-appropriation by ₹ 28.85 lakh on 22 March 2023 was due to requirement of fund for purchase of official vehicle.
(12)	105 Teachers Training 02 Empowerment of DEIT for Training O 34.80 34.80 16.31 (-)18.49
(13)	106 Text Books 02 Free text book for general and backward caste students from class 9th to 12th O 3,686.37
	2,388.37 2,281.00 (-)107.37
	R (-)1,298.00 Reduction in provision through re-appropriation by ₹ 1,298.00 lakh on 27 February 2023 was due to saving in other departmental expenditure.
(14)	107 Scholarships 18 State Merit Scholarship O 100.00
	98.80 70.20 (-)28.60
	R (-)1.20 Reduction in provision through re-appropriation by ₹ 1.20 lakh on 14 October 2022 was due to saving in scholarship and stipend.

	ant No. 11 EDUCATION, SPORTS, YOUTH WELFARE & CULTURE cont	
Sl. I No.	Head Total Grant Actual Exce Expenditure Savin	ss (+) igs (-)
	(₹ in la	
	108 Examinations	
(15)	03 Secondary Education Council	00.60
	O 855.50 855.50 764.81 (-)	90.69
	109 Government Secondary Schools	
(16)	07 Establishment of Rajiv Gandhi Navodaya Schools	
	O 3,110.71	
		01.95
	R 15.00	
	Augmentation in provision through re-appropriation by ₹ 15.00 lakh of March 2023 was due to requirement of fund for utility bill payment.	on 25
(17)	15 Establishment of Rajiv Gandhi Abhinav School	
(')	·	67.85
	22,120 22,120 02,120 ()	07100
(18)	16 Honorarium for visiting Teachers	
	O 15,000.00	
		77.26
	R (-)3,648.07	00
	Reduction in provision through re-appropriation by ₹ 153.07 lakh of September 2022, ₹ 55.00 lakh on 20 February 2023, ₹ 3,265.00 lakh of	
	February 2023 and ₹ 175.00 lakh on 16 March 2023 was due to savi	
	remuneration.	ng m
(10)		
(19)	19 Participation in Sports at Block/District/State and National Level	41.00
	O 90.00 90.00 49.00 (-)	41.00
(20)	20 Academic Excellence Award of Deendayal Upadhaya	
	O 25.00 25.00 19.62 (-	-)5.38
(21)	27 Establishment of Atal Halmisht Widonland	
(21)	27 Establishment of Atal Utkrisht Vidyalayas O 1,228.10 1,228.10 801.12 (-)4	26.98
	0 1,226.10 1,226.10 601.12 (-)4	20.76
	110 Assistance to Non-Govt. Secondary Schools	
(22)	04 Assistance to Non- Government secondary schools	
	O 118.80 118.80 100.25 (-)	18.55
(22)	113 Samagra Shiksha	
(23)	01 Centrally Sponsored Scheme	11 60
	O 1,01,976.09 1,01,976.09 83,164.40 (-)18,8	11.09

G	rant No. 11 EDUCATION, SPO	ORTS, YO	OUTH WELFA	RE & CULTU	RE contd
Sl.	*	,	Total Grant	Actual	Excess (+)
No.				Expenditure	Savings (-)
	02 University and High on Fil	·			(₹ in lakhs)
	03 University and Higher Ed001 Direction and Administra				
(24)	03 Directorate of Higher Edu				
(21)	O O	640.91			
	S	4.50	656.48	544.13	(-)112.35
	R	11.07	020.10	51115	()112.55
	Augmentation in provisi		h re-appropria	tion by ₹ 11.0′	7 lakh on 10
	February 2023 was due to expenditure.	requirem	ent of fund for	various items of	establishment
	102 Assistance to Universities				
(25)	03 Kumaon University				
(23)		,500.00			
	Ç ,	,500.00	5,313.33	5,313.33	0.00
	R (-)1	,186.67	-)	- ,	
	Reduction in provision th		ppropriation by	/ ₹ 1,186.67 lakh	on 06 March
	2023 was due to saving in	-			
		C	1 0		•
(26)	05 Doon University				
	O 1	,504.00			
	D	200.00	1,304.00	1,304.00	0.00
)200.00	1	3 200 00 1 11	06.14
	Reduction in provision th	_		•	
	2023 was due to saving in	grants in	aid for pay, allo	owances and other	er expenses.
(27)	00 C ; D C II ; '.				
(27)	08 Sri Dev Suman University				
	O S	,224.00 526.67	2 614 27	2,444.00	(-)170.37
)136.30	2,614.37	2,444.00	(-)1/0.3/
	Reduction in provision th		annronriation h	v ₹ 136 30 lakh	on 29 March
	2023 was due to saving in				
	2025 Was due to saving in	grants in	ara for pay, and	wances and our	от емрениев.
	102.0	T			
(29)	103 Government Colleges and				
(28)	01 Centrally Sponsored Sche		1 216 70	620 77	()677.02
	0 1	,316.70	1,316.70	638.77	(-)677.93
(29)	17 Establishment of e-library	in govern	ment colleges		
()	O	60.00	60.00	48.75	(-)11.25
	V	00.00	00.00	10.73	()11.23

\mathbf{G}	rant No. 1	1 EDUCATION, S	PORTS, Y	OUTH WELFA	ARE & CULTU	JRE contd
Sl.	Head	,	,	Total Grant	Actual	Excess (+)
No.					Expenditure	Savings (-)
					Emperiareare	(₹ in lakhs)
(30)	19 Fk	Bharat Shreshtra Bh	na r at			(The Takins)
(50)	1) LK	Dharat Shieshira Dh	20.00	20.00	11.42	(-)8.58
	O		20.00	20.00	11.42	(-)0.30
(31)	20 1	entive Scheme for m		4 14 £41 C	4-4-	
(31)		entive Scheme for in				() 42 20
	О		50.00	50.00	7.80	(-)42.20
	05.1	D 1				
		iguage Developmen				
(a.a.)		ection and Administ				
(32)		skrit Education Dire				
	O		65.40	65.40	49.07	(-)16.33
		motion of Modern I	_	-	ture	
(33)	04 Est	ablishment of Uttara	akhand Bhas	sha Sansthan		
	O		270.50	270.50	111.50	(-)159.00
	103 Sar	skrit Education				
(34)	03 Go	vernment Sanskrit S	chools			
	O		152.50	152.50	103.60	(-)48.90
(35)	06 Co	ntrol and supervision	n of Sanskrit	t Education at D	istrict Level	
` ′	0	are and supervision	136.51	136.51	108.64	(-)27.87
	O .		150.51	150.51	100.01	()27.07
(36)	07 Pri	nting and free distrib	oution of Sa	nskrit text book	c c	
(00)	0/1111	nung and nee distric	25.00	25.00	14.05	(-)10.95
	O		23.00	23.00	14.03	(-)10.93
	90 C					
	80 Gei					
(27)		ection and Administ				
(37)		ablishment of NCC		12411	07.22	()26.70
	О		134.11	134.11	97.33	(-)36.78
(20)	0.4.3.7					
(38)		tional Cadet Team				
	О		2,747.11	2,747.11	2,351.70	(-)395.41
(39)	05 Est	ablishing Air Squad	ron NCC			
	O		88.70	88.70	65.99	(-)22.71
	003 Tra	ining				
(40)		vernment Training I	nstitutes (Pr	imary) (Men)		
	O		153.75	153.75	118.46	(-)35.29

\mathbf{G}_{1}	rant No	. 11 EDUCATION,	SPORTS, YO	OUTH WELFA	ARE & CULTU	RE contd
Sl. No.	Head	,	ŕ	Total Grant	Actual Expenditure	Excess (+) Savings (-) (₹ in lakhs)
		Technical Education	ı			(\ III Iakiis)
	00	Direction and Admini				
(41)		Direction and Admini				
(11)	03	O	432.80	432.80	360.74	(-)72.06
	105	Polytechnics				
(42)		General Polytechnic				
		0	12,742.13			
		S	140.00	12,882.13	11,534.75	(-)1,347.38
		Sports and Youth Se	ervices			
	00					
(43)		Direction and Admini				
(43)	01	Centrally Sponsored S		52.50	21.52	()20 00
		0	52.50	52.50	21.52	(-)30.98
(44)	03	Sports Directorate				
()	03	O Sports Birectorate	1,026.00			
		S	201.17	1,235.35	1,027.57	(-)207.78
		R	8.18	1,200.00	1,027.67	()=07170
		Augmentation in pro	ovision throug	gh re-appropria	ation by ₹ 1.6	8 lakh on 26
		September 2022 and	-			
		fund for honorarium,				-
(45)	05	Grant to Youth Welfa				
		О	78.56	78.56	62.14	(-)16.42
(46)	00	Financial Assistance t	to Vuvo Dol			
(40)	09	O Tilialiciai Assistance (35.00	35.00	20.73	(-)14.27
		O	33.00	33.00	20.73	(-)14.27
(47)	10	Budget arrangement f Kumbh Mela	or PRD Self-S	Servicemen pos	ted at various el	ections and
		O	18.00	18.00	4.18	(-)13.82
						. ,
(48)	11	State and National Yo				
		O	20.00			
		~	-0	520.00	93.31	(-)426.69
		S	500.00			

	ant No. 11 EDUCATION Head		ΓΗ WELFA otal Grant	ARE & CULTU Actual Expenditure	RE contd Excess (+) Savings (-) (₹ in lakhs)
(49)	22 Mahila Mangal Dal	/Youth Mangal Dal			(m lakiis)
. ,	O	500.00			
			313.80	144.76	(-)169.04
	R	(-)186.20			
	Reduction in provis 2023 was due to say		_	•	on 10 March
	104 Sports and Games				
(50)	10 Award to Sportsmen	n winning in Nation	al Competit	tion	
,	O	300.00	iai competi		
			209.08	209.02	(-)0.06
	R	(-)90.92			,
	Reduction in provis 2022 and ₹ 20.92 lathan salary.				
(51)	12 Non-recurrent grant associations for pur games	• .			•
	O	50.00	50.00	20.87	(-)29.13
(52)	15 Organising Training	Centers			
(-)	O O	20.00	20.00	11.37	(-)8.63
(53)	22 Financial Assistanc	e to regional sports	association	and clubs	
()	O	10.00	10.00	4.09	(-)5.91
					()
(54)	29 Scholarships to pro	mising players			
		500.00	500.00	413.74	(-)86.26
(55)	30 Pandit Nain Singh S		_		
	O	63.00	63.00	16.66	(-)46.34
(56)	22 Pid 1 G	G 11			
(56)	32 Pithoragarh Sports	C	104.05	02.25	()101.70
	O	194.95	194.95	93.25	(-)101.70
(57)	35 Rural sports and he	ealth promotion plan	1		
	J	000.00	580.00	179.20	(-)400.80
	R	(-)20.00	200.00	1/9.20	(-)+00.00
	Reduction in provise 2023 was due to say	sion through re-app	_	*	on 29 March

	ant No. 11 EDUCATION, SPOF Head		H WELFA	ARE & CULTU Actual Expenditure	RE contd Excess (+) Savings (-) (₹ in lakhs)
	2205 Art and Culture				(\)
(58)	 00 001 Direction and Administration 03 Directorate of Cultural Affa O 85 		818.37	670.46	(-)147.91
	R (-Reduction in provision thr 2023 was due to saving in o		opriation	by ₹ 3.60 lakh	
(59)	101 Fine Arts Education 03 Bhatkhande Hindustani Mus O 3	sic College 01.73	301.73	234.56	(-)67.17
(60)	102 Promotion of Arts and Cultu 03 Grant to Autonomous Bodie O		50.00	35.27	(-)14.73
(61)	04 Late Govind Vallabh Pant I O	nstitute of Fo 19.09	lk Art 19.09	3.76	(-)15.33
(62)	06 Establishment of Literary A O	rts Council 20.00	20.00	9.18	(-)10.82
(63)	08 Establishment of Rangmand O	al 20.00	20.00	12.24	(-)7.76
(64)	09 Monthly pension to elderly O	artists writers 65.00	65.00	47.03	(-)17.97
(65)	12 Memorial O	18.50	18.50	9.33	(-)9.17
(66)	13 Operations of Uday Shanka O	r's dance acad 26.41	lemy 26.41	7.99	(-)18.42
(67)	35 Financial Assistance for the fairs	organization	of Fair tr	aditional societie	s and other
	O 1	00.00	100.00	39.35	(-)60.65
(68)	41 Maintenance and renovation ancient temples and temples		ges and re	igious places of	the state,
	O	50.00	50.00	12.35	(-)37.65

GI Sl. No.	rant No. 11 EDUCATION, S Head		JTH WELFA Total Grant	ARE & CULTU Actual Expenditure	RE contd Excess (+) Savings (-) (₹ in lakhs)
(69)	44 Annual maintenance/o ₁	peration of Del	radun Himal	avan Cultural Ca	
(0))	O O	85.00	85.00	15.53	(-)69.47
(70)	48 Maintenance/operation	of Nehru Heri 8.01	tage Center		
	R	1.60	9.61	0.94	(-)8.67
	Augmentation in provi 2023 was due to requir	sion through re			
(71)	49 Operating the Art Gallo	ery 13.00			
	R	2.00	15.00	7.41	(-)7.59
	Augmentation in provi 2023 was due to requir	sion through re		-	
(72)	95 State Share in Centrally O	y Sponsored So 200.00	200.00	15.00	(-)185.00
(73)	103 Archaeology 03 Archeological Establish O	hment 329.09	329.09	176.69	(-)152.40
(74)	104 Archives 03 State Records				
	O	235.04	235.04	135.07	(-)99.97
(75)	105 Public Libraries 03 Central State Library O	294.65	294.65	226.96	(-)67.69
(76)	107 Museums 03 Establishment Expense O	es 149.71	149.71	114.83	(-)34.88
	Paggang for final gavin	na under the e	hove bases t	nove not been in	timated (June

Reasons for final saving under the above heads have not been intimated (June 2023).

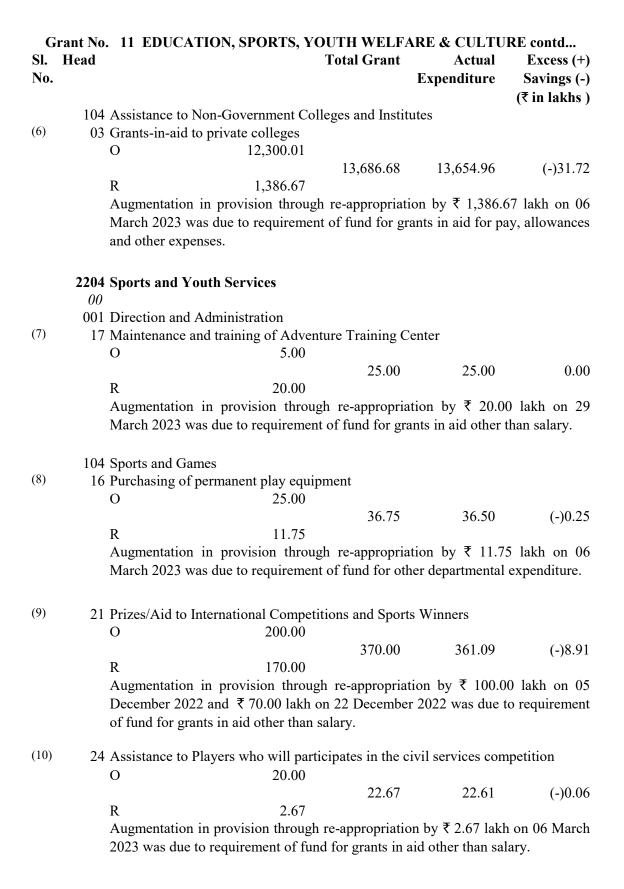
G	rant No	o. 11 EDUCATION, SPORTS, YOUTH WE	LFARE & CULTI	JRE contd
Sl.	Head	Total Gra	nt Actual	Excess (+)
No.			Expenditure	Savings (-)
				(₹ in lakhs)
	(v)	Instances where the entire provision remained	ın-utilized:	
	2202	2 General Education		
		l Elementary Education		
		2 National Programme of Mid Day Meals in Sch	ools	
(1)	03	3 Reinforcement of Mid-day Meal Scheme		
		O 10.00 10.		(-)10.00
		During 2021-22 also, entire provision under the	e above head remain	ned un-utilised.
	02	2 Secondary Education		
	004	4 Research and Training		
(2)	95	5 State Share in Centrally Sponsored Scheme		
			10 0.00	(-)8.10
		During 2021-22 also, entire provision under the	e above head remain	ned un-utilised.
	107	7 Scholarships		
(3)		5 Sports Scholarship		
. ,	10		50 0.00	(-)6.50
		During 2021-22 also, entire provision under the		* *
	100	9 Government Secondary Schools		
(4)		2 Laptop/mobile distribution to poor meritorious	students	
()	22	O 50.00 50.		(-)50.00
		30.00	0.00	()30.00
	03	3 University and Higher Education		
		2 Assistance to Universities		
(5)	01	1 Centrally Sponsored Scheme		
		O 1,000.00 1,000.	0.00	(-)1,000.00
(6)	09	9 Establishment of National Law University		
		O 50.00 50.	0.00	(-)50.00
		During 2018-19 to 2021-22 also, entire provisi un-utilised.	on under the above	head remained
(7)	15	5 IT Academy & Center of Excellence		
(,)	13	O 500.00 500.	0.00	(-)500.00
				` '
(0)		3 Government Colleges and Institutes	• •,•	
(8)	16	6 Education through Edusat in State Colleges/Ur		()50.00
		O 50.00 50.		(-)50.00
		During 2021-22 also, entire provision under the	t above nead remain	nea un-unnsea.

G Sl. No.	rant No. 11 EDUCATION, SPORTS, YOUTH WELFARE & CULTURE contd Head Total Grant Actual Excess (+) Expenditure Savings (-) (₹ in lakhs)
(9)	18 Mukhaya Mantri Navachar Yojana O 25.00 25.00 0.00 (-)25.00
(10)	21 Bhakta Darshan Singh Award Distribution O 5.00 5.00 0.00 (-)5.00
(11)	23 Research and development work O 10.00 10.00 0.00 (-)10.00
(12)	104 Assistance to Non-Government Colleges and Institutes 08 E-Library at Uttarakhand Sanskrit Academy O 50.00 50.00 0.00 (-)50.00
(13)	 105 Faculty Development Programme 04 Honorarium to members etc. for committee established for Admission procedure regulation and fee fixation of institution aided private professional residing in O 201.00
	39.00 0.00 (-)39.00 R (-)162.00 Reduction in provision through re-appropriation by ₹ 162.00 lakh on 10 February 2023 was due to saving in grants in aid other than salary. During 2020-21 and 2021-22 also, entire provision under the above head remained un-utilised
(14)	2203 Technical Education 00 105 Polytechnics 01 Centrally Sponsored Scheme O 1,140.00 1,140.00 0.00 (-)1,140.00 During 2021-22 also entire provision under the above head remained un-utilised.
(15)	95 State Share in Centrally Sponsored Scheme O 11.00 11.00 0.00 (-)11.00
(16)	2204 Sports and Youth Services 00 104 Sports and Games 36 Establishment of Sports Academy in private areas O 100.00 R (-)100.00 Reduction in provision through re-appropriation by ₹ 100.00 lakh on 05 December 2022 was due to saving in grants in aid other than salary.

G Sl. No.	rant No Head	. 11 EDUCATION, SPORTS,	YOUTH WELFA Total Grant	ARE & CULTU Actual Expenditure	Excess (+) Savings (-)
	2205	Art and Culture			(₹ in lakhs)
(17)		Promotion of Arts and Culture Establishment of Lalit Kala and S O 5.00 During 2021-22 also, entire provi	5.00	0.00	(-)5.00
(18)	34	Financial Assistance to the State's O 10.00	-	lents for Religiou 0.00	(-)10.00
(19)	36	Audio and video documentation of 6.00		nensions of cultur 0.00	re (-)6.00
(20)	43	Rajyotsava (Conducting of state to 25.00		et contest) 0.00	(-)25.00
(21)	47	Grant to shrine board O 1,000.00	1,000.00	0.00	(-)1,000.00
(22)		Public Libraries State Share in Centrally Sponsore O 300.00 Reasons for non-utilisation of endeen intimated (June 2023).	300.00	0.00	(-)300.00 neads have not
	(vi)	Excess occurred under the follow	ing heads:		
(1)	<i>01</i> 101	General Education Elementary Education Government Primary Schools Free shoe and bag arrangement for 2,500.00		classes one to eig 2,542.77	ht (-)110.23
		R 153.00 Augmentation in provision thro February 2023 was due to requir	ugh re-appropria	tion by ₹ 153.0	00 lakh on 08

G	Grant No. 11 EDUCATION, SPORTS, YOUTH WELFARE & CULTURE contd					
Sl.	Head	Total Grant	Actual	Excess (+)		
No.			Expenditure	Savings (-)		
			•	(₹ in lakhs)		
	02 Secondary Education			(
	101 Inspection					
(2)	04 Establishement of Education Of	ficer's offices at bl	ock level			
	O 4,154.7	6				
		4,450.56	4,230.32	(-)220.24		
	R 295.8					
	Augmentation in provision the		•			
	February 2023 and ₹ 286.00 lal		023 was due to r	equirement of		
	fund for pay and travelling allow	vance.				
	108 Examinations					
(3)	04 Establishment of Secondary Ed	ucation Council				
	O 1,039.5	6				
		1,091.56	1,041.62	(-)49.94		
	R 52.0					
	Augmentation in provision thr	•	•	0 lakh on 27		
	February 2023 was due to require	rement of fund for	pay.			
	110 Assistance to Non-Govt. Second	lary Schools				
(4)	03 Grants to Non-Government second	ondary schools				
	O 50,000.0	0				
		56,899.00	56,556.09	(-)342.91		
	R 6,899.0	0				
	Augmentation in provision thro	ough re-appropriat	ion by ₹ 6,899.0	00 lakh on 27		
	February 2023 was due to re	equirement of fun	d for grants in	aid for pay,		
	allowances and other expenses.					
	03 University and Higher Educatio	n				
	102 Assistance to Universities					
(5)	07 State Open University					
	O 1,300.0	0				
		1,436.30	1,436.30	0.00		
	R 136.3	0				
	Augmentation in provision thr	ough re-appropria	tion by ₹ 136.3	0 lakh on 29		
	March 2023 was due to requirer	nent of fund for gr	ants in aid for pa	y, allowances		
	1 .1					

and other expenses.



G	rant No.	11 EDUCATION, SPORTS, YOUTH WELF.	ARE & CULTU	RE contd
Sl.	Head	Total Grant	Actual	Excess (+)
No.			Expenditure	Savings (-)
				(₹ in lakhs)

Capital:

Voted-

- (vii) Out of final saving of ₹ 10,758.96 lakh, no amount could be anticipated for surrender.
- (viii) In view of final saving of ₹ 10,758.96 lakh, supplementary grant of ₹ 4,356.46 lakh obtained in December 2022 proved unnecessary.
- (ix) There was a persistent saving under the Capital Voted Section of the grant for last five years as under-

			(₹ in lakhs)
Year	Budget	Expenditure	Savings
	Provision		
2017-18	27,714.26	16,517.37	11,196.89
2018-19	29,793.39	14,279.43	15,513.96
2019-20	44,723.43	25,791.14	18,932.29
2020-21	42,421.28	35,253.08	7,168.20
2021-22	58,778.64	30,714.75	28,063.89

(x) Saving occurred under the following heads:

4202 Capital Outlay on Education, Sports, Art and Culture

01 General Education

	202 Secondary Educa	tion			
(1)	01 Centrally Sponsor	red Scheme			
	O	13,000.01	13,000.01	9,625.40	(-)3,374.61
(2)	16 Construction of R	Rajiv Gandhi Navoo	daya school build	ings	
	O	200.00	200.00	72.67	(-)127.33
(3)	18 Construction of L	ibrary buildings			
	O	100.00	100.00	48.10	(-)51.90
(4)	30 Construction of n	nodel schools build	ing		
	O	500.00	500.00	434.05	(-)65.95
(5)	95 State Share in Ce	ntrally Sponsored S	Scheme		
	O	1,315.00	1,315.00	1,000.00	(-)315.00
	203 University and H	igher Education			
(6)	01 Centrally Sponsor	•			
	0	2,500.00	2,500.00	1,710.90	(-)789.10
(7)	13 Operationlization	of self financed B	ED Classes on So	ociety mode	
	O	120.00	120.00	93.53	(-)26.47

Grant Sl. Hea No.	t No. 11 EDUCATION, S ad		H WELFA al Grant	ARE & CULTU Actual Expenditure	RE contd Excess (+) Savings (-) (₹ in lakhs)
(8)	14 Kumaon University				()
, ,	0	200.00			
	S	200.00	108.33	108.33	0.00
	R	(-)91.67	100.55	100.55	0.00
	Reduction in provision	* *	nriation b	v ₹ 91 67 lakh o	n 22 February
	2023 was due to saving		-	•	11 22 1 001 441 9
(9)	15 Doon University				
())	O Onliversity	500.00			
	O	300.00	200.00	62.62	()227.27
	D	()200 00	300.00	62.63	(-)237.37
	R	(-)200.00		- ₹ 2 00 00 1-1-1	22 F -1
	Reduction in provision 2023 was due to saving				on 22 February
(10)	27 Establishment of skill d	levelopment cente	er in schoo	ols under the new	education
	policy				
	O	0.00			
			100.00	25.83	(-)74.17
	S	100.00			
(11)	95 State Share in Centrally	Sponsored Sche	me		
	O	440.00	440.00	190.10	(-)249.90
	02 Technical Education 104 Polytechnics				
(12)	16 Purchase of Land/ Cons		•	•	
	O	1,600.00	1,600.00	1,144.35	(-)455.65
(13)	105 Engineering/Technical 06 Pant College of Techno	ology Pantnagar		440.04	(),,,,,,,,,,,,,,,,,,,,,,,,,,,,,,,,,,,,,
	O	300.00	300.00	149.91	(-)150.09
(14)	03 Sports and Youth Service102 Sports Stadium15 Mini Stadium in rural aO		onstruction	1	
	O	*	1,169.89	1,162.50	()7.20
	R	(-)330.11	1,107.09	1,102.30	(-)7.39
		* /	onrightion 1	by ₹ 57.40 1cl-k	on 28 March
	Reduction in provision 2023, ₹ 246.53 lakh on due to saving in major v	29 March 2023	_	•	

G Sl. No.	rant No Head	. 11 EDUCATION, SP		H WELFA al Grant	ARE & CULTU Actual Expenditure	RE contd Excess (+) Savings (-) (₹ in lakhs)
	04	Art and Culture				,
	106	Museums				
(15)	03	Construction of Museum	related building	g		
		O	300.00	300.00	31.09	(-)268.91
(16)	04	Construction of Statues of	of Great Persona	ılities/Men	norial building	
()	0.	O	150.00	150.00	98.35	(-)51.65
						()= ==
	800	Other Expenditure				
(17)	03	Construction of Cultural				
		0	300.00	300.00	189.80	(-)110.20
		Reasons for final saving 2023).	g under the above	ve heads h	nave not been in	ntimated (June
	(xi)	Instances where the entir	e provision rem	ained un-u	tilized:	
	4202	Capital Outlay on Educ	cation, Sports,	Art and C	ulture	
		General Education	, F , .			
		Secondary Education				
(1)		Construction of building	for district educ	cation and	training instituti	ons
		0	50.00	50.00	0.00	(-)50.00
		During 2021-22 also, ent	ire provision un	der the abo	ove head remain	ed un-utilised.
(2)	25	Purchase of land for cons	struction of Ken	driva Vidy	valavas	
(-)	23	O	500.00	500.00	0.00	(-)500.00
		During 2021-22 also, ent				` '
		6 	1			
(3)	29	Construction of buildings	s for Raiiv Gand	lhi Abhina	v Residential Sc	chools
` ′		0	100.00	100.00	0.00	(-)100.00
						,
(4)	31	Construction of Sainik So	chool Jakholi			
		0	300.00	300.00	0.00	(-)300.00
		During 2021-22 also, ent	ire provision un	der the abo	ove head remain	ed un-utilised.
(5)	- -	D 111	TT 11		1 1 2 4 4 4 4	15 '
(5)	32	Building construction of				
		O Duning 2017 19 to 2021	500.00	500.00	0.00	(-)500.00
		During 2017-18 to 2021-un-utilised.	·22 aiso, entire p	orovision u	muer the above	nead remained

Gi Sl. No.	rant No. 11 EDUCATION, SPORTS, YOUTH WELFARE & CULTURE contd Head Total Grant Actual Excess (+) Expenditure Savings (-) (₹ in lakhs)
(6)	33 National New Education Policy, 2020
(0)	O 100.00 100.00 0.00 (-)100.00
(7)	34 Operation of schools affiliated to Sainik School Society O 200.00 200.00 0.00 (-)200.00
(8)	35 Girls hostel construction
(0)	O 100.00 100.00 0.00 (-)100.00
(9)	36 State Council of Educational Research and Training Building Construction
(-)	O 397.00 397.00 0.00 (-)397.00
	0 397.00 397.00 0.00 (-)397.00
(10)	203 University and Higher Education 17 Open University O 500.00
	100.00 0.00 (-)100.00
	R (-)400.00 (-)100.00
	Reduction in provision through re-appropriation by ₹ 400.00 lakh on 22 February 2023 was due to saving in grants in aid for capital asset.
(11)	19 National Law University
()	O 500.00
	$0.00 \qquad 0.00 \qquad 0.00$
	R (-)500.00
	Reduction in provision through re-appropriation by ₹ 500.00 lakh on 22
	February 2023 was due to saving in grants in aid for capital asset. During 2016-17 to 2021-22 also, entire provision under the above head remained un-utilised.
(12)	205 Languages Development 04 Construction of Building for Basha Sansthan And Hindi Academy O 200.00 200.00 0.00 (-)200.00
	O 200.00 200.00 0.00 (-)200.00
(13)	08 Construction of Building of Government Sanskrit Model Residential School O 50.00 50.00 0.00 (-)50.00
	During 2019-20 to 2021-22 also, entire provision under the above head remained un-utilised.
	600 General
(14)	02 Construction of NCC Training Academy O 500.00 500.00 0.00 (-)500.00

G Sl. No.	rant No. 11 EDUCATION, SPORTS, YOUTH WELFARE & CULTURE contd Head Total Grant Actual Excess (+) Expenditure Savings (-) (₹ in lakhs)
(15)	 02 Technical Education 104 Polytechnics 01 Centrally Sponsored Scheme O 282.54 282.54 0.00 (-)282.54 During 2020-21 and 2021-22 also, entire provision under the above head remained un-utilised.
(16)	105 Engineering/Technical Colleges and Institutes 10 Engineering College, Tanakpur O 100.00 100.00 0.00 (-)100.00 During 2019-20 to 2021-22 also, entire provision under the above head remained un-utilised.
(17)	12 Pithoragarh Border Institute of Technology O 50.00 50.00 0.00 (-)50.00 During 2020-21 and 2021-22 also, entire provision under the above head remained un-utilised.
(18)	 03 Sports and Youth Services 102 Sports Stadium 22 Establishment of Trepan Singh Negi, State Youth Development Centre O 15.00 0.00 0.00 0.00
	R (-)15.00 Reduction in provision through re-appropriation by ₹ 15.00 lakh on 18 November 2022 was due to saving in major works. During 2020-21 and 2021-22 also, entire provision under the above head remained un-utilised.
(19)	28 Grant to Nehru Institute of Mountaineering O 50.00 0.00 0.00 0.00 R (-)50.00 Reduction in provision through re-appropriation by ₹ 50.00 lakh on 22 November 2022 was due to saving in major works.
(20)	 04 Art and Culture 106 Museums 01 Centrally Sponsored Scheme O 244.19 244.19 0.00 (-)244.19 During 2021-22 also, entire provision under the above head remained un-utilised.

G Sl. No.		. 11 EDUCATION, SPORTS, YO	OUTH WELFA Total Grant	ARE & CULTU Actual Expenditure	URE contd Excess (+) Savings (-) (₹ in lakhs)
(21)	95	State Share in Centrally Sponsored S	Scheme		(()
		O 91.53	91.53	0.00	(-)91.53
		Reasons for non-utilisation of entire been intimated (June 2023).	e provision ur	nder the above h	neads have not
	(xii)	Excess occurred under the following	g heads:		
	4202	Capital Outlay on Education, Spo	rts. Art and C	'ulture	
		General Education	rts, mr and C	ultuic	
		University and Higher Education			
(1)		Completion of the work of Under co	nstruction buil	lding/new buildi	ng of Certain
		State Colleges		8	8
		O 2,000.00			
		S 300.00	3,491.67	3,491.67	0.00
		R 1,191.67	,	,	
		Augmentation in provision through	re-appropriat	ion by ₹ 1,191.	67 lakh on 22
		February 2023 was due to requirement	ent of fund for	major works.	
		~			
		Sports and Youth Services			
(2)		Sports Stadium			
(2)	09	Construction of infrastructure			
		O 150.00	192.53	192.53	0.00
		R 42.53	192.33	192.33	0.00
		Augmentation in provision throug	h re-annronria	ution by ₹ 42.5	3 lakh on 03
		March 2023 was due to requirement			J lakii oli oj
		maren 2023 was due to requirement	01 10110 101 111	gor worms.	
(3)	13	Construction of building for Dehrad	un sports colle	ge	
		O 200.00			
			250.44	250.44	0.00
		R 50.44			
		Augmentation in provision throug March 2023 was due to requirement			4 lakh on 03
(4)	16	Construction of Outdoor Field, indo O 450.00	or hall and a m	nini stadium/ope	n gym
			664.60	638.42	(-)26.18
		R 214.60			
		Augmentation in provision through	n re-appropria	tion by ₹ 188.4	12 lakh on 29
		March 2023 and ₹ 26.18 lakh on 31 for major works.	March 2023 v	vas due to requir	rement of fund

Grant No. 11 EDUCATION, SPORTS, YOUTH WELFARE & CULTURE co	ncld.
--	-------

Sl.	Head	Total Grant	Actual	Excess (+)
No.		Expe	nditure	Savings (-)
				(₹ in lakhs)

(5) 18 Planned special assistance

O 0.01

50.01 50.00 (-)0.01

197.91

0.00

R 50.00

Augmentation in provision through re-appropriation by ₹ 50.00 lakh on 22 November 2022 was due to requirement of fund for major works.

800 Other Expenditure

(6) 03 Construction maintenance of Adventure Training Center in Kaudiyala and Gulbarbhoj

O 10.00 S 57.40 197.91

R 130.51

Augmentation in provision through re-appropriation by ₹ 15.00 lakh on 18 November 2022, ₹ 57.40 lakh on 28 March 2023 and ₹ 58.11 lakh on 29 March 2023 was due to requirement of fund for major works.

Grant No. 12 MEDICAL, HEALTH & FAMILY WELFARE

Major Heads Total Grant Actual Excess (+)

Expenditure Saving (-)

(₹ in thousands)

Revenue:

2210 Medical and Public Health

2211 Family Welfare

Voted-

Original 36,09,08,96

40,31,93,40 34,88,09,45 (-)5,43,83,95

Supplementary 4,22,84,44

Amount surrendered during the year (March 2023)

Capital:

4210 Capital Outlay on Medical and Public Health

4211 Capital Outlay on Family Welfare

Voted-

Original 3,85,07,42

3,95,07,42 2,98,37,44 (-)96,69,98

Supplementary 10,00,00

Amount surrendered during the year (March 2023)

The expenditure under Capital Voted section of the grant includes ₹ 86,87 thousand spent out of advance from the Contingency fund in previous years which have been recouped during the financial year 2022-23.

NOTES AND COMMENTS

Revenue:

Voted-

- (i) Out of final saving of ₹ 54,383.95 lakh, no amount could be anticipated for surrender.
- (ii) In view of final saving of ₹ 54,383.95 lakh, supplementary grant of ₹ 42,284.44 lakh obtained in December 2022 proved unnecessary.
- (iii) There was a persistent saving under the Revenue Voted Section of the grant for last five years as under-

		(₹ in lakhs)
Year	Budget	Expenditure	Savings
	Provision		
2017-18	1,95,133.60	1,44,115.60	51,018.00
2018-19	2,22,290.42	1,72,645.40	49,645.02
2019-20	2,30,224.31	1,78,243.01	51,981.30
2020-21	2,38,341.58	2,09,904.32	28,437.26
2021-22	3,19,846.44	2,47,475.50	72,370.94

	Gr	ant No.	12 MEDIO	CAL, HEALTI	I & FAMILY	WELFARE coi	ntd
Sl. No.	Head	anc 1 (0)		C. 12, 112/11/11	Total Grant	Actual Expenditure	Excess (+) Savings (-) (₹ in lakhs)
	(iv)	Saving o	occurred und	ler the following	g heads:		((III IIIIIII)
	2210	Medica	l and Public	e Health			
				ces-Allopathy			
		_	l and Dispen				
(1)	03	Establis O	hment of Al	lopathic Hospita 37,611.51	als and Dispens	saries	
		S		30.00	37,599.01	33,599.38	(-)3,999.63
		R		(-)42.50			
		Februar Reduction	y 2023 was on in provis	due to require ion through re-	ement of fund appropriation b	for medicine a by ₹ 542.50 lakh hment expenditu	nd chemicals. on 03 March
(2)	10		hment of ho	spital at High C	ourt		
		O		74.00	90.00	63.73	(-)26.27
		R		16.00	90.00	03.73	(-)20.27
		Augmen		rovision throug		tion by ₹ 16.0 pay and dearness	
(3)	11	Establis	shment of Bl	ood Bank			
,		O		320.50	320.50	263.42	(-)57.08
(4)	14	Establis	shment of R.	Allopathic Clin	ic at Vidhan Sa	ıbha	
		O		127.25	127.25	110.15	(-)17.10
(5)	15	Budget a	•	s for working c	linics under the	Medical Manag	gement
		O		4,000.00	4,000.00	3,585.00	(-)415.00
(6)	16		shment of Go New Delhi	overnment Allop	oathic Clinic At	Secretariat and	Uttarakhand
		0		137.70	137.70	122.63	(-)15.07

R 50.00 Augmentation in provision through re-appropriation by ₹ 50.00 lakh on 03 March 2023 was due to requirement of fund for remuneration.

4,314.51

3,606.81

(-)707.70

18 Establishment of offices of Chief Medical Officers

3,234.51 1,030.00

(7)

O

 \mathbf{S}

Grant No. 12 MEDICAL, HEALTH & FAMILY WELFARE contd... Sl. Head **Total Grant** Actual Excess (+) No. **Expenditure** Savings (-) (₹ in lakhs) (8) 23 Establishment of Gandhi Shatabdi Eye Hospital O 815.50 315.50 152.30 (-)163.20(-)500.00R Reduction in provision through re-appropriation by ₹ 500.00 lakh on 28 February 2023 was due to saving in medicine and chemicals. (9) 24 Establishment of Uttarakhand Medical Services Selection Board 442.80 460.73 327.47 (-)133.26R 17.93 Augmentation in provision through re-appropriation by ₹ 16.00 lakh on 16 February 2023 and ₹ 1.93 lakh on 25 March 2023 was due to requirement of fund for pay and dearness allowance. (10)25 Disposal of biomedical waste in hospitals O 250.00 250.00 204.41 (-)45.59(11)97 External Aided Projects 20,000.00 20,000.00 O 16,283.00 (-)3,717.00200 Other Health Schemes (12)01 Centrally Sponsored Schemes O 176.81 176.81 138.58 (-)38.23(13)03 Prevention of blindness in the state (State-funded) 994.50 994.50 O 846.51 (-)147.99(14)05 Mental medical authority O 101.00 158.37 80.43 (-)77.94R 57.37 Augmentation in provision through re-appropriation by ₹ 57.37 lakh on 14 November 2022 was due to requirement of fund for other departmental expenditure. 800 Other Expenditure (15)06 Budget arrangements for various fairs / pilgrimage routes / Kailash Mansarovar Yatra and Voluntary Institutions \mathbf{O} 211.51 211.51 106.41 (-)105.10

	Grant No. 12 MEDICAL, HEALTH & FAMILY WELFARE contd				
Sl.	Head	,	Total Grant	Actual	Excess (+)
No.				Expenditure	Savings (-) (₹ in lakhs)
	02 Urhan	Health Services-Other syst	tems of Medicine		(m mms)
	101 Ayurv	-	iems of meaneme		
(16)	08 Ayurv				
(-)	O	20,901.10			
	0	20,501.10	21,015.05	18,726.15	(-)2,288.90
	S	113.95	_1,010.00	10,720110	()=,=0000
(17)		Share in Centrally Sponsore			() -
	O	250.00	250.00	223.94	(-)26.06
	102 Homeo	opathy			
(18)		ion and administration			
	0	203.89			
			194.35	174.10	(-)20.25
	R	(-)9.54			
	Reduc	tion in provision through	re-appropriation	by ₹ 9.54 lakh	on 22 March
		was due to saving in various	* * *	•	
		Health Services-Allopathy			
		Sub-centres			
(19)		ishment of Pharmacists in r	emote areas sub	centre	
	O	6,234.75			
		40.00	6,274.75	5,601.47	(-)673.28
	R	40.00		1 = 100	0 1 11 20
	-	entation in provision thro		•	
		2023 and ₹ 30.00 lakh on		_	rement of fund
	for me	edical reimbursement and ut	ility oili paymen	ι.	
	103 Primar	ry Health Centres			
(20)		ishment of Primary Health	Centres		
	O	13,740.02			
		,	13,815.02	12,136.52	(-)1,678.50
	R	75.00			
	Augme	entation in provision thro	ugh re-appropria	ntion by ₹ 75.0	0 lakh on 31
	Augus	at 2022 was due to requirem	ent of fund for ut	tility bill paymen	ıt.
	104 C	'- II 1/1 C			
(21)		nunity Health Centres	141. (
(21)		ishment of Community Hea	ith Centres		
	O S	16,713.02	17 112 02	14 075 15	()2 227 97
		125.00	17,113.02	14,875.15	(-)2,237.87
	R Augme	275.00 entation in provision through	uch re convenie	tion by ₹ 100 0	10 lakh an 21
	-	entation in provision through			
	_	et 2022 and ₹ 175.00 lakh		23 was due to I	equirement of
	Tuna 10	or remuneration and utility	om payment.		

Grant No. 12 MEDICAL, HEALTH & FAMILY WELFARE contd... Sl. Head **Total Grant** Actual Excess (+) No. **Expenditure** Savings (-) (₹ in lakhs) 110 Hospitals and Dispensaries (22)01 Centrally Sponsored Scheme 77,178.00 88,178.00 77,266.00 (-)10,912.00S 11,000.00 (23)95 State share in Centrally Sponsored Scheme 14,187.00 20,187.00 13,353.74 (-)6,833.26S 6,000.00 800 Other Expenditure (24) 01 Centrally Sponsored Scheme 127.25 127.25 91.15 (-)36.1005 Medical Education Training and Research 105 Allopathy (25)04 Medical College O 41,317.80 43,288.99 36,610.73 (-)6,678.26S 1,971.19 (26)05 Nursing and Paramedical Education O 2,246.11 2,408.25 1,698.27 (-)709.98S 162.14 (27) 09 Directorate of Medical Education O 230.52 358.62 285.54 (-)73.08S 128.10 06 Public Health 003 Training (28)03 Divisional Health and Family Welfare Training Centre 452.75

467.75 327.78 (-)139.97R 15.00 Augmentation in provision through re-appropriation by ₹ 15.00 lakh on 01 December 2022 was due to requirement of fund for remuneration, equipment, machine and accessories.

O

Grant No. 12 MEDICAL, HEALTH & FAMILY WELFARE contd...

Sl. No.	Head	Total Grant	Actual Expenditure	Excess (+) Savings (-) (₹ in lakhs)
	101 Prevention and Control of disea	ses		(22 27
(29)	01 Centrally Sponsored Scheme			
	O 89.7	89.78	68.81	(-)20.97
(30)	06 Establishment of Leprosy Hosp	ital		
	O 946.5	51		
	S 41.2		816.28	(-)176.43
	R 5.0			
	Augmentation in provision thro 2023 was due to requirement of			n on 28 March
(31)	08 For State AIDS and Blood Tran	,	State share)	
	O 90.0	90.00	30.00	(-)60.00
(32)	13 Treatment of a patients sufferin	g from rare disease		
	O 100.0	-	10.90	(-)89.10
(33)	99 Organizing Various Health Programme by State Government on basis of P Private Partnership (PPP)			
	O 4,000.0	00		
		2,100.00	852.59	(-)1,247.41
	R (-)1,900.0	00		
	Reduction in provision through 2023 was due to saving in grant			h on 29 March
	800 Other expenditure			
(34)	07 Operation and maintenance of v	ehicles		
	O 150.0	150.00	117.24	(-)32.76
	2211 Family Welfare <i>00</i>			
	001 Direction and Administration			
(35)	01 Centrally Sponsored Scheme			
(55)	O 781.5	(2		
	701.5	1,531.52	790.13	(-)741.39
	S 750.0		770.13	(), 11.35
	003 Training			
(36)	01 Centrally Sponsored Scheme			
	O 367.5	367.50	274.13	(-)93.37

Sl. No.	Grant Mead	lo. 12 MI	EDICAL, HEALT	H & FAMILY Total Grant	WELFARE con Actual Expenditure	Excess (+) Savings (-) (₹ in lakhs)
(37)		•	Telfare Services ored Scheme 11,570.00 3,955.00	15,525.00	11,952.84	(-)3,572.16
(38)	01 Cent O	rally Spons	Velfare Services ored Scheme 405.76 al saving under the	405.76	363.87	(-)41.89
	2023	3).	the entire provision			itimated (June
(1)	01 Urbo 200 Othe 08 Con O Duri	an Health So er Health Sc solidation o	ablic Health ervices-Allopathy hemes f birth and death re 15.01 to 2021-22 also, en	15.01	0.00	(-)15.01 head remained
(2)		er Expenditu urement Co	ore prporation under He 100.00	-		()27.62
	Nov	ember 2022	(-)72.37 provision through 2 and ₹ 15.00 lakh atal expenditure.		•	
(3)	105 Allo 03 Edu O	pathy cation	ion, Training and F 50.01 also, entire provisi	50.01	0.00 ove head remain	(-)50.01 ed un-utilised.
(4)	101 Prev		Control of diseases Scheme for Matern 1,489.95	nity in the State 1,489.95	0.00	(-)1,489.95

Sl. No.	Gra Head	ant No. 12 MEDIC		FAMILY al Grant	WELFARE con Actual Expenditure	Excess (+) Savings (-) (₹ in lakhs)
(5)	95	Prevention of Food A State Share in Centra O		eme 91.49	0.00	(-)91.49
(6)	800 (Other expenditure Centrally Sponsored S O During 2017-18 to 20 un-utilised.	Scheme 800.10	800.10 provision u	0.00 ander the above	(-)800.10 head remained
(7)	17 1	Establishment of PMIOOR R Reduction in provision 2022 was due to saving Incentive amount to it OO	400.00 (-)300.00 on through re-approng in grants in aid of	100.00 opriation bother than s	salary.	(-)100.00 on 31 August (-)10.00
	(vi)	Reasons for non-utilibeen intimated (June Excess occurred unde	2023). er the following hea		nder the above h	neads have not
(1)	01 200 07 1	Wedical and Public Urban Health Service Other Health Scheme Establishment of Stat O R Augmentation in prov	es-Allopathy es e Mental Health In 319.00 6.00 vision through re-a	325.00	330.23 on by ₹ 6.00 lakl	(+)5.23 h on 25 March

Grant No. 12 MEDICAL, HEALTH & FAMILY WELFARE contd...

Sl. Head Total Grant Actual Excess (+)
No. Expenditure Savings (-)
(₹ in lakhs)

06 Public Health

- 101 Prevention and Control of diseases
- (2) 12 Establishment of Appellate Tribunal under the Food Safety Standards Act

O 72.85 126.45 83.70 (-)42.75 R 53.60

Augmentation in provision through re-appropriation by ₹ 22.00 lakh on 07 November 2022 and ₹ 31.60 lakh on 02 March 2023 was due to requirement of fund for pay, dearness allowance and other allowances.

800 Other expenditure

(3) 11 Extra honorarium/annual promotion to part-time midwives/ASHA workers

O 3,150.10 5,050.10 4,320.15 (-)729.95 R 1,900.00

Reduction in provision through re-appropriation by ₹ 1,900.00 lakh on 29 March 2023 was due to saving in honorarium.

Capital:

Voted-

- (vii) Out of final saving of ₹ 9,669.98 lakh, no amount could be anticipated for surrender.
- (viii) In view of final saving of ₹ 9,669.98 lakh, supplementary grant of ₹ 1,000.00 lakh obtained in December 2022 proved unnecessary.
- (ix) There was a persistent saving under the Capital Voted Section of the grant for last five years as under-

		(₹ in lakhs)
Year	Budget	Expenditure	Savings
	Provision		
2017-18	14,655.03	6,394.01	8,261.02
2018-19	22,980.07	18,740.30	4,239.77
2019-20	18,821.65	9,759.50	9,062.15
2020-21	30,543.42	17,294.21	13,249.21
2021-22	48,064.24	31,319.47	16,744.77

(x) Saving occurred under the following heads:

4210 Capital Outlay on Medical and Public Health

- 01 Urban Health Services
- 110 Hospital and Dispensaries
- (1) 04 Construction of Blood Bank, ICU, etc.

O 100.00 100.00 80.65 (-)19.35

Grant No. 12 MEDICAL, HEALTH & FAMILY WELFARE contd... Sl. Head **Total Grant** Actual Excess (+) No. **Expenditure** Savings (-) (₹ in lakhs) (2) 23 Construction of Base hospital buildings O 1,000.00 234.97 234.97 0.00 (-)765.03R Reduction in provision through re-appropriation by ₹ 765.03 lakh on 14 February 2023 was due to saving in major works. (3) 30 Mental Hospital Selakuin 500.00 500.00 325.46 (-)174.5402 Rural Health Services 104 Community Health Centres (4) 03 Establishment of Community Health Centres 700.00 700.00 318.56 (-)381.4403 Medical Education Training and Research 105 Allopathy 01 Centrally Sponsored Scheme (5) O 22,366.43 22,366,43 16,561.22 (-)5805.21(6) 09 Establishment of Government Medical College Haldwani and allied Hospitals \mathbf{O} 500.00 229.80 69.00 (-)160.80(-)270.20R Reduction in provision through re-appropriation by ₹ 270.20 lakh on 29 March 2023 was due to saving in major works. (7) 13 Establishment of Nursing Colleges (Champawat, Bajpur and Guptkashi) O 350.00 350.00 233.33 (-)116.67(8) 14 Construction of Medical Education University Building O 441.08 217.18 173.74 (-)43.44R (-)223.90Reduction in provision through re-appropriation by ₹ 223.90 lakh on 29 March 2023 was due to saving in major works. (9) 17 Directorate of Medical Education O 150.00 119.95 119.95 0.00 R (-)30.05Reduction in provision through re-appropriation by ₹ 30.05 lakh on 29 March

2023 was due to saving in major works.

Sl. No.	Gr Head	rant No. 12 MEDICAL, HEALTH & FAMILY WELFARE contd Total Grant Actual Excess (+) Expenditure Savings (-) (₹ in lakhs)
(10)	95	State Share in Centrally Sponsored Scheme O 3,664.87 1,634.47 1,634.44 (-)0.03 R (-)2,030.40 Reduction in provision through re-appropriation by ₹ 900.00 lakh on 11 November 2022 and ₹ 1,130.40 lakh on 29 March 2023 was due to saving in major works. Reasons for final saving under the above heads have not been intimated (June 2023).
		Instances where the entire provision remained un-utilized: Capital Outlay on Medical and Public Health
(1)	103	Rural Health Services Primary Health Centres Purchase of land for construction of primary health center O 200.00 200.00 0.00 (-)200.00 During 2020-21 and 2021-22 also, entire provision under the above head remained un-utilised.
(2)		Community Health Centres Purchase of land for community health centers O 200.00 200.00 0.00 (-)200.00 During 2021-22 also, entire provision under the above head remained un-utilised.
(3)	105	Medical Education Training and Research Allopathy Establishment of Nursing Colleges O 685.00 0.00 0.00 0.00 0.00 R (-)685.00 Reduction in provision through re-appropriation by ₹ 685.00 lakh on 29 March 2023 was due to saving in major works. During 2019-20 to 2021-22 also, entire provision under the above head remained un-utilised.
(4)	11	Establishment of Nursing Schools O 50.00 50.00 0.00 (-)50.00 During 2019-20 to 2021-22 also, entire provision under the above head remained un-utilised.

Sl. No.	Gı Head	rant No.	12 MEDIC	CAL, HEALT	H & FAMILY Total Grant	WELFARE cor Actual Expenditure	Excess (+) Savings (-)
<i>(</i> =)							(₹ in lakhs)
(5)	15		l College Pith	-			
		O		2,500.00	0.00	0.00	0.00
		R		(-)2,500.00	0.00	0.00	0.00
		Reduction	-		appropriation by orks.	√₹ 2,500.00 lakl	n on 29 March
			s for non-util		ire provision un	der the above h	eads have not
	(xii)	Excess	occurred und	er the following	ng heads:		
(1)	<i>01</i> 110	<i>Urban H</i> Hospital	<i>Health Servic</i> I and Dispens	saries	ublic Health		
(1)	14		on of resident	_			
		O		500.00	000.00	740.12	()150.07
		R		400.00	900.00	740.13	(-)159.87
		Augmen	_	ovision throug	gh re-appropriat nent of fund for a	•	0 lakh on 14
(2)	17	Extension O	on, maintena	nce and constr	uction of non -re	esidential large s	cale buildings
					865.03	865.03	0.00
		R		365.03			
		Augmen	ntation in pr	ovision throug	gh re-appropriat	ion by ₹ 365.0	3 lakh on 14
		Februar	y 2023 was d	lue to requiren	nent of fund for 1	major works.	
		Medical Allopath		Training and R	esearch		
(3)		_	-	ablishment in A	Δlmora		
(-)	12	O	t conege Est	1,000.00	Innoru		
				,	4,400.00	4,380.97	(-)19.03
		R		3,400.00	•	•	. ,
		_	_	_	h re-appropriati ment of fund for	•	00 lakh on 11

Grant No. 13 WATER SUPPLY, HOUSING & URBAN DEVELOPMENT

Major Heads Total Grant Actual Excess (+)

Expenditure Saving (-)

(₹ in thousands)

Revenue:

2215 Water Supply and Sanitation

2216 Housing

2217 Urban Development

Voted-

Original 8,91,56,16

9,83,04,93 8,88,08,89 (-)94,96,04

Supplementary 91,48,77

Amount surrendered during the year (March 2023)

The expenditure under Revenue Voted section of the grant does not include ₹ 12,62,92 thousand spent out of advance from the Contingency Fund but not recouped to the fund till the close of the year (Appendix-I).

Capital:

4215 Capital Outlay on Water Supply and Sanitation

4216 Capital Outlay on Housing

4217 Capital Outlay on Urban Development

Voted-

Original 12,19,29,37

15,13,96,26 10,35,65,60 (-)4,78,30,66

Supplementary 2,94,66,89

Amount surrendered during the year (March 2023)

NOTES AND COMMENTS

Revenue:

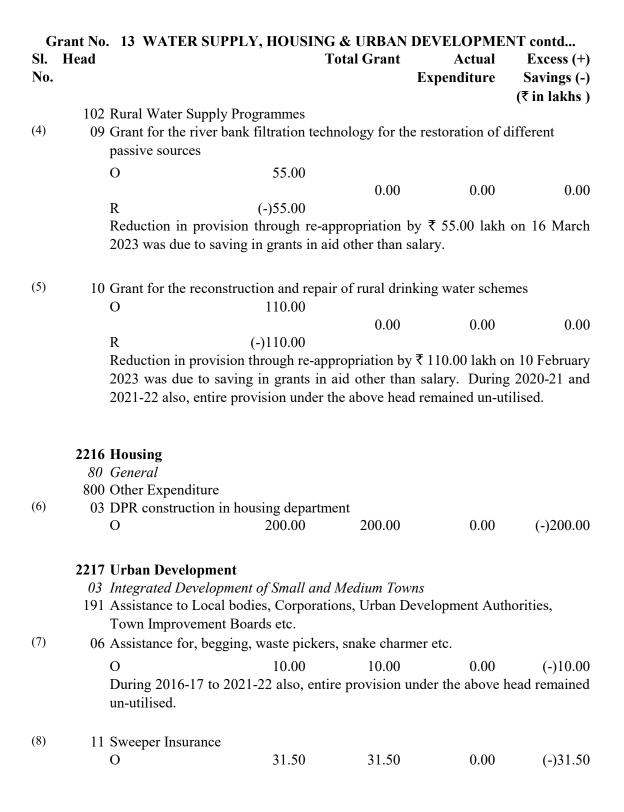
Voted-

- (i) Out of final saving of ₹ 9,496.04 lakh, no amount could be anticipated for surrender.
- (ii) In view of final saving of ₹ 9,496.04 lakh, supplementary grant of ₹ 9,148.77 lakh obtained in December 2022 proved unnecessary.

G Sl. No.	rant No Head	. 13 WATER SUF	PPLY, HOUSI	NG & URBAN Total Grant	DEVELOPME Actual Expenditure	NT contd Excess (+) Savings (-) (₹ in lakhs)
	(iii)	There was a persist	ent saving und	ler the Revenue	Voted Section o	` /
		last five years as un	der-			
					(₹ in lakhs)	
		Year	Budget	Expenditure	Savings	
			Provision			
		2017-18	75,541.21	58,416.33	17,124.88	
		2018-19	70,507.26	56,153.00	14,354.26	
		2019-20	68,149.01	52,075.06	16,073.95	
		2020-21	1,74,320.61	1,01,260.98	73,059.63	
		2021-22	92,416.47	56,811.33	35,605.14	
	(iv)	Saving occurred und	der the following	ng heads:		
		Water Supply and	Sanitation			
		Water Supply				
		Direction and Admi				
(1)	04	Grant for rainwater	_			
		O	700.00	• • • • • •	4.50.44	()
		D	()500.00	200.00	158.44	(-)41.56
		R	(-)500.00	1	3 6 0 0 0 1 1 1	15 F 1
		Reduction in provis 2023 was due to say				in 13 February
(2)		Survey and Investig DPR construction o O		mrani 200.00	100.00	(-)100.00
(3)		Urban Water Supply State Share in Centro		1 Scheme 100.00	54.54	(-)45.46
(4)	97	External/world bank				
		O	1,100.00			
				100.00	33.33	(-)66.67
		R	(-)1,000.00			
		Reduction in prov February 2023 was) lakh on 09
(5)		Rural Water Supply State Share in Centr O	•	l Scheme		
			,	1,196.42	648.45	(-)547.97
		S	96.42			• •

Gr	ant No. 13 WATER SU	PPLY, HOUSIN	G & URBAN	DEVELOPME	NT contd
	Head	· · · · · · · · · · · · · · · · · · ·	Total Grant	Actual	Excess (+)
No.				Expenditure	Savings (-)
				•	(₹ in lakhs)
	02 Sewerage and Sant	tation			,
	105 Sanitation Services	;			
(6)	01 Centrally Sponsore	ed Scheme			
	O	414.00	414.00	37.29	(-)376.71
(7)	95 State Share in Cent	rally Sponsored S	Scheme		
	O	46.00	46.00	4.14	(-)41.86
	2217 Urban Developme	ent			
	03 Integrated Develop	ment of Small and	d Medium Tow	ns	
	001 Direction and Adm	inistration			
(8)	09 payment of salary a	•			
	O	1,300.00	1,300.00	850.00	(-)450.00
	191 Assistance to Loca	-	tions, Urban D	evelopment Aut	horities,
(9)	Town Improvemen		Talaana		
(2)	95 State Share in Cent O	6,731.30	scheme		
	O	0,731.30	4,575.46	2,266.16	(-)2,309.30
	R	(-)2,155.84	4,575.40	2,200.10	(-)2,307.30
	Reduction in prov		appropriation	by ₹ 107.90 lal	ch on 19 July
	2022, ₹ 71.89 lakh	-			•
	₹ 1,726.05 lakh on	•			
	salary.				
(10)	97 Externalaided Sche	ome			
(10)	O External and ed Sent	4,147.00			
	O	1,1 17.00	4,347.50	2,259.50	(-)2,088.00
	S	200.50	1,5 17.00	2,200.00	()2,000.00
	04 Slum Area Improve	omont			
	001 Direction and Adm				
(11)	03 Establishment of D		an Developme	nt	
	O	725.50	725.50	414.60	(-)310.90
	80 General				
	001 Direction and Adm	inistration			
(12)	02 Temporary Establis	shment of Haridw	ar Kumbh/Ard	lh Kumbh Mela	
	0	167.00			
			318.15	174.54	(-)143.61
	S	151.15			
(13)	03 Nagar Panchayat E	lections			
•	0	421.36	421.36	336.82	(-)84.54

G Sl. No.	rant No Head	o. 13 WATER SUPPLY		t URBAN al Grant	DEVELOPME Actual Expenditure	NT contd Excess (+) Savings (-) (₹ in lakhs)
(14)	04	4 Uttarakhand Safai Karar O	nchari Ayoag 86.72	86.72	28.28	(-)58.44
(15)	06	6 Uttarakhand Housing an O	d Development 124.50	Board 124.50	87.63	(-)36.87
		Reasons for final saving 2023).	g under the abo	ve heads h	nave not been in	ntimated (June
	(v)	Instances where the entire	re provision rem	ained un-u	tilized:	
(1)	<i>01</i> 001	5 Water Supply and Sant Water Supply 1 Direction and Administr 2 Drinking Water Advisor O	ration ry Committee 18.15	0.00	0.00	0.00
		R Reduction in provision 2023 was due to saving i		-	•	on 16 March
(2)	03	3 Consultancy, remote sen	nsing and master	Plan		
		R Reduction in provision 2023 was due to saving 2021-22 also, entire prov	(-)10.00 through re-appr	id other th	an salary. Duri	ng 2019-20 to
(3)		2 Machinery and Equipme 2 Water meters in urban an O				
		R (-) Reduction in provision February 2023 was due to		_		



Grant No. 13 WATER SUPPLY, HOUSING & URBAN DEVELOPMENT contd...

Sl. Head Total Grant Actual Excess (+)
No. Expenditure Savings (-)
(₹ in lakhs)

800 Other Expenditure

(9) 19 Refund of deposit amount to free hold nazul land

50.00 50.00 0.00 (-)50.00

During 2021-22 also, entire provision under the above head remained un-utilised.

Reasons for non-utilisation of entire provision under the above heads have not been intimated (June 2023).

(vi) Excess occurred under the following heads:

2215 Water Supply and Sanitation

- 01 Water Supply
- 101 Urban Water Supply Programmes
- (1) 06 Providing drinking water for Char Dham/tourism routes

O 330.00

800.50 800.50 0.00

R 470.50

Augmentation in provision through re-appropriation by ₹ 470.50 lakh on 10 February 2023 was due to requirement of fund for grants in aid other than salary.

- 102 Rural Water Supply Programmes
- (2) 07 Departmental fee payment on Central Sponsored and EAP Scheme

O 8,000.00

S 2,500.00 12,835.77 12,835.77 0.00

R 2.335.77

Augmentation in provision through re-appropriation by ₹ 1,837.26 lakh on 09 February 2023 and ₹ 498.51 lakh on 16 March 2023 was due to requirement of fund for grants in aid other than salary.

Capital:

Voted-

- (vii) Out of final saving of ₹ 47,830.66 lakh, no amount could be anticipated for surrender.
- (viii) In view of final saving of ₹ 47,830.66 lakh, supplementary grant of ₹ 29,466.89 lakh obtained in December 2022 proved unnecessary.

Sl. No.	Frant No Head	. 13 WATER SUPP	PLY, HOUSI	ING & URBAN Total Grant	N DEVELOPME Actual Expenditure	NT contd Excess (+) Savings (-) (₹ in lakhs)
	(ix)	There was a persister last five years as under	_	der the Capital	Voted Section of	f the grant for
					(₹ in lakhs)	
		Year	Budget Provision	Expenditure	Savings	
		2017-18	83,099.99	63,750.51	19,349.48	
			1,11,516.99	59,786.24	51,730.75	
			1,43,214.01	1,01,540.98	41,673.03	
			1,73,380.60	1,10,040.43	63,340.17	
			2,30,585.60	1,33,642.61	96,942.99	
	(x)	Saving occurred unde	er the following	ng heads:		
	4215	Capital Outlay on W	Vater Supply	and Sanitation	n	
		Water Supply	. жылы жырры			
		Urban Water Supply				
(1)		Urban Drinking Wate	r			
()	0.5	O O	1,210.00	1,210.00	1,067.39	(-)142.61
	102	Rural Water Supply				
(2)		Construction of rural	drinking wat	er schemes		
()	03	O	1,300.00	1,300.00	500.00	(-)800.00
(3)	95	State Share in Central	lly Sponsored	d Scheme		
		O	6,000.01			
			,	14,364.53	7,757.70	(-)6,606.83
		S	8,364.52	,	,	() /
(4)	97	Externally aided proje	ects			
		0	34,638.00	34,638.00	24,638.00	(-)10,000.00
(5)	98	NABARD Funded				
		O	9,000.00	9,000.00	3,866.31	(-)5,133.69
	02	Sewerage and Sanitat	tion			
	106	Sewerage Services				
(6)	01	Centrally Sponsored S	Scheme			
		0	6,000.00	6,000.00	2,703.29	(-)3,296.71
(7)	95	State Share in Central	lly Sponsored	d Scheme		
		0	951.00	951.00	200.27	()550 62

851.00

851.00

300.37

(-)550.63

O

G	rant No	. 13 WATER SUPPLY, HOUSING & URBAN DEVELOPMENT contd
Sl.	Head	Total Grant Actual Excess (+)
No.		Expenditure Savings (-)
	4217	(₹ in lakhs) Capital Outlay on Urban Development
		Integrated Development of Small and MediumTowns
		Construction
(8)	01	Centrally Sponsored Scheme
		O 20,069.00
		S 11,402.37 26,528.97 24,474.40 (-)2,054.57 R (-)4,942.40
		Reduction in provision through re-appropriation by ₹ 4,942.40 lakh on 21
		February 2023 was due to saving in major works.
		Reasons for final saving under the above heads have not been intimated (June 2023).
	(xi)	Instances where the entire provision remained un-utilized:
	4215	Capital Outlay on Water Supply and Sanitation
		Water Supply
(1)		Urban Water Supply
(1)	9/	External Aided Schemes O 2,000.00 2,000.00 0.00 (-)2,000.00
		During 2019-20 to 2021-22 also, entire provision under the above head remained
		un-utilised.
	4217	Capital Outlay on Urban Development
		State Capital Development
(2)		Construction
(2)	02	Construction of Metro Rail O 8,000.00 8,000.00 0.00 (-)8,000.00
		During 2018-19 to 2021-22 also, entire provision under the above head remained
		un-utilised.
	0.2	Luta and ad Danielanni and of Congill and Madinin Tanna
		Integrated Development of Small and Medium Towns Construction
(3)		Construction of Building for Urban Development Directorate
		O 500.00 500.00 0.00 (-)500.00
		During 2018-19 to 2021-22 also, entire provision under the above head remained un-utilised.
(4)	0.5	Information would be Consider
(4)	05	Infrastructure work in Garsain O 1,000.00 1,000.00 0.00 (-)1,000.00
		During 2020-21 and 2021-22 also, entire provision under the above head
		remained un-utilised.

Gra	nt No. 13 WATER SUPP	LY, HOUSING	& URBAN	DEVELOPMEN	NT concld.
Sl. H	ead	T	otal Grant	Actual	Excess (+)
No.				Expenditure	Savings (-)
					(₹ in lakhs)
(5)	06 Construction of office council under housing	•	use of depart	tment/ authority/	corporation/
	O	400.00	400.00	0.00	(-)400.00
(6)	191 Assistance to Local E Improvements Boards 97 External aided schem O During 2020-21 and remained un-utilised.	e 1,510.00	1,510.00	0.00	(-)1,510.00
(7)	800 Other Expenditure 01 Centrally Sponsored S	Scheme 50.31	50.31	0.00	(-)50.31

Reasons for non-utilisation of entire provision under the above heads have not been intimated (June 2023).

Grant No. 14 INFORMATION

Major Heads Total Grant Actual Excess (+)

Expenditure Saving (-)

(₹ in thousands)

Revenue:

2220 Information and Publicity

Voted-

Original 1,27,08,88

1,78,78,88 1,67,26,24 (-)11,52,64

Supplementary 51,70,00

Amount surrendered during the year (March 2023)

Capital:

4059 Capital Outlay on Public Works

Voted-

Original 1,00,00

1,00,00 ... (-)1,00,00

Supplementary ...

Amount surrendered during the year (March 2023)

NOTES AND COMMENTS

Revenue:

Voted-

- (i) Out of final saving of ₹ 1,152.64 lakh, no amount could be anticipated for surrender.
- (ii) In view of final saving of ₹ 1,152.64 lakh, supplementary grant of ₹ 5,170.00 lakh obtained in December 2022 proved excessive.
- (iii) There was a persistent saving under the Revenue Voted Section of the grant for last five years as under-

			(₹ in lakhs)
Year	Budget	Expenditure	Savings
	Provision		
2017-18	4,346.25	4,015.99	330.26
2018-19	12,774.27	11,882.51	891.76
2019-20	7,604.13	5,599.57	2,004.56
2020-21	13,129.42	10,643.21	2,486.21
2021-22	39,514.93	38,340.93	1,174.00

Grant No. 14 INFORMATION contd...

		Grant No.	14 INFORMA	ATION cor	ıtd	
Sl.	Head		Tot	al Grant	Actual	Excess (+)
No.					Expenditure	Savings (-)
						(₹ in lakhs)
	(iv)	Saving occurred under t	the following hea	nds:		
	2220	Information and Publi	icity			
		Films	•			
	105	Production of Films				
(1)	06	Establishment of Film C	Council			
		0	600.00			
				410.00	408.13	(-)1.87
		R	(-)190.00	110.00	100.15	()1.07
		Reduction in provision	* *	onriation h	v ₹ 190 00 lakh	on 25 March
		2023 was due to saving		_	•	
		•	in other departin	іспіат ехре	nditure and grain	is ill ald other
		than salary.				
	60	Others				
	• •	Information Centres				
(2)	-	Establishment of inform	nation Centre			
(2)	03	O	73.83	73.83	57.70	(-)16.13
		O	73.63	13.63	37.70	(-)10.13
(3)	04	Haldwani Media Centre				
()	01	O	26.61			
		O .	20.01	28.41	17.01	(-)11.40
		R	1.80	20.11	17.01	()11.10
		Augmentation in provis		nnronriatio	n hv ₹ 1.80 lakh	on 25 March
		2023 was due to require				on 23 March
		2025 was due to require	inclit of fund for	Temunerat	1011.	
	106	Field Publicity				
(4)		Establishment				
(+)	03	O	496.77			
		U	490.77	526.77	378.75	()149.02
		D	30.00	320.77	376.73	(-)148.02
		R Augmentation in provi		onnronrio	tion by ₹ 20.00) lakh on 25
		March 2023 was due	•	• • •	•	
			•	of fund fo	or operation, ma	amtenance of
		vehicles and purchase o	i iuei.			
	800	Other Expenditure				
(5)		Expenditure on Indepen	idence and Renul	blic Day re	lated festivals (ex	veluding state
(-)	03	secretariat)	dence and repu	one Day ic	lated Testivais (e.	Actualling state
		O Secretariat)	040.00			
		U	940.00	000.20	121 60	()040 50
		D	40.20	980.20	131.68	(-)848.52
		R	40.20		tian 1 ₹ 40.00	1.1.1 25
		Augmentation in provi	-		•	
		March 2023 was due to	requirement of f	und for oth	er departmental	expenditure.

Grant No. 14 INFORMATION contd...

Sl. No.	Head	Total Grant	Actual Expenditure	Excess (+) Savings (-)
(6)	06 Rein	nbursement for medical expenses for Working	Iournalists	(₹ in lakhs)
()	O	60.00	Voullande	
		35.00	33.08	(-)1.92
	R	(-)25.00		

Reduction in provision through re-appropriation by ₹ 25.00 lakh on 25 March 2023 was due to saving in other departmental expenditure.

(7) 07 Foundation of State media advisory committee

O 50.00 8.00 4.62 (-)3.38 R (-)42.00

Reduction in provision through re-appropriation by ₹ 42.00 lakh on 25 March 2023 was due to saving in other departmental expenditure.

Reasons for final saving under the above heads have not been intimated (June 2023).

(v) Excess occurred under the following heads:

2220 Information and Publicity

- 60 Others
- 001 Direction and Administration
- (1) 03 Establishment Expenses

O 1,279.32 S 20.00 1,435.32 1,353.14 (-)82.18 R 136.00

Augmentation in provision through re-appropriation by ₹ 160.00 lakh on 25 March 2023 was due to requirement of fund for operation, maintenance of vehicles, Purchase of Fuel and hospitality expenses. Reduction in provision through re-appropriation by ₹ 24.00 lakh on 25 March 2023 was due to saving in payment for professional and specialized service.

110 Publications

(2) 03 Establishment

O 568.86 692.86 688.08 (-)4.78 R 124.00

Augmentation in provision through re-appropriation by ₹ 124.00 lakh on 25 March 2023 was due to requirement of fund for general office expenses and advertisement and publicity.

Grant No. 14 INFORMATION concld.

Sl. Head Total Grant Actual Excess (+)
No. Expenditure Savings (-)
(₹ in lakhs)

Capital:

Voted-

- (vi) Out of final saving of ₹ 100.00 lakh, no amount could be anticipated for surrender.
- (vii) Instances where the entire provision remained un-utilized:

4059 Capital Outlay on Public Works

- 60 Other Buildings
- 051 Construction
- 04 Development of media related infrastructure facilities

O 100.00 100.00 0.00 (-)100.00 During 2021-22 also, entire provision under the above head remained un-utilised. Reasons for non-utilisation of entire provision under the head have not been intimated (June 2023).

Grant No. 15 WELFARE SCHEMES

Major Heads Total Grant Actual Excess (+)

Expenditure Saving (-)

(₹ in thousands)

Revenue:

2235

2225 Welfare of Scheduled Castes, Scheduled Tribes, Other Backward Classes and Minorities

Social Security and Welfare

2251 Secretariat - Social Services

Voted-

Original 26,69,31,08

29,85,85,90 22,84,99,98 (-)7,00,85,92

Supplementary 3,16,54,82

Amount surrendered during the year (March 2023)

The expenditure under Revenue Voted section of the grant does not include ₹ 49,98 thousand spent out of advance from the Contingency Fund but not recouped to the fund till the close of the year (Appendix-I).

The expenditure under Revenue Voted section of the grant includes ₹ 51,35,98 thousand spent out of advance from the Contingency fund in previous years which have been recouped during the financial year 2022-23.

Capital:

4225 Capital Outlay on Welfare of Scheduled Castes, Scheduled Tribes, other Backward Classes & Minorities

4235 Capital Outlay on Social Security and Welfare

4250 Capital Outlay on Other Social Services

Voted-

Original 1,34,88,68

1,34,88,68 62,08,94 (-)72,79,74

Supplementary ...

Amount surrendered during the year (March 2023)

The expenditure under Capital Voted section of the grant includes ₹ 15,75,99 thousand spent out of advance from the Contingency fund in previous years which have been recouped during the financial year 2022-23.

Sl.	Head	Total Grant	Actual	Excess (+)
No.			Expenditure	Savings (-)
				(₹ in lakhs)

NOTES AND COMMENTS

Revenue:

Voted-

- Out of final saving of ₹ 70,085.92 lakh, no amount could be anticipated for (i) surrender.
- In view of final saving of ₹ 70,085.92 lakh, supplementary grant of ₹ 31,654.82 (ii) lakh obtained in December 2022 proved unnecessary.
- (iii) There was a persistent saving under the Revenue Voted Section of the grant for last five years as under-

			(₹ in lakhs)
Year	Budget	Expenditure	Savings
	Provision		
2017-18	1,49,697.05	1,17,214.13	32,482.92
2018-19	1,70,943.24	1,34,182.98	36,760.26
2019-20	1,85,921.41	1,44,405.00	41,516.41
2020-21	1,97,295.72	1,49,445.28	47,850.44
2021-22	2,34,344.19	1,64,571.09	69,773.10

(iv) Saving occurred under the following heads:

2225 Welfare of Scheduled Castes, Scheduled Tribes, Other Backward Classes and Minorities

- 01 Welfare of Scheduled Castes
- 001 Direction and Administration
- (1) 03 Establishment of Headquarters and Regional

(1)	03 Establishment of freauquarters and Regional				
	O	534.01			
			602.01	535.99	(-)66.02
	S	68.00			
(2)	06 IT Cell				
	O	131.83	131.83	58.29	(-)73.54
	03 Welfare of Backy	ward Classes			

- 001 Direction and Administration
- (3) 04 Formation of Uttarakhand OBC Commission 92.47 O 92.47 49.19 (-)43.28
 - 102 Economic Development
- (4) 01 Centrally Sponsored Scheme

O 1,109.00 1,003.15 673.07 (-)330.08R (-)105.85

Reduction in provision through re-appropriation by ₹ 105.85 lakh on 29 March 2023 was due to saving in scholarship and stipend.

		Grant No. 15	WELFARE SO	CHEMIES	conta	
Sl. No.	Head		Tot	al Grant	Actual Expenditure	Excess (+) Savings (-)
	0.4	W 10 CM: :::				(₹ in lakhs)
		Welfare of Minorities	.•			
(5)		Direction and Administr				
(5)	03	Grants to Provincial Haj		102.45	41.02	() (1 54
		O	103.47	103.47	41.93	(-)61.54
(6)	04	Establishment of Minori				
		O	179.50	179.50	152.95	(-)26.55
(7)	05	Minority Welfare Direct	orate			
		O	147.06			
				159.06	127.97	(-)31.09
		R	12.00			
		Augmentation in provi	-		•	
		October 2022, ₹ 0.50 la		•		
		2023 was due to requir		for opera	tion, maintenance	ce of vehicle,
		purchase of fuel and mai	intenance.			
(0)	0.4			0.00		
(8)	06	Establishment of Distric	-			()20.21
		O	189.26	189.26	150.05	(-)39.21
	277	Education				
(9)	01	Centrally Sponsored Sch	neme			
		O	761.93	761.93	373.94	(-)387.99
(10)	05	CM meritorious minority	v girls incentive	scheme		
, ,		0	300.00	300.00	183.60	(-)116.40
						()
(11)	06	Arabic Persian Madrasa	Roard			
(11)	00	O Arabic i cisian iviadrasa		118.71	80.03	(-)38.68
		O	110.71	110.71	00.03	(-)30.00
(12)	95	State Share in Centrally	Sponsored Sche	eme		
		0	70.00	70.00	35.52	(-)34.48
	800	Other expenditure				
(13)		Miscellaneous grant for	Madrasa			
	-	0	200.01	200.01	104.68	(-)95.33
						. /
(14)	05	Minority Rights Day				
(17)	03	O Minority Rights Day	15.00	15.00	9.99	(-)5.01
		O	13.00	13.00	3.33	(-)3.01

		Grant No.	15 WELFAR	E 2CHEME2	conta	
Sl. No.	Head			Total Grant	Actual Expenditure	Excess (+) Savings (-)
						(₹ in lakhs)
(15)	09	Assistance for the W	-			
		O	64.38			
				59.38	32.25	(-)27.13
		R	(-)5.00			
		Reduction in provisi	on through re-a	appropriation b	y ₹ 0.50 lakh o	n 10 February
		2023 and ₹4.50 lakl	n on 13 March 2	2023 was due to	o saving in hono	rarium.
	2235	Social Security and	Welfare			
	02	Social Welfare				
	101	Welfare of Handicap	ped			
(16)	04	Workshops and train	ing center for d	ifferent categor	ries of physically	y handicapped
		peoples	_			
		0	137.07	137.07	107.30	(-)29.77
		O	137.07	137.07	107.50	()25.77
(17)	07	Incentives for marryi	ng disabled me	n/women		
		0	25.00	25.00	17.00	(-)8.00
						. ,
(18)	11	Office of the Commi	ssioner of Perso	ons Disabilities		
		O	35.76	35.76	22.77	(-)12.99
(19)	16	District Disability Re	ehabilitation Ce	ntres at all dist	rict headquarters	s in the state
		O	200.00	200.00	131.27	(-)68.73
(20)	19	Assistance to physica	ally disabled pe	rsons for buyin	ng artificial limbs	s hearing aids
		etc.				
		O	50.00	50.00	2.76	(-)47.24
		Child Welfare	- 4			
(21)	01	Centrally Sponsored				
		O	47,608.13			
		S	2,591.99	49,492.07	25,538.46	(-)23,953.61
		R	(-)708.05			
		Reduction in provisi	on through re-a	ppropriation b	y ₹ 644.35 lakh	26 December
		2022 and ₹ 63.70 la	kh 25 March 2	023 was due to	o saving in trans	sfer to CSS to
		SNA and other depart			_	
		_	_			
(22)	03	Honorarium given by	the State Gove	ernment on Inte	egrated Child De	velopment
		Scheme				
		O	16,028.38			
				18,471.97	15,146.24	(-)3,325.73
		S	2,443.59			

	Grant No. 15 WELFARE SCHEMES contd					
Sl.	Head		To	tal Grant	Actual	Excess (+)
No.				01		Savings (-)
110.					Expenditure	• • • • •
						(₹ in lakhs)
(23)	04	Probation Service				
		0	365.80			
		O	303.00	267.01	205.72	()71.20
				367.01	295.72	(-)71.29
		R	1.21			
		Augmentation in provis	sion through re-	appropriatio	n by ₹ 1.21 lakl	16 February
		-	_		•	1 10 1 0010.001
		2023 was due to require	ement of fund fo	r remunerai	10n.	
(24)	05	Establishment of Child	Welfare Court F	Board		
` /	0.0	0	48.26	ouru -		
		O	48.20			
				48.54	34.00	(-)14.54
		R	0.28			
		Augmentation in provis	ion through re-	annronriatio	n by ₹ 0.28 lakt	16 February
		-	_		•	i io reditialy
		2023 was due to require	ement of fund to	r remunerat	10n.	
(25)	0.0	D:	11 1 117 . 10			
(25)	06	Diverse Schemes of Chi				
		O	145.01	145.01	125.93	(-)19.08
(26)	07	Operation of Institution	c/Houses			
(20)	07	-				
		O	923.35			
				904.13	799.59	(-)104.54
		R	(-)19.22			
			* /		L., ∓ 10 22 1.1.1.	16 E-l
		Reduction in provision		_	by ₹ 19.22 lakn	16 February
		2023 was due to saving	in dietary exper	ises.		
		_	_			
(27)		D .				
(27)	15	Directorate				
		O	2,606.86			
			,	2,626.86	2,153.45	(-)473.41
		D	20.00	2,020.00	2,133.43	(-)+75.+1
		R	20.00			
		Augmentation in prov	ision through	re-appropri	iation by ₹ 20	0.00 lakh 26
		December 2022 was due				
		Becomed 2022 was da	e to requirement	or runa ror		
(28)	16	CM Child Nutrition can	npaign scheme			
		0	3,193.80			
		O	3,193.00	4.500.00	2 7 10 10	()05400
				4,523.80	3,549.48	(-)974.32
		S	1,330.00			
			,			
(20)	1.7	Establishment CT	ila Imakin P 1			
(29)	17	Establishment of Juveni				
		O	10.01	10.01	3.33	(-)6.68
(30)	10	Mukhiyamantri Anchal	Amrit Voiene			
(30)	18					/
		O	1,971.71	1,971.71	646.15	(-)1,325.56

	Grant No. 15 WELFARE SCHEMES contd							
Sl.	Head			Total Grant	Actual	Excess (+)		
No.				10001 01001	Expenditure	Savings (-)		
1,00					Expenditure	(₹ in lakhs)		
(21)	05.0		1 G 1	O 1		(\ III lakiis)		
(31)		tate Share in Central		Scheme				
	C		5,083.24					
	S		3,797.38	9,524.97	2,561.60	(-)6,963.37		
	R	_	644.35					
	A	Augmentation in pro	ovision throu	gh re-appropri	ation by ₹ 64	4.35 lakh 26		
	Γ	December 2022 was	due to requir	ement of fund	for pay, dearne	ess allowance.		
		ther allowance and re	•		1 3	Ź		
	, and a							
	103 V	Vomen's Welfare						
(32)		Centrally Sponsored S	Scheme					
(52)	01 C		0.01					
	S		776.35	840.06	62.70	()776.26		
				040.00	63.70	(-)776.36		
	R		63.70	. ,.	1 7 (2.70.1	11 05 16 1		
		Augmentation in prov	_		-			
	2	023 was due to requi	rement of fund	d for grants in a	and other than sal	lary.		
(22)								
(33)		stablishment of State						
	C)	129.85	129.85	114.82	(-)15.03		
(34)	13 P	rotection of women f	from Sexual h	arassment at the	e workplace, chi	ld marriage		
	a	nd domestic violence						
	C)	60.00					
				40.00	29.19	(-)10.81		
	R		(-)20.00			,		
	R	deduction in provision	* *	appropriation b	ov ₹ 20.00 lakh	26 December		
		022 was due to savin	_		-	_ v		
	_	022 Was ade to savin	g in other dep	антиста схре	narrare.			
(35)	14 C	perationalization of	residential hor	use for mentally	v Challenged Wo	omen		
	C	•	220.41	220.41	195.90	(-)24.51		
					1,00,0	()= 1		
(36)	18 A	Arrangement of staff f	for working w	omen hostels				
()	C	-	50.00	50.00	35.77	(-)14.23		
		,	30.00	30.00	33.11	(-)14.23		
(37)	20 N	landa Gaura Yojana						
(37)		•	50,000,00					
	C	,	50,000.00	(2.072.0(22.406.22	() 20 57 (()		
			12.072.06	63,072.86	33,496.22	(-)29,576.64		
	S		13,072.86					
(20)								
(38)		Iukhaya Mantri Saub		•				
	C)	2,625.00	2,625.00	1,359.83	(-)1,265.17		
	104 V	Velfare of Aged, Infin	m and Destitu	ıte				
(39)	01 C	Centrally Sponsored S	Scheme					
	C		80.00	80.00	47.12	(-)32.88		
						• /		

Sl. No.	Head	Grant 10. 13		Total Grant	Actual Expenditure	Excess (+) Savings (-) (₹ in lakhs)
(40)	03	Houses for elderly and o	disabled persons 325.27	ons		,
				242.73	37.80	(-)204.93
		R Reduction in provision was due to saving in gra				1 March 2023
(41)	04	Prevention of begging				
		0	110.02	110.02	52.46	(-)57.56
(42)		Assistance to Voluntary Support to voluntary org	ganizations/in	stitutions for	-	
		O	10.00	10.00	2.78	(-)7.22
(43)		Other Programmes Grant for the marriage of O	of the daughte 900.00	r of destitute	widows	
				500.00	439.00	(-)61.00
		R Reduction in provision to was due to saving in gra				1 March 2023
(44)	102	National Social Assistan National Family Benefit Centrally Sponsored Sci	t Scheme	ne		
		0	1,288.24	1,288.24	1,019.56	(-)268.68
(45)	200	Other Social Security an Other Programmes Soilder Welfare	nd Welfare Pr	rogrammes		
		O	4,457.28	4.510.41	4.210.27	() 402 14
		S	255.13	4,712.41	4,219.27	(-)493.14
	00	Secretariat - Social Ser Other Offices	rvices			
(46)	05	Honor and other Assista		-	20.00	()7.00
		O	35.00	35.00	28.00	(-)7.00
		Reasons for final savin 2023).	g under the a	above heads h	nave not been in	timated (June

		Grant No. 15 WELFARE SCHEMES	contd	
Sl. No.	Head	Total Grant	Actual Expenditure	Excess (+) Savings (-) (₹ in lakhs)
	(v)	Instances where the entire provision remained un-u	ıtilized:	, ,

2225 Welfare of Scheduled Castes, Scheduled Tribes, Other Backward Classes and Minorities 03 Welfare of Backward Classes 001 Direction and Administration (1) 05 OBC Welfare Council O 19.74 19.74 0.00 (-)19.74277 Education (2) 02 Corpus Fund for Shaheed Udham Singh Kamboj Scholarship 5.00 0.00 5.00 (-)5.00During 2020-21 and 2021-22 also, entire provision under the above head remained un-utilised. (3) 06 Corpus fund for Raja Sohail Dev scholarship scheme 5.00 5.00 0.00 (-)5.00During 2021-22 also, entire provision under the above head remained un-utilised. (4) 95 State Share in Centrally Sponsored Scheme O 195.00 195.00 0.00 (-)195.00800 Other expenditure (5) 07 Gorkha Welfare Council O 59.22 59.22 0.00 (-)59.22(6) 09 Babasaheb Phule Scheme 5.00 5.00 0.00 (-)5.00During 2020-21 and 2021-22 also, entire provision under the above head remained un-utilised.

- 04 Welfare of Minorities
- 277 Education
- (7) 02 Scholarship to minority community students from classes 1 to 10 203.00 0.00 203.00 (-)203.00During 2020-21 and 2021-22 also, entire provision under the above head remained un-utilised.
 - 800 Other expenditure
- (8) 03 Expenditure on the implementation of the fifteen-point program O 17.00 17.00 0.00 (-)17.00

		Grant No. 1	5 WELFARE SCH		contd	
Sl. No.	Head		Total (Actual Expenditure	Excess (+) Savings (-)
1101					Expenditure	(₹ in lakhs)
(9)	07	Uttarakhand Waqf Dev	elopment Council			,
		O	6.51			
		D	()2 00	4.51	0.00	(-)4.51
		R Reduction in provision	(-)2.00	riation by	, ₹ 2.00 lakh d	on 20 October
		2022 was due to savin		-		
		provision under the abo	~	-		
(10)	08	Uttarakhand Minority	Skills Council			
(10)	00	O	8.75			
				3.75	0.00	(-)3.75
		R	(-)5.00			
		Reduction in provision		-		
		2022 was due to saving	•	•		22 also, entire
		provision under the abo	ove nead remained u	n-utilised	l .	
		Social Security and V	Velfare			
		Rehabilitation	1			
(11)		2 Other Rehabilitation Section Rehabilitation of Kash				
(11)	02	O Condomination of Kash	5.81	5.81	0.00	(-)5.81
						() = =
		Social Welfare				
(12)		Welfare of Handicappe				
(12)	UI	Centrally Sponsored So	673.73			
				529.07	0.00	(-)629.07
		R	(-)44.66			
		Reduction in provision		iation by	₹ 44.66 lakh 3	1 March 2023
		was due to saving in m	inor works.			
(13)	09	Scholarships/ Student	Salary to disabled St	udent		
		0	10.00	10.00	0.00	(-)10.00
		During 2021-22 also, e	entire provision unde	r the above	ve head remain	ed un-utilised.
(1.4)		D	C 111 1 7	FT., 11	1	
(14)	21	Barrier free movement O	facility under Easy 200.00	∪ttarakha	and	
		O	200.00	0.00	0.00	0.00
		R	(-)200.00	0.00	0.00	0.00
		Reduction in provision		ation by	₹ 200.00 lakh 2	9 March 2023
		rriag diva ta garrina in ma	im om vrvomles			

was due to saving in minor works.

Sl. No.	Head		To	otal Grant	Actual Expenditure	Excess (+) Savings (-) (₹ in lakhs)
(15)	23	State Disabled Advisory O	Board 8.50	8.50	0.00	(-)8.50
(16)		Women's Welfare Establishment of Addition Traffic Prevention Act 19 O During 2020-21 and 20 remained un-utilised.	956 11.72	11.72	0.00	(-)11.72
(17)	22	Grant for Marriage of da O	ughters of Aba 50.00	andoned Wo	men 0.00	()22 73
		R Reduction in provision the was due to saving in grant also, entire provision und	nts in aid other	ropriation by	y ₹ 27.27 lakh 31 . During 2020-21	
(18)	34	Alimony Allowance to D O During 2021-22 also, ent	50.00	50.00	0.00	(-)50.00 ed un-utilised.
(19)		Welfare of Aged, Infirm Assistance to voluntary of		or the care o	of the elderly	
		R (Control of the Reduction in provision the was due to saving in grant also, entire provision under the Reduction in provision the way and the Reduction in provision the way and the Reduction in provision the way and the Reduction in provision under the Reduction in the Reducti	nts in aid other	than salary	. During 2020-21	
(20)		Other Programmes Training scheme for Skil Disabled Persons O	8.00	8.00	0.00	(-)8.00
		During 2020-21 and 2 remained un-utilised.	2021-22 also,	entire prov	vision under the	above head
(21)	08	Senior citizens and aged O	peoples welfa 19.24	re committe 19.24	e 0.00	(-)19.24

Sl. No.	Head	ר	Total Grant	Actual Expenditure	Excess (+) Savings (-) (₹ in lakhs)
(22)	09	Monitoring Committee of Social Wel O 59.22	fare Schemes		,
		R (-)5.93	53.29	0.00	(-)53.29
		Reduction in provision through re-ap was due to saving in honorarium.	opropriation by	y ₹ 5.93 lakh 28	3 March 2023
(23)	11	Advisor of Chief Ministers (Social W O 19.74 During 2020-21 and 2021-22 also remained un-utilised.	19.74	0.00 ision under the	(-)19.74 above head
(24)	95	State Share in Centrally Sponsored So O 24.25 During 2021-22 also, entire provision	24.25	0.00 ove head remaine	(-)24.25 ed un-utilised.
(25)		Other expenditure Implementation of Forest Rights Act, O 15.31	2006 15.31	0.00	(-)15.31
(26)	102	Other Social Security and Welfare Property Pensions under Social Security Schery Pension plan for priests above 60 year O 50.00	nes	ountainous area	
		R (-)27.15	22.85	0.00	(-)22.85
		Reduction in provision through re-ap was due to saving in social securi provision under the above head remain	ty (pension).	During 2021-22	
(27)	08	Monthly pension to Dagaris and Jaga O 50.00		0.00	() 9.05
		R (-)41.95 Reduction in provision through re-ap was due to saving in social securi provision under the above head remains	ty (pension).	During 2021-22	

Sl.	Head	Total Grant Actual	Excess (+)
No.		Expenditure	Savings (-)
			(₹ in lakhs)

2251 Secretariat - Social Services

00

092 Other Offices

(28)07 Free journey for Freedom fighter in Uttarakhand Transport Corporation Bus 50.00 50.00 0.00 (-)50.00

> Reasons for non-utilisation of entire provision under the above heads have not been intimated (June 2023).

(vi) Excess occurred under the following heads:

2225 Welfare of Scheduled Castes, Scheduled Tribes, Other Backward Classes and Minorities

- 03 Welfare of Backward Classes
- 277 Education
- (1) 01 Centrally Sponsored Scheme

0 195.00 300.85 300.85 0.00

R 105.85

Augmentation in provision through re-appropriation by ₹ 105.85 lakh on 29 March 2023 was due to requirement of fund for scholarship and stipend.

2235 Social Security and Welfare

- 02 Social Welfare
- 101 Welfare of Handicapped
- (2) 20 Divyang Pension, Tilu Rauteli Pension, Dwarf Pension and for disabled children from birth to 18 years

O 10,400.00

S 861.66 11,605.30 11,491.23 (-)114.07

R 343.64

Augmentation in provision through re-appropriation by ₹ 343.64 lakh 29 March 2023 was due to requirement of fund for social security (pension).

103 Women's Welfare

(3) 15 Destitute widows Pension

> O 23,000.00

S 936.90 24,679.44 24,572.55 (-)106.89

R 742.54

Reduction in provision through re-appropriation by ₹ 742.54 lakh 31 March 2023 was due to saving in social security (pension).

Sl.	Head	Total Grant	Actual	Excess (+)
No.			Expenditure	Savings (-)
				(₹ in lakhs)

- 107 Assistance to Voluntary Organisations
- (4) 03 Grant to recognized technical educational institutions

O 25.00 30.93 29.50 (-)1.43 R 5.93

Augmentation in provision through re-appropriation by ₹ 5.93 lakh 28 March 2023 was due to requirement of fund for grants in aid other than salary.

- 60 Other Social Security and Welfare Programmes
- 102 Pensions under Social Security Schemes
- (5) 05 Old Age Pension under Social Securities

O	39,635.00			
S	819.84	40,353.15	44,535.05	(+)4,181.90
R	(-)101.69			

Reduction in provision through re-appropriation by ₹ 101.69 lakh 29 March 2023 was due to saving in social security (pension). Although, reduction in provision and then occurrence of final excess show wrong estimation of budget provision.

Capital:

Voted-

- (vii) Out of final saving of ₹ 7,279.74 lakh, no amount could be anticipated for surrender.
- (viii) There was a persistent saving under the Capital Voted Section of the grant for last five years as under-

		(₹ in lakhs)
Year	Budget	Expenditure	Savings
	Provision		
2017-18	6,455.44	2,054.03	4,401.41
2018-19	8,029.05	3,787.12	4,241.93
2019-20	10,936.07	7,014.21	3,921.86
2020-21	15,198.16	7,275.05	7,923.11
2021-22	10,760.28	3,371.59	7,388.69

(ix) Saving occurred under the following heads:

4225 Capital Outlay on Welfare of Scheduled Castes, Scheduled Tribes, other Backward Classes & Minorities

- 04 Welfare of Minorities
- 190 Investments in Public Sector and other Undertakings
- (1) 02 Share Capital for Minority Finance and Development Corporation
 O 100.00 100.00 45.10 (-)54.90

		Grant No. 15 WEI	LFARE SCHEMES	conta	
Sl. No.	Head		Total Grant	Actual Expenditure	Excess (+) Savings (-) (₹ in lakhs)
	277	Education			(
(2)		Centrally Sponsored Scheme			
		O 2,100	2,100.00	256.19	(-)1,843.81
(3)	95	State Share in Centrally Spons	sored Scheme		
		O 300	.00 300.00	55.34	(-)244.66
		Capital Outlay on Social Sec	curity and Welfare		
		Social Welfare			
		Child Welfare			
(4)	01	Centrally Sponsored Scheme			
		O 1,500	1,500.01	555.97	(-)944.04
(5)	04	Construction of state sheltered	•		•
		O 300	300.00	26.08	(-)273.92
(6)	95	State Share in Centrally Spons			
		O 359	359.61	61.77	(-)297.84
		Other Social Security and We	lfare Programmes		
		Other Expenditure			
(7)	03	Solider Welfare			
		O 1,746			
			170.01	20.00	(-)150.01
		R (-)1,575			
		Reduction in provision throu 2023 was due to saving in gra	~	•	akh 21 March
		Reasons for final saving und 2023).	er the above heads h	nave not been in	ntimated (June
	(x)	Instances where the entire pro	vision remained un-u	itilized:	

4225 Capital Outlay on Welfare of Scheduled Castes, Scheduled Tribes, other Backward Classes & Minorities

- 03 Welfare of Backward Classes
- 190 Investment in Public Sector and Other Undertakings
- (1) 03 Share Capital for Backward Classes Finance and Development Corporation
 O 20.00 20.00 0.00 (-)20.00
 During 2019-20 to 2021-22 also, entire provision under the above head remained un-utilised.

		Grant No. 1	5 WELFARE			
Sl. No.	Head		Te	otal Grant	Actual Expenditure	Excess (+) Savings (-)
	277	Education				(₹ in lakhs)
(2)			ahama			
(2)	01	Centrally Sponsored So	50.00	50.00	0.00	()50 00
		•				(-)50.00
		During 2020-21 and remained un-utilised.	2021-22 also,	entire provi	ision under the	above nead
(3)	05	State Share in Centrall	y Spangared Sal	hama		
(3)	93	O	50.00	50.00	0.00	(-)50.00
		During 2021-22 also, e				
		During 2021-22 also, e	mine provision	under the abe	ve nead remaine	d un-utmsed.
	0.4	Welfare of Minorities				
		Investments in Public S	Sector and other	· Undertakina	re.	
(4)		Share capital for Natio		_		oration
(.)	03	O	10.00	10.00	0.00	(-)10.00
		O	10.00	10.00	0.00	(-)10.00
	800	Other expenditure				
(5)		Construction of Minor	ity Welfare Buil	ldino		
(-)	01	O	25.00	25.00	0.00	(-)25.00
		O	23.00	23.00	0.00	()25.00
(6)	06	Construction of bound	ary wall in ceme	eteries		
		O	1,000.00			
			,	5.00	0.00	(-)5.00
		R	(-)995.00			
		Reduction in provision and ₹ 106.31 lakh 29 M				
		ana (100.51 lakii 2) i	141011 2023 1143	ado to saving	5 III IIIIJOT WOTIES	•
	4235	Capital Outlay on So	cial Security ar	id Welfare		
	02	Social Welfare				
	101	Welfare of Handicappe	ed			
(7)	06	Construction of houses	s for mentally tro	eated or disab	oled men/women	and
		boys/girls				
		0	300.00	300.00	0.00	(-)300.00
						,
	102	Child Welfare				
(8)	05	Chief Minister Angany	wadi building co	nstruction an	d up gradation s	scheme
		O	2,000.00	2,000.00	0.00	(-)2,000.00
		During 2020-21 and	2021-22 also,	entire provi	ision under the	above head
		remained un-utilised.				
		Women's Welfare				
(9)	06	Construction of build	ings under Juv	enile Justice	(Protection of	Children)
		Act, 2000				
		O	200.00	200.00	0.00	(-)200.00

Grant No. 15 WELFARE concld.

Sl. No.	Head		Total Grant	Actual Expenditure	Excess (+) Savings (-) (₹ in lakhs)
(10)	09	Construction of state-care homes f	for girls / women	above 18 years	of age
		O 300.00	300.00	0.00	(-)300.00
(11)	10	Working Women's Hostel (State F	Plan)		
		O 500.00	500.00	0.00	(-)500.00
		During 2021-22 also, entire provis	ion under the ab	ove head remain	ed un-utilised.
		Reasons for non-utilisation of entbeen intimated (June 2023).	tire provision un	der the above h	eads have not

(xi) Excess occurred under the following heads:

4225 Capital Outlay on Welfare of Scheduled Castes, Scheduled Tribes, other Backward Classes & Minorities

04 Welfare of Minorities

800 Other Expenditure

(1) 05 Development works in Minority-dominated areas

O 300.00

1,295.00 1,294.93 (-)0.07

R 995.00

Augmentation in provision through re-appropriation by ₹ 888.69 lakh 23 March 2023 and ₹ 106.31 lakh 29 March 2023 was due to requirement of fund for major works.

4235 Capital Outlay on Social Security and Welfare

60 Other Social Security and Welfare Programmes

800 Other Expenditure

(2) 04 Gallantry

O 2,000.00

3,575.99 3,575.99 0.00

R 1,575.99

Augmentation in provision through re-appropriation by ₹ 1,575.99 lakh 21 March 2023 was due to requirement of fund for major works.

Grant No. 16 LABOUR & EMPLOYMENT

Major Heads Total Grant Actual Excess (+)

Expenditure Saving (-)

(₹ in thousands)

Revenue:

2210 Medical and Public Health

2230 Labour, Employment and Skill Development

Voted-

Original 5,36,54,77

5,61,19,50 3,46,05,31 (-)2,15,14,19

Supplementary 24,64,73

Amount surrendered during the year (March 2023)

The expenditure under Revenue Voted section of the grant does not include ₹ 97,11 thousand spent out of advance from the Contingency Fund but not recouped to the fund till the close of the year (Appendix-I).

Capital:

4059 Capital Outlay on Public Works

4216 Capital Outlay on Housing

Voted-

Original 68,77,11

68,77,11 48,33,67 (-)20,43,44

Supplementary ...

Amount surrendered during the year (March 2023)

NOTES AND COMMENTS

Revenue:

- (i) Out of final saving of ₹ 21,514.19 lakh, no amount could be anticipated for surrender.
- (ii) In view of final saving of ₹ 21,514.19 lakh, supplementary grant of ₹ 2,464.73 lakh obtained in December 2022 proved unnecessary.
- (iii) There was a persistent saving under the Revenue Voted Section of the grant for last five years as under-

			(₹ in lakhs)
Year	Budget	Expenditure	Savings
	Provision		
2017-18	2,37,85.06	2,18,79.41	19,05.65
2018-19	3,68,17.83	2,21,60.48	1,46,57.35
2019-20	4,35,22.46	2,88,77.70	1,46,44.76
2020-21	4,90,59.96	3,34,85.12	1,55,74.84
2021-22	39,566.11	33,602.75	5,963.36

Sl. No.	Head (iv)	Grant No. 16 L	To	otal Grant	NT contd Actual Expenditure	Excess (+) Savings (-) (₹ in lakhs)
(1)	<i>01</i> 001	Labour, Employment Labour Direction and Administ Establishment of the Do	ration		300.01	(-)36.00
(2)		Industrial Relations Enforcement of various O	labour regulati 943.75	ons 943.75	823.87	(-)119.88
(3)	04	State Advisory Contrac O	t Labour Board 43.10	43.10	23.48	(-)19.62
(4)	05	Establishment of Indust O	trial Tribunal ar 243.50			()22.74
(5)		R Augmentation in prov February 2023 was due Working Conditions an Establishment Inspection	to requirement d Safety ons		•	
		R Reduction in provision 2023 was due to saving		-	105.64 y ₹ 4.60 lakh oi	(-)45.33 n 23 February
(6)	001	Employment Service Direction and Administ Establishment of Emplo O	oyment-related 1,207.52	1,238.52	1,052.90	(-)185.62
(7)	101	Employment Services	31.00			

03 Establishment of Educational and Guidance Centres

108.61

7.71

100.18

116.32

(-)16.14

(7)

O

S

Grant No. 16 LABOUR & EMPLOYMENT contd...

Sl.	Head	Grant No. 10	LADOUR	EMPLOYME Total Grant	Actual	Excess (+)
No.	IIcau			Total Grant	Expenditure	Savings (-)
(0)			~			(₹ in lakhs)
(8)	09	Foreign Employment		200.00	50.25	() 1 41 (2
		O	200.00	200.00	58.37	(-)141.63
	03	Training				
	003	Training of Craftsme	n and Supervise	ors		
(9)	03	Craftsmen training so	cheme and estab	olishment		
		O	12,257.01			
				12,466.03	11,125.91	(-)1,340.12
		S	209.02			
(10)	97	External assistance p	roject			
		0	15,000.00	15,000.00	1,000.00	(-)14,000.00
		Reasons for final sa 2023).	ving under the	above heads l	nave not been in	ntimated (June
	(v)	Instances where the e	entire provision	remained un-u	itilized:	
	2230	Labour, Employme	nt and Skill De	evelopment		
		Labour				
		General Labour Wel	fare			
(1)	01	Centrally Sponsored	Scheme			
		0	450.00	450.00	0.00	(-)450.00
	03	Training				
		Training of Craftsme	n and Supervise	ors		
(2)		Centrally Sponsored	_			
		0	2,277.73	2,277.73	0.00	(-)2,277.73
(3)	95	State Share in Centra	ally Sponsored S	Scheme		
		O	180.17	180.17	0.00	(-)180.17
	102	Apprenticeship Train	ning			
(4)		Centrally Sponsored	-			
	_	* *	2 400 00	2 400 00	0.00	()2 400 00

Reasons for non-utilisation of entire provision under the above heads have not been intimated (June 2023).

2,400.00

0.00

(-)2,400.00

Capital:

O

Voted-

Out of final saving of ₹ 2,043.44 lakh, no amount could be anticipated for (vi) surrender.

2,400.00

Grant No.	16	LAROUR	& EMPI	OVMENT	concld
CTIAIII NO.	111		4 4. Palvii i	A / I V I I I I I I I I	COHE III.

Sl.	Head			Tota	ıl Gra	ant		Ac	tual	Ex	cess (+)
No.							Exp	endi	ture	Sav	ings (-)
										(₹ in	lakhs)

(vii) There was a persistent saving under the Capital Voted Section of the grant for last five years as under-

			(₹ in lakhs)
Year	Budget	Expenditure	Savings
	Provision		
2017-18	1,425.00	1,071.22	353.78
2018-19	1,400.22	1,095.96	304.26
2019-20	1,534.49	421.74	1,112.75
2020-21	4,500.01	3,585.31	914.70
2021-22	11,701.00	5,114.99	6,586.01

(viii) Saving occurred under the following heads:

4059 Capital Outlay on Public Works

- 60 Other Buildings
- 051 Construction
- (1) 97 External Aided Schemes

O 5,000.00 5,000.00 3,500.00 (-)1,500.00

4216 Capital Outlay on Housing

- 80 General
- 001 Direction and Administration
- (2) 07 Strengthening of the State Industrial Training Institutes

O 400.00 400.00 342.26 (-)57.74

003 Training

(3) 98 NABARD Funded

O 1,477.11 1,477.11 991.41 (-)485.70

Reasons for final saving under the above heads have not been intimated (June 2023).

Grant No. 17 CROP HUSBANDRY & RESEARCH

Major Heads Total Grant Actual Excess (+)

Expenditure Saving (-)

(₹ in thousands)

Revenue:

2401 Crop Husbandry

2415 Agricultural Research and Education

Voted-

Original 11,55,29,87

11,93,93,55 9,59,41,13 (-)2,34,52,42

Supplementary 38,63,68

Amount surrendered during the year (March 2023)

The expenditure under Revenue Voted section of the grant includes ₹ 5,99,98 thousand spent out of advance from the Contingency fund in previous years which have been recouped during the financial year 2022-23.

Capital:

4401 Capital Outlay on Crop Husbandry

6401 Loans for Crop Husbandry

Voted-

Original 50,90,06

69,20,63 44,42,28 (-)24,78,35

Supplementary 18,30,57

Amount surrendered during the year (March 2023)

The expenditure under Capital Voted section of the grant includes ₹ 5,00,00 thousand spent out of advance from the Contingency fund in previous years which have been recouped during the financial year 2022-23.

NOTES AND COMMENTS

Revenue:

- (i) Out of final saving of ₹ 23,452.42 lakh, no amount could be anticipated for surrender.
- (ii) In view of final saving of ₹ 23,452.42 lakh, supplementary grant of ₹ 3,863.68 lakh obtained in December 2022 proved unnecessary.
- (iii) There was a persistent saving under the Revenue Voted Section of the grant for last five years as under-

			(₹ in lakhs)
Year	Budget	Expenditure	Savings
	Provision		
2017-18	90,130.10	83,724.99	6,405.11
2018-19	1,13,796.89	96,812.47	16,984.42
2019-20	1,20,727.53	88,889.38	31,838.15
2020-21	1,17,645.59	98,847.75	18,797.84
2021-22	1,14,145.81	1,00,785.18	13,360.63

Sl. No.	Head	Grant No.	17 CROP HUSBAN	DRY & RESE Total Grant	CARCH contd Actual Expenditure	Excess (+) Savings (-) (₹ in lakhs)
	(iv)	Saving occur	red under the followin	g heads:		((m mms)
	2401 00	Crop Husba	ndry			
		Direction and	d Administration			
(1)			onsored Scheme			
		0	28,899.21			
				29,142.83	17,563.86	(-)11,578.97
		S	243.62			
(2)	06	Watershed M	Ianagement Directorate	e/PMKS		
		O	110.59			
		S	556.32	683.91	169.68	(-)514.23
		R	17.00			
		•	n in provision throug 2 was due to requirem ervices.		<u> </u>	
(3)	07	Creation of F	armers Friend Council			
		O	66.39	66.39	57.19	(-)9.20
(4)	11	State Waters	hed Council			
		O	29.50	29.50	1.59	(-)27.91
(5)	95	State Share in	n Centrally Sponsored	Scheme		
		O	3,773.00			
			,	3,800.07	1,948.28	(-)1,851.79
		S	27.07			
(6)	97	External Aid	ed Projects			
, ,	,	0	2,148.64			
		S	1,219.00	3,350.64	2,401.58	(-)949.06
		R	(-)17.00			
			provision through re- e to saving in other dep		•	on 04 October
		2022 was due	e to saving in other dep	artinentai expe	nanure.	
	103	Seeds				
(7)	03	Experimental	farm and seed sector	performance		
		O	64.95	52.70	44.10	() 9, 50
		R	()12 17	52.78	44.19	(-)8.59
			(-)12.17 provision through re	-annronriation	hv ₹ 12 17 lakh	on 28 March
			ie to saving in wage		-	

Sl. No.	Head		17 CROP HUSBAN	NDRY & RESE Total Grant	EARCH contd Actual Expenditure	Excess (+) Savings (-) (₹ in lakhs)
(0)		Commercial				
(8)	06		gar Development Indu		0.15	()15.40
		O	15.60	15.60	0.17	(-)15.43
(9)	07	Reimbursem	ent of commission rela	ative to sugarcar	ne purchase	
		O	0.01	399.01	358.61	(-)40.40
		S	399.00	2,5,001	200101	()
	109	Extension an	nd Farmers' Training			
(10)			onsored Scheme			
		0	6,697.70			
				6,697.71	4,803.69	(-)1,894.02
		S	0.01			
(11)	95	State Share i	n Centrally Sponsored	Scheme		
()		O	1,006.30	1,006.30	538.05	(-)468.25
(12)	95	Crop Insurar State Share i O	nce n Centrally Sponsored 400.00	Scheme 400.00	323.52	(-)76.48
(13)	02	-	Economics and Statist insurance survey 100.00	ics		
			100.00	20.50	12.50	(-)8.00
		R	(-)79.50			,
			n provision through re- e to saving in other dep			on 27 January
	114	Developmen	t of Oil Seeds			
(14)		•	onsored Scheme			
		0	45.00	45.00	7.25	(-)37.75
	80	General	I Research and Educa	ation		
(15)			ant to Pantnagar Agric	ulture Universit	V	
(10)		O	23,000.00	23,000.00	20,000.00	(-)3,000.00

Sl. No.	Head	Grant No. 17 CROP		RY & RESE otal Grant	ARCH contd Actual Expenditure	Excess (+) Savings (-) (₹ in lakhs)
(16)	09	Establishment of Biotech	C 2	ıte in Patwad	dangar	(m takiis)
		O	0.00	500.00	200.00	(-)300.00
		S	500.00			
(17)	13	Hilly Agriculture Colleg O	ge Jakholi 263.77	263.77	77.85	(-)185.92
(18)	14	Hill Agricultural College		22511	50.44	()252.52
		O	325.14	325.14	52.41	(-)272.73
(19)	15	Food Technology Institu O	ite Doiwala 222.40	222.40	95.63	(-)126.77
(20)	0.5			222.10	73.03	()120.77
(20)	25	Assistance for biotechno O	0.00			
		S	600.00	600.00	400.00	(-)200.00
		Reasons for final saving 2023).	g under the ab	oove heads l	nave not been in	timated (June
	(v)	Instances where the entire	re provision re	mained un-u	itilized:	
		Crop Husbandry				
		Direction and Administr				
(1)	15	Integrated Agricultural V	Village Schemer, 1,200.00	e		
		R (-)		0.00	0.00	0.00
		Reduction in provision 2023 and ₹ 1,139.20 departmental expenditure	lakh on 25 N		•	
(2)		Commercial Crops State-level cane develop	ment advisem	committee		
(2)	03	0	20.00	20.00	0.00	(-)20.00
		During 2020-21 and 2 remained un-utilised.	2021-22 also,	entire prov	vision under the	above head
		Reasons for non-utilisat	tion of entire	provision un	der the above he	eads have not

been intimated (June 2023).

Sl. No.	Head	Expenditure Sav	ccess (+) vings (-) n lakhs)
	(vi)	Excess occurred under the following heads:	i iakiis j
		Crop Husbandry	
	00		
(1)		Direction and Administration Strengthening of Agricultural inputs godown and training centers	
(1)	03	O 547.31	
			(-)11.16
		R 60.80	()11.10
		Augmentation in provision through re-appropriation by ₹ 60.80 lakl	on 10
		March 2023 was due to requirement of fund for wages.	
(2)	12	2 Commission & Council Payments	
		O 40.50	
		52.67 52.57	(-)0.10
		R 12.17	
		Augmentation in provision through re-appropriation by ₹ 12.17 lakl March 2023 was due to requirement of fund for honorarium.	n on 28
(3)	18	8 Mukhya Mantri Raajy Krishi Vikas Yojana O 2,000.00	
		3,139.20 3,139.20	0.00
		R 1,139.20	
		Augmentation in provision through re-appropriation by ₹ 1,139.20 lak March 2023 was due to requirement of fund for other departmental exper	
Cap Vot	oital: ed-		
, 50		Out of final saving of ₹ 2,478.35 lakh, no amount could be anticip surrender.	ated for
	(viii)	In view of final saving of ₹ 2,478.35 lakh, supplementary grant of ₹ lakh obtained in December 2022 proved unnecessary.	1,830.57
	(ix)	Recovery of ₹2,368.77 lakh received under the Capital Voted Grant (A	nnendix-
	()	II)	P P
	(x)	Saving occurred under the following heads:	
	4401 00	Capital Outlay on Crop Husbandry	
		Horticulture and Vegetable Crops	
(1)		2 Development of infrastructure for the University Bharsar	1267.06
		O 500.00 500.00 132.94 (-)367.06

Grant No. 17 CROP HUS	BANDRY & RESEARCH concld.
-----------------------	---------------------------

Sl.	Head	Total Grant	Actual	Excess (+)
No.			Expenditure	Savings (-)
				(₹ in lakhs)

800 Other Expenditure

(2) 98 NABARD Funded

O 1,000.00

S 1,671.81 2,235.22 628.50 (-)1,606.72

R (-)436.59

Reduction in provision through re-appropriation by ₹ 436.59 lakh on 10 March 2023 was due to saving in major works.

Reasons for final saving under the above heads have not been intimated (June 2023).

(xi) Instances where the entire provision remained un-utilized:

4401 Capital Outlay on Crop Husbandry

00

- 113 Agricultural Engineering
- 02 Special grant for Govind Vallabh Pant University of Agriculture and Technology, Pantnagar

500.00 500.00 0.00 (-)500.00

During 2021-22 also, entire provision under the above head remained un-utilised. Reasons for non-utilisation of entire provision under the head have not been intimated (June 2023).

(xii) Excess occurred under the following head:

4401 Capital Outlay on Crop Husbandry

00

103 Seeds

03 Food/Cereals/Oilseeds/expenses including incidental cost of seed

O 1,550.00

1,986.59 1,982.07 (-)4.52

R 436.59

Augmentation in provision through re-appropriation by ₹ 436.59 lakh on 10 March 2023 was due to requirement of fund for material and supply.

Grant No. 18 CO-OPERATIVE

Major Heads Total Grant Actual Excess (+)

Expenditure Saving (-)

(₹ in thousands)

Revenue:

2425 Co-operation

Voted-

Original 1,24,04,86

1,24,79,86 1,12,89,60 (-)11,90,26

Supplementary 75,00

Amount surrendered during the year (March 2023)

Capital:

4425 Capital Outlay on Co-operation

6425 Loans for Co-operation

Voted-

Original 82,00,00

87,00,00 73,00,00 (-)14,00,00

Supplementary 5,00,00

Amount surrendered during the year (March 2023)

NOTES AND COMMENTS

Revenue:

- (i) Out of final saving of ₹ 1,190.26 lakh, no amount could be anticipated for surrender.
- (ii) In view of final saving of ₹ 1,190.26 lakh, supplementary grant of ₹ 75.00 lakh obtained in December 2022 proved unnecessary.
- (iii) Saving occurred under the following heads:

Sl. No.	Head		Total Grant	Actual Expenditure	Excess (+) Savings (-) (₹ in lakhs)
	2425 Co-operation				
	00				
	001 Direction and Adr	ninistration			
(1)	03 General Establish	ment and Superint	endent		
	О	3,675.80	3,675.80	3,183.90	(-)491.90
(2)	05 Cooperative Tribu	ınal			
	0	112.20			
			177.20	100.68	(-)76.52
	S	65.00			

Grant No. 18 CO-OPERATIVE concld.

SI. No.	Head	To	otal Grant	Actual Expenditure	Excess (+) Savings (-) (₹ in lakhs)
(3)	06 Co-operative Election A	Authority			
	0	35.00	35.00	17.51	(-)17.49
	800 Other Expenditure				
(4)	32 Grants payable by Nation	onal Cooperativ	ve Developm	ent Corporation	
	O	2,000.00	2,000.00	1,400.00	(-)600.00

Reasons for final saving under the above heads have not been intimated (June 2023).

Capital:

Voted-

- (iv) Out of final saving of ₹ 1,400.00 lakh, no amount could be anticipated for surrender.
- (v) In view of final saving of ₹ 1,400.00 lakh, supplementary grant of ₹ 500.00 lakh obtained in December 2022 proved unnecessary.
- (vi) Instances where the entire provision remained un-utilized:

4425 Capital Outlay on Co-operation

00

200 Other Investments

(1) 07 Registrar Office Building Construction
O 200.00 200.00 0.00 (-)200.00

6425 Loans for Co-operation

00

108 Loans to Other Cooperatives

(2) 03 One Time Working Capital to Consumer Cooperative Union Limited

O 0.00 500.00 0.00 (-)500.00 S 500.00

Reasons for non-utilisation of entire provision under the above heads have not been intimated (June 2023).

Grant No. 19 RURAL DEVELOPMENT

Major Heads Total Grant Actual Excess (+)

Expenditure Saving (-)

(₹ in thousands)

Revenue:

2501 Special Programmes for Rural Development

2505 Rural Employment

2515 Other Rural Development Programmes

Voted-

Original 11,61,43,99

14,11,78,62 11,56,36,18 (-)2,55,42,44

Supplementary 2,50,34,63

Amount surrendered during the year (March 2023)

The expenditure under Revenue Voted section of the grant does not include ₹ 29,04,00 thousand spent out of advance from the Contingency Fund but not recouped to the fund till the close of the year (**Appendix-I**).

The expenditure under Revenue Voted section of the grant includes ₹ 76,77,99 thousand spent out of advance from the Contingency fund in previous years which have been recouped during the financial year 2022-23.

Capital:

4515 Capital Outlay on Other Rural Development Programmes

Voted-

Original 25,37,69,38

28,87,69,38 18,51,71,56 (-)10,35,97,82

Supplementary 3,50,00,00

Amount surrendered during the year (March 2023)

NOTES AND COMMENTS

Revenue:

- (i) Out of final saving of ₹ 25,542.44 lakh, no amount could be anticipated for surrender.
- (ii) In view of final saving of ₹ 25,542.44 lakh, supplementary grant of ₹ 25,034.63 lakh obtained in December 2022 proved unnecessary.

Grant No.	19	RURAL	DEVEL	OPMENT	contd

		Grant No. 1	9 RURAL D	DEVELOPMEN	T contd	
Sl.	Head			Total Grant	Actual	Excess (+)
No.					Expenditure	Savings (-)
1 10.					Expenditure	
	····	TD1 : .		1 41 D	T 7 + 1 G + 1	(₹ in lakhs)
	(iii)	There was a persiste		ler the Revenue	Voted Section o	f the grant for
		last five years as und	er-			
					(₹ in lakhs)	
		Year	Budget	Expenditure	Savings	
			Provision	1	J	
		2017-18	1,21,225.33	65,443.91	55,781.42	
		2018-19	1,00,400.58	79,809.17	20,591.41	
		2019-20	1,02,613.11	68,316.43	34,296.68	
		2020-21	1,02,482.02	77,291.18	25,190.84	
		2021-22	1,04,666.13	75,873.15	28,792.98	
	(iv)	Saving occurred under	er the following	ng heads:		
	2501	Special Programme	s for Rural I	Development		
	06	Self Employment Pro	grammes			
	102	National Rural Livel	ihood Missior	1		
(1)	01	Centrally Sponsored	Scheme			
		0	5,635.18	5,635.18	3,459.28	(-)2,175.90
(2)	02	Cell constituted unde	er National Ru	ıral Livelihood I	Mission Scheme	
		0	76.35	76.35	22.17	(-)54.18
(3)	95	State Share in Centra	ally Sponsored	d Scheme		
		O	530.96	530.96	356.74	(-)174.22
	2515	Other Rural Develo	nment Progr	ammes		
	00		pinene i rogi			
		Direction and Admin	istration			
(4)		Establishment of rura		at handquartare/r	ragional office	
(.)	03	_	•	•	•	()110.62
		O	512.50	512.50	401.87	(-)110.63
(5)	05	Rural Engineering Se	ervices			
` /	0.0	0	5,414.81	5,414.81	4,715.10	(-)699.71
			2,111.01	3,111.01	1,713.10	()0))./1
	003	Training				
(6)	03	Training of personne	l (Regional/D	istrict Rural De	velopment Institu	ıte)
		0	1,057.73	1,057.73	914.79	(-)142.94
			,	,		.,
	101	Panchayati Raj				
(7)		Van Panchayat				
		0	28.60	28.60	22.74	(-)5.86
				_0.00		()=:=0

Grant No. 19 RURAL DEVELOPMENT contd...

		Grant No. 19 RURAL I	DEVELOPMEN	T contd	
Sl.	Head		Total Grant	Actual	Excess (+)
No.				Expenditure	Savings (-)
				Expenditure	(₹ in lakhs)
(0)	1.0	O.D. 1 (M. '. ' C.11			(\ III lakiis)
(8)	18	Panchayat Monitoring Cell			
		O 70.30			
			71.55	61.30	(-)10.25
		S 1.25			. ,
		1.23			
(0)	20		1 (XY'11 D	1	
(9)	20	Transfer staff under Kshetra Panc	nyat (Village Pan	ichayat Officer, A	Assistant
		Development Officer Panchayat)			
		O 6,738.00	6,738.00	5,430.06	(-)1,307.94
	102	2 Community Development			
(10)		•			
(10)	01	Centrally Sponsored Scheme			
		O 23,200.02			
		S 4,528.40	24,820.56	14,179.46	(-)10,641.10
		R (-)2,907.86			
		Reduction in provision through	re-annronriation	by ₹ 2.907.86	lakh on 13
				•	
		September 2022 was due to saving	g in other departh	nentai expenditur	e.
(11)	03	District/Block Establishment			
		O 16,978.76	16,978.76	14,657.91	(-)2,320.85
		ŕ	•	ŕ	
(12)	05	Establishment of Pradhan Mantri	Gram Sadak Vois	nna	
(12)	0.		•		()1 220 10
		O 8,624.90	8,624.90	7,304.72	(-)1,320.18
(13)	18	Establishment of State level cell for	or monitoring the	NREGA scheme	e
		O 45.14	45.14	37.15	(-)7.99
					()
(14)	25	Bandira Amma Bhojanalaya subsidy	, novment		
(17)	20	* * *		61.50	()220.22
		O 400.00	400.00	61.78	(-)338.22
(15)	32	Establishment of poverty employn	nent cell and elev	ation capacity de	evelopment
		O 1,565.93	1,565.93	1,200.03	(-)365.90
		-,2 02 12 2	_,,	-,	()= ====
(16)	2/	Dynal dayalammant and microtion			
(10)	34	Rural development and migration		110.15	() 40 0 7
		O 160.50	160.50	112.45	(-)48.05
(17)	95	State Share in Centrally Sponsored	d Scheme		
		O 3,895.38			
		S 280.93	3,547.40	1,938.78	(-)1,608.62
			3,347.40	1,930.70	(-)1,000.02
		R (-)628.91		. -	
		Reduction in provision through	re-appropriation	n by ₹ 628.91	lakh on 13
		September 2022 was due to saving	g in other departn	nental expenditur	e.
		-	-	-	
		Reasons for final saving under the	ne above heads h	nave not been in	timated (June
		2023).			
		,			

Grant No. 19 RURAL DEVELOPMENT contd...

Sl.	Head	Total Grant	Actual	Excess (+)
No.			Expenditure	Savings (-)
				(₹ in lakhs)

(v) Instances where the entire provision remained un-utilized:

2515 Other Rural Development Programmes

00

- 102 Community Development
- (1) 42 Village Development Master Plan

O 0.00 500.00 0.00 (-)500.00 S 500.00

(2) 43 Marketing and Branding of S.S.G Products

O 0.00 200.00 0.00 (-)200.00 S 200.00

Reasons for non-utilisation of entire provision under the above heads have not been intimated (June 2023).

(vi) Excess occurred under the following head:

2505 Rural Employment

- 02 Rural Employment Guarantee Scheme
- 101 National Rural Employment Guarantee Scheme
- 01 Centrally Sponsored Scheme

O 17,000.01

S 13,763.88 33,671.75 31,675.29 (-)1,996.46

R 2.907.86

Augmentation in provision through re-appropriation by ₹ 2,907.86 lakh on 13 September 2022 was due to requirement of fund for other departmental expenditure.

Capital:

- (vii) Out of final saving of ₹ 1,03,597.82 lakh, no amount could be anticipated for surrender.
- (viii) In view of final saving of ₹ 1,03,597.82 lakh, supplementary grant of ₹ 35,000.00 lakh obtained in December 2022 proved unnecessary.

Sl. No.	Head		19 RURAL D	Total Grant	T contd Actual Expenditure	Excess (+) Savings (-) (₹ in lakhs)
	(ix)	Saving occurred un	der the followin	g heads:		
	4515	Capital Outlay on	Other Rural D	evelopment Pr	ogrammes	
	00	-		-		
	102	Community Develo	pment			
(1)	01	Centrally Sponsore	d Scheme			
		O	1,84,000.01	1,84,000.01	1,29,716.00	(-)54,284.01
(2)	05	Payment for excess	expenditure un	der PMGSY		
		O	2,000.00			
				10,000.00	460.63	(-)9,539.37
		R	8,000.00			
		Augmentation in p	rovision throug	h re-appropriat	ion by ₹ 8,000.0	00 lakh on 15
		December 2022 wa	s due to require	ment of fund for	r major works.	
(3)	07	MLA Fund				
		O	25,968.25	25,968.25	20,328.00	(-)5,640.25
(4)	95	State Share in Centr	rally Sponsored	Scheme		
		O	20,478.71	20,478.71	14,551.54	(-)5,927.17
			•	•	•	. , ,

(5) 96 Top-up against previous schemes O

0.00

S 35,000.00 30,700.00 7,961.89 (-)22,738.11

R (-)4,300.00

Reduction in provision through re-appropriation by ₹ 4,300.00 lakh on 31 March 2023 was due to saving in major works.

103 Rural Development

(6) 02 Construction of residential /Non residential building of rural works department O 82.38 82.38 42.00 (-)40.38

> Reasons for final saving under the above heads have not been intimated (June 2023).

Sl. No.	Head (x)	Grant No. 19 I	RURAL DEVELOPME Total Grant re provision remained un-	Actual Expenditure	Excess (+) Savings (-) (₹ in lakhs)
(1)	00 102	Capital Outlay on Other Community Development Payment of land acquisit O 1	nt		
		R (-) Reduction in provision December 2022 and ₹ 50 purchase.		on by ₹ 8,000.00	
(2)	15	Construction of Office B Authority O During 2021-22 also, ent Reasons for non-utilisat been intimated (June 202	500.00 500.00 tire provision under the a	0.00 bove head remaind	(-)500.00 ed un-utilised.
(1)	00 102	Excess occurred under the Capital Outlay on Other Community Developmen	er Rural Development P	Programmes	
(1)	12	•	700.00 1,299.14 599.14 sion through re-appropri- requirement of fund for n	ation by ₹ 599.1	(-)226.19 4 lakh on 28

(2) 21 Pradhan Mantri Gram Sadak Yojana Emergency Fund O 1,500.00

5,800.00 2,545.55 (-)3,254.45

4,300.00 R

Augmentation in provision through re-appropriation by ₹ 4,300.00 lakh on 31 March 2023 was due to requirement of fund for major works.

Grant No. 20 IRRIGATION & FLOOD

Major Heads

Total Grant/ Actual Excess (+)

Appropriation Expenditure Saving (-)

(₹ in thousands)

Revenue:

2700 Major Irrigation
2701 Medium Irrigation
2702 Minor Irrigation

2711 Flood Control and Drainage

Voted-

Original 5,66,31,84

5,66,31,84 4,94,17,53 (-)72,14,31

Supplementary ...

Amount surrendered during the year (March 2023)

Charged-

Original *3,00,00*

3,00,00 41,60 (-)2,58,40

Supplementary ...

Amount surrendered during the year (March 2023) .

Capital:

4700 Capital Outlay on Major Irrigation

4701 Capital Outlay on Medium Irrigation

4702 Capital Outlay on Minor Irrigation

4711 Capital Outlay on Flood Control Projects

Voted-

Original 7,59,87,03

7,59,87,03 3,54,94,38 (-)4,04,92,65

Supplementary ...

Amount surrendered during the year (March 2023) ...

NOTES AND COMMENTS

Revenue:

Voted-

(i) Out of final saving of ₹ 7,214.31 lakh, no amount could be anticipated for surrender.

Grant No	20	IRRIGATION & FLOOD contd	
CTIAIII NO.	211	INNICTATION & PLANTICOLO	

		Grant No.	20 IRRIGAT	TION & FLOO	D contd	
Sl.	Head			Total Grant	Actual	Excess (+)
No.					Expenditure	Savings (-)
					_	(₹ in lakhs)
	(ii)	There was a persist	ent saving und	ler the Revenue	Voted Section of	f the grant for
		last five years as un	der-			
					(₹ in lakhs)	
		Year	Budget Provision	Expenditure	Savings	
		2017-18	44,419.71	40,761.96	3,657.75	
		2018-19	50,017.70	42,796.45	7,221.25	
		2019-20	57,771.57	42,394.43	15,377.14	
		2020-21	55,926.05	43,072.99	12,853.06	
		2021-22	52,041.81	44,536.08	7,505.73	
	(iii)	Saving occurred un	der the followi	ng heads:		
	2700	Major Irrigation				
		General				
		Direction and Adm	inistration			
(1)	02	Direction				
		O	4,811.00			
				4,786.00	4,161.51	(-)624.49
		R	(-)25.00			
		Reduction in provi	-		•	on 22 March
		2023 was due to say	ving in other de	epartmental expe	enditure.	
(2)	0.2	E E . 11:1				
(2)	03	Executive Establish				
		O	28,567.00	28,592.00	24,041.45	(-)4,550.55
		R	25.00	28,392.00	24,041.43	(-)4,330.33
		Augmentation in p		igh re-annronria	ation by ₹ 25.00) lakh on 22
		March 2023 was d				
		specialized services	•	ient of fund for	payment for pre	nessional and
(3)	04	Establishment for d	aily wages wo	rkers and worksh	ons nersonals (Ir	rigation
	UT	deptt.) one time pro		more and worksh	iopo personais (ii	1.5411011

150.00 150.00 133.15 (-)16.85

(4)

05 Establishment Irrigation Advisory Committee O 18.84 18 18.84 3.21 (-)15.63

005 Survey

(5) 02 Construction for DPR O 400.00 400.00 189.96 (-)210.04

Sl. No.	Head	Grant No. 20		N & FLOOD otal Grant	contd Actual Expenditure	Excess (+) Savings (-) (₹ in lakhs)
		Medium Irrigation-				()
		General Direction and Administ	tration			
(6)		Small construction wor		canal, lift sc	heme	
	-	0	200.00	200.00	5.03	(-)194.97
	2702	Minor Irrigation				
		Ground water				
(7)		Investigation	. 1		1	
(7)	03	Development assessment O	nt and strength 3,577.28	ening of ground 3,577.28	nd water survey 3,184.86	(-)392.42
		O	3,377.20	3,311.20	3,104.00	(-)392.42
	80	General				
		Investigation				
(8)	01	Centrally Sponsored Sc		••••		()
		O	224.00	224.00	83.57	(-)140.43
		Reasons for final savir 2023).	ng under the al	oove heads h	ave not been int	imated (June
	(iv)	Instances where the ent	ire provision re	emained un-ut	tilized:	
		Major Irrigation				
		General				
(1)		Direction and Administ External aided project	tration			
(1))	O	1,000.00	1,000.00	0.00	(-)1,000.00
		During 2020-21 and	*	*		. , ,
		remained un-utilised.		•		
	2702	Minor Irrigation				
	-	Ground water				
(2)		Investigation	G :			
(2)	05	Minor Irrigation Adviso O	ory Committee 14.16	14.16	0.00	(-)14.16
		During 2020-21 and				` '
		remained un-utilised.	,	F-2		
,_,						

During 2020-21 and 2021-22 also, entire provision under the above head remained un-utilised.

06 For the construction of DPR
O 10.00 10.00 0.00 (-)10.00
During 2020-21 and 2021-22 also, entire provision under the above head remained un-utilised.

Reasons for non-utilisation of entire provision under the above heads have not been intimated (June 2023).

(3)

Sl.	Head	Total Grant/ Actual	Excess (+)
No.		Appropriation Expenditure	Savings (-)
			(₹ in lakhs)

Revenue:

Charged-

- (v) Out of final saving of ₹ 258.40 lakh, no amount could be anticipated for surrender.
- (vi) Saving occurred under the following head:

2700 Major Irrigation

- 80 General
- 001 Direction and Administration
- 03 Executive Establishment

O 300.00 300.00 41.60 (-)258.40 Reasons for final saving under the head have not been intimated (June 2023).

Capital:

Voted-

- (vii) Out of final saving of ₹ 40,492.65 lakh, no amount could be anticipated for surrender.
- (viii) Saving occurred under the following heads:

4700 Capital Outlay on Major Irrigation

- 02 Construction of Tube Well, Canal and Short Canal
- 001 Direction and administration
- (1) 98 NABARD funded

O 15,000.00

11,950.56 11,412.59 (-)537.97

R (-)3,049.44

Reduction in provision through re-appropriation by ₹ 3,049.44 lakh on 30 January 2023 was due to saving in major works.

- 13 Saung Dam Construction
- 001 Direction and Administration
- (2) 02 Other expenses

O 12,000.00

7,000.00

271.87

(-)6,728.13

R (-)5,000.00

Reduction in provision through re-appropriation by ₹ 5,000.00 lakh on 14 February 2023 was due to saving in land purchase.

- 18 Construction/Modernization of Dam/Barrage
- 001 Direction and Administration
- (3) 02 Other expenses

O 1,000.00 1,000.00 268.87 (-)731.13

		Grant No. 20	IRRIGAT	TON & FLOOD	contd	
Sl.	Head			Total Grant	Actual	Excess (+)
No.					Expenditure	Savings (-)
					Expendicure	(₹ in lakhs)
	90	General				(\ III Iakiis)
		Direction and Adminis		_		
(4)	04	Funds for NPV/Land A	Acquisition f	for Jamrani Dam	Project	
		0	22,000.00	22,000.00	430.83	(-)21,569.17
	4701	Capital Outlay on Me	edium Irrig	ation		
	00	- ··· ,				
		Direction and Adminis	tration			
(5)				an aanaanvatian a	and duintrina vyota	um ata
(3)	02	Construction of Reserv			•	
		O	700.00	700.00	76.65	(-)623.35
(6)	05	Regeneration and cons	truction wor	rk of rivers and la	akes	
		0	1,500.00			
				300.00	230.73	(-)69.27
		R (-)1,200.00			
		Reduction in provision	* *	re-annronriation	by ₹ 1.200.00	lakh on 06
		December 2022 was du	_		by (1,200.00	lakii oli oo
		December 2022 was di	ie to saving	in major works.		
	80	General				
	001	Direction and Adminis	tration			
(7)		Flood Plain Zoning				
(-)	01	0	300.00	300.00	97.48	(-)202.52
		O	300.00	300.00	<i>71.</i> 1 0	(-)202.32
(8)	0.5	T	•			
(8)	05	Inspection/office build	-			
		0	300.00	300.00	34.18	(-)265.82
(9)	06	Treatment of Balia Nal	a			
		0	2,000.00			
			ŕ	650.00	68.35	(-)581.65
		R (-)1,350.00			()======
		Reduction in provision	, ,	annranriation by	₹ 1 250 00 lokb	on 22 March
		_	_		\ 1,550.00 lakii	OII 22 IVIaiCII
		2023 was due to saving	g in major w	orks.		
	005	Survey and Investigation	on			
(10)	03	Construction work				
		0	150.00	150.00	62.76	(-)87.24
						()
	4702	Capital Outlay on Mi	nor Irrigati	ion		
	00	Capital Outlay on Mil	noi iiiigati	1011		
		Comfood Wet				
(1.1)		Surface Water	1			
(11)	01	Centrally Sponsored So				
		O	4,000.00	4,000.00	2,049.68	(-)1,950.32

Sl. No.	Head		Total Grant	Actual Expenditure	Excess (+) Savings (-) (₹ in lakhs)
(12)	95	State Share in Centrally Sponsored	Scheme		,
		O 800.00	800.00	227.75	(-)572.25
(10)		Ground Water			
(13)	01	Centrally Sponsored Scheme O 2,200.00			
		- ()-0000	1,500.00	514.00	(-)986.00
		R (-)700.00	1	3 7 00 00 1 11	06.0 + 1
		Reduction in provision through re- 2022 was due to saving in major w		7 (700.00 lakh (on 06 October
(14)		Other Expenditure NABARD			
	, ,	O 2,200.00	2,200.00	1,011.70	(-)1,188.30
(15)	<i>01</i> 103	Capital Outlay on Flood Control Flood Control Civil Works Centrally Sponsored Scheme	Projects		
		O 1,500.00	1,500.00	277.39	(-)1,222.61
		Reasons for final saving under the 2023).	e above heads h	ave not been in	timated (June
	(ix)	Instances where the entire provisio	n remained un-u	tilized:	
	4700	Capital Outlay on Major Irrigati	on		
(1)	001	Direction and Administration Centrally Sponsored Scheme			
		O 800.01 During 2019-20 to 2021-22 also, enun-utilised.	800.01 ntire provision u	0.00 inder the above l	(-)800.01 nead remained
(2)	95	State Share in Centrally Sponsored O 100.00 During 2021-22 also, entire provisi	100.00	0.00	(-)100.00
		During 2021-22 also, entire provisi	on unucl the abo	ove near temann	ca un-uninscu.

Grant No. 20 IRRIGATION & FLOOD contd... SI. Head Total Grant Actual Excess (+) No. Expenditure Savings (-) (₹ in lakhs) 15 Rehabilitation of Tehri Dam Project 001 Direction and Administration

(3) 02 Other expenses

O 25.00 25.00 0.00 (-)25.00 During 2020-21 and 2021-22 also, entire provision under the above head remained un-utilised.

- 80 General
- 001 Direction and Administration
- (4) 97 External aided project

O 1,000.00 1,000.00 0.00 (-)1,000.00 During 2020-21 and 2021-22 also, entire provision under the above head remained un-utilised.

4701 Capital Outlay on Medium Irrigation

- 80 General
- 003 Training
- (5) 04 Up-gradation of Training Center/Research work

O 50.00 50.00 0.00 (-)50.00 During 2021-22 also, entire provision under the above head remained un-utilised.

- 004 Research programme
- (6) 03 Construction Work

O 50.00 50.00 0.00 (-)50.00 During 2021-22 also, entire provision under the above head remained un-utilised.

- 190 Investments in Public Sector and other Undertakings
- (7) 03 Share capital of Uttarakhand Project Development and Construction Corporation

O 100.00 100.00 0.00 (-)100.00 During 2021-22 also, entire provision under the above head remained un-utilised.

4711 Capital Outlay on Flood Control Projects

- 01 Flood Control
- 103 Civil Works
- (8) 95 State Share in Centrally Sponsored Scheme

O 150.00 150.00 0.00 (-)150.00

Reasons for non-utilisation of entire provision under the above heads have not been intimated (June 2023).

Sl. Head Total Grant Actual Excess (+)
No. Expenditure Savings (-)
(₹ in lakhs)

(x) Excess occurred under the following heads:

4702 Capital Outlay on Minor Irrigation

00

102 Ground Water

(1) 95 State Share in Centrally Sponsored Scheme

O 247.00

947.00 297.11 (-)649.89

R 700.00

Augmentation in provision through re-appropriation by ₹ 700.00 lakh on 06 October 2022 was due to requirement of fund for major works.

4711 Capital Outlay on Flood Control Projects

- 01 Flood Control
- 103 Civil Works
- (2) 07 Editing flood protection works during the monsoon period/Rebuilding damaged alliances/construction of flood protection works

O 1,500.00

9,050.00 9,005.34 (-)44.66

R 7,550.00

Augmentation in provision through re-appropriation by ₹ 1,200.00 lakh on 16 December 2022, ₹ 5,000.00 lakh on 14 February 2023 and ₹ 1,350.00 lakh on 22 March 2023 was due to requirement of fund for major works.

(3) 98 NABARD Funded

O 5,000.00 8,049.44 7,909.20 (-)140.24

R 3,049.44

Augmentation in provision through re-appropriation by ₹ 3,049.44 lakh on 30 January 2023 was due to requirement of fund for major works.

(xi) Suspense Transactions: The minor head 'Suspense' is not a final head of account. It accommodates interim transactions where further payments or adjustments of value are necessary before the transactions can be considered completed and finally accounted for. Accordingly, the transactions under the head, if not adjusted to the final head of account, are carried forward from year to year. The Suspense head has three sub-divisions, viz. (1) Stock (2) Miscellaneous Works Advances & (3) Workshop Suspense.

Grant No. 20 IRRIGATION AND FLOOD concld.

The nature of Suspense transactions and their accounting are explained below:

- (1) **Stock:** This head is debited with the value of material received for stock purposes and not any particular work. It is credited with the value of material issued to works or sold or transferred to other divisions. This head will, therefore, show debit balance representing the book value of material held in stock plus unadjusted charges connected with the manufacture of material, if any,
- (2) **Miscellaneous Works Advance:** This head comprises debit for the value of stores on credit, expenditure incurred on deposit works in excess of deposit received, loss of cash or stores not written off, sum recoverable form Government servants, etc. The debit balances under this head, therefore, represent recoverable amounts.
- (3) **Workshop Suspense:** The charges for jobs executed or other operations in departmental workshop are debited to this head pending their recovery or adjustment.

An analysis of the Suspense Transactions of Irrigation Department for the year 2022-23 is given in **Appendix-III and IV**.

Grant No. 21 ENERGY

Major Heads Total Grant Actual Excess (+)

Expenditure Saving (-)

(₹ in thousands)

Revenue:

2801 Power

2810 New and Renewable Energy

Voted-

Original 31,30,34

31,30,34 16,66,64 (-)14,63,70

Supplementary ...

Amount surrendered during the year (March 2023)

Capital:

4801 Capital Outlay on Power Projects

6801 Loans for Power Projects

Voted-

Original 4,51,44,19

4,51,44,19 1,32,49,34 (-)3,18,94,85

Supplementary ...

Amount surrendered during the year (March 2023) ...

NOTES AND COMMENTS

Revenue:

- (i) Out of final saving of ₹ 1,463.70 lakh, no amount could be anticipated for surrender.
- (ii) There was a persistent saving under the Revenue Voted Section of the grant for last five years as under-

		(₹	₹ in lakhs)
Year	Budget	Expenditure	Savings
	Provision		
2017-18	1,151.21	1,129.08	22.13
2018-19	1,323.86	1,110.86	213.00
2019-20	1,420.13	1,263.81	156.32
2020-21	2,431.70	2,054.48	377.22
2021-22	1,421.54	1,310.32	111.22

Grant No. 21 ENERGY contd...

Sl.	Head	Total Grant	Actual	Excess (+)
No.			Expenditure	Savings (-)
				(₹ in lakhs)

(iii) Saving occurred under the following head:

2810 New and Renewable Energy

- 02 Solar Energy
- 102 Solar Photovoltaic Programme
- 03 Assistance to UREDA for Solar Photovoltaic Scheme

O 2,000.00 2,000.00 540.00 (-)1,460.00 Reasons for final saving under the above head have not been intimated (June 2023).

Capital:

Voted-

- (iv) Out of final saving of ₹ 31,894.85 lakh, no amount could be anticipated for surrender.
- (v) Saving occurred under the following heads:

4801 Capital Outlay on Power Projects

- 01 Hydel Generation
- 190 Investments in Public Sector and Other undertakings
- (1) 01 Centrally Sponsored Scheme

O 21,000.00 21,000.00 3,858.00 (-)17,142.00

(2) 06 Investment in UJVNL for Hydroelectric Projects

O 5,000.00 5,000.00 375.00 (-)4,625.00

(3) 95 State Share in Centrally Sponsored Scheme

O 2,300.00 2,300.00 16.34 (-)2,283.66

Reasons for final saving under the above heads have not been intimated (June 2023).

(vi) Instances where the entire provision remained un-utilized:

4801 Capital Outlay on Power Projects

- 01 Hydel Generation
- 190 Investments in Public Sector and Other undertakings
- (1) 10 For Hydro Project Investment in Kisau Corporation Limited

O 100.00 100.00 0.00 (-)100.00

During 2021-22 also, entire provision under the above head remained un-utilised.

Grant No. 21 ENERGY concld.

Sl.		,	Total Grant	Actual	Excess (+)
No.				Expenditure	Savings (-)
					(₹ in lakhs)
(2)	12 Investment in Tuni Ara	kot Hydroele	ctric Project		
	O	500.00	500.00	0.00	(-)500.00
	During 2021-22 also, er	ntire provision	n under the ab	ove head remain	ed un-utilised.
	05 Transmission and Distr	ibution			
	190 Investments in Public S	ector and oth	er undertaking	rs.	
(3)	97 External Aided Projects		2	,	
	O		2,744.14	0.00	(-)2,744.14
	During 2018-19 to 2021 un-utilised.	1-22 also, ent	ire provision u	ander the above l	. , ,
	6801 Loans for Power Proj	ects			

00

190 Loans to Public Sector and Other Undertakings

(4) 97 Externally Aided Scheme

O 4,500.00 4,500.00 0.00 (-)4,500.00

Reasons for non-utilisation of entire provision under the above heads have not been intimated (June 2023).

Grant No. 22 PUBLIC WORKS

Major Heads

Total Grant/ Actual Excess (+)

Appropriation Expenditure Saving (-)

(₹ in thousands)

...

Revenue:

2059 Public Works2216 Housing

3054 Roads and Bridges

Voted-

Original 9,93,06,50

10,49,43,22 9,02,35,38 (-)1,47,07,84

Supplementary 56,36,72

Amount surrendered during the year (March 2023)

Charged-

Original 10,78,30

10,78,30 6,32,56 (-)4,45,74

Supplementary ...

Amount surrendered during the year (March 2023)

Capital:

4059 Capital Outlay on Public Works5054 Capital Outlay on Roads and Bridges

Voted-

Original 13,45,80,00

15,65,80,00 12,35,13,74 (-)3,30,66,26

Supplementary 2,20,00,00

Amount surrendered during the year (March 2023)

NOTES AND COMMENTS

Revenue:

- (i) Out of final saving of ₹ 14,707.84 lakh, no amount could be anticipated for surrender.
- (ii) In view of final saving of ₹ 14,707.84 lakh, supplementary grant of ₹ 5,636.72 lakh obtained in December 2022 proved unnecessary.

Grant No.	22	PURLI	C WORKS	contd
THAIL NO.	~~			COMMING

		Grant No.	. 22 PUBL	IC WORKS co	ntd	
Sl.	Head			Total Grant	Actual	Excess (+)
No.					Expenditure	Savings (-)
110.					Expenditure	
						(₹ in lakhs)
	(iii)	There was a persistent	t saving und	er the Revenue	Voted Section o	f the grant for
		last five years as under	r-			
				((₹ in lakhs)	
		Year	Budget	Expenditure	Savings	
			rovision	Expenditure	Savings	
				(4.102.60	(2 (2) 4	
		2017-18	70,545.93	64,183.69	6,362.24	
		2018-19	87,536.29	71,630.12	15,906.17	
		2019-20	89,328.10	66,667.78	22,660.32	
		2020-21	98,685.65	76,969.95	21,715.70	
		2021-22	,06,748.33	86,777.70	19,970.63	
			,	,	,	
	(iv)	Saving occurred under	the following	ng heads:		
	(11)	saving occurred under		ig neads.		
	2059	Public Works				
		General				
		Direction and Adminis	atuati au			
(1)			stration			
(1)	03	Direction	7 000 00			
		O	5,999.00			
				6,005.72	5,323.06	(-)682.66
		S	6.72			
(2)	05	Payment of Wages to	Work charge	d Employees		
		O	800.00	800.00	582.92	(-)217.08
						. ,
	051	Construction				
(3)		Development/Construc	ction Work F	Division		
(-)	05	O	48,837.50	211101011		
		O	70,037.30	49,049.18	41,705.79	(-)7,343.39
		D	211.60	45,045.16	41,703.79	(-)7,343.39
		R	211.68	1 .	1 = 011.6	0 1 11 05
		Augmentation in prov				
		August 2022 was due	to requireme	nt of fund for ut	ility bill paymen	t.
	052	Maintenance and Repa	ira			
(4)		-		1 ! 4	. C . CC 1 1 1	NI 1
(4)	02	Circuit House oversig	int building a	ind maintenance	of office building	igs - Normai
		and special repairs				
		0	270.00	270.00	183.79	(-)86.21
	2216	Housing				
		General				
		Direction and Adminis	stration			
(5)		Maintenance of Gover		ential/non resid	ential huildings	
(-)	03	O	800.00	800.00	675.48	(-)124.52
		O	000.00	000.00	0/3.48	(-)124.32

Grant No. 22 PUBLIC WORKS contd...

Head			Total Grant	Actual Expenditure	Excess (+) Savings (-) (₹ in lakhs)
3054	Roads and Bridges				`
01	National Highways				
337	Road Works				
01	Centrally Sponsored	Scheme			
	O	5,000.00	5,000.00	151.19	(-)4,848.81
03	State Highways				
337	Road Works				
04	Outsourcing arranger	ments for moto	or road maintena	ance	
	0	550.00			
			970.00	651.43	(-)318.57
	S	420.00			
04	District and Other Re	oads			
337	Road Works				
05	Outsourcing arranger	ments for moto	or road maintena	ance	
	O	530.00			
			238.32	225.65	(-)12.67
	R	(-)291.68			
	3054 01 337 01 03 337 04	3054 Roads and Bridges 01 National Highways 337 Road Works 01 Centrally Sponsored O 03 State Highways 337 Road Works 04 Outsourcing arranger O S 04 District and Other Ro 337 Road Works 05 Outsourcing arranger O	3054 Roads and Bridges 01 National Highways 337 Road Works 01 Centrally Sponsored Scheme O 5,000.00 03 State Highways 337 Road Works 04 Outsourcing arrangements for mote O 550.00 S 420.00 04 District and Other Roads 337 Road Works 05 Outsourcing arrangements for mote O 530.00 R (-)291.68	3054 Roads and Bridges 01 National Highways 337 Road Works 01 Centrally Sponsored Scheme O 5,000.00 5,000.00 03 State Highways 337 Road Works 04 Outsourcing arrangements for motor road maintena O 550.00 970.00 S 420.00 04 District and Other Roads 337 Road Works 05 Outsourcing arrangements for motor road maintena O 530.00 238.32 R (-)291.68	### Supenditure 3054 Roads and Bridges

Reduction in provision through re-appropriation by ₹ 211.68 lakh on 05 August 2022 and ₹ 80.00 lakh on 15 March 2023 was due to saving in maintenance.

Reasons for final saving under the above heads have not been intimated (June 2023).

Revenue: Charged-

- (v) Out of final saving of ₹ 445.74 lakh, no amount could be anticipated for surrender.
- (vi) There was a persistent saving under the Revenue Charged Section of the appropriation for last five years as under-

			(₹ in lakhs)
Year	Budget	Expenditure	Savings
	Provision		
2017-18	730.00	334.80	395.20
2018-19	1,100.00	486.57	613.43
2019-20	746.00	469.00	277.00
2020-21	1,100.00	753.89	346.11
2021-22	972.00	855.21	116.79

Sl. No.	Head	Grant No. 2	Tot	WORKS co cal Grant/ copriation	Actual	Excess (+) Savings (-) (₹ in lakhs)
	(vii)	Saving occurred under the	e following he	ads:		(\ III lakiis)
(1)	80 001	Housing General Direction and Administrat Rajbhawan (Dehradun and O		196.30	137.94	(-)58.36
(2)	<i>04</i> 337	Roads and Bridges District and Other Roads Road Works	nta (Chanca)			
(2)	06	Payment of Decree to cou O	tts (Charge) 500.00	500.00	146.74	(-)353.26
		Reasons for final saving 2023).	under the ab	ove heads l	have not been i	intimated (June
Cap Vote	ital: ed-					
	(viii)	Out of final saving of ₹ surrender.	33,066.26 la	akh, no am	ount could be	anticipated for
	(ix) (x)	In view of final saving of lakh obtained in December Saving occurred under the	er 2022 prove	d unnecessa		of ₹22,000.00
		Capital Outlay on Public	c Works			
(1)	051	General Construction Public Works (new works) 10.00	10.00	0.20	(-)9.80
	5054				0.20	(-)9.80
	03	Capital Outlay on Roads State Highways Bridges	s and Bridge	S		
(2)	03	Strengthening and constru O 1	ection of bridg ,500.00	ges 1,500.00	1,174.23	(-)325.77
(2)	337	District & Other Roads Road Works				
(3)	01	Centrally Sponsored Sche O 34	,000.00	41,000.00	33,434.24	(-)7,565.76
		S 7	,000.00	11,000.00	33,737.27	(-)1,303.10

Grant No. 22 PUBLIC WORKS contd... Total Grant

Sl. No.	Head		7	Total Grant	Actual Expenditure	Excess (+) Savings (-) (₹ in lakhs)
(4)	98	NABARD Funded				,
		O	33,000.00	33,000.00	16,047.45	(-)16,952.55
		Reasons for final saving under the above heads have not been intimated (June 2023).				
	(xi)	Instances where the entire provision remained un-utilized:				
	5054	4 Capital Outlay on Roads and Bridges				
	04 District & Other Roads					
	337	Road Works				
(1)	06 Provision for the treatment of chronic slip zone					
		O	500.00			
				403.79	0.00	(-)403.79
		R	(-)96.21			
		Reduction in provision	on through re-a	ppropriation l	oy ₹ 96.21 lakh	on 13 March
		2023 was due to savin	ig in major worl	ζS.		
(2)	97	97 Strengthening under external aided project/ADB/World Bank aided project				
		O	60.00	60.00	0.00	(-)60.00
	05	Roads				
	337	Road Works				
(3)	03	Laying of Ducts in ma	ajor urban cities			
		O	500.00	500.00	0.00	(-)500.00
	During 2019-20 to 2021-22 also, entire provision under the above					ead
		remained un-utilised.				
	80	General				
		Investments in Public sector and other undertakings				
(4)	03 Share Capital to Uttarakhand Infrastructure DevelopmentCorporation/Centage					on/Centage
		for Central Governme	nt work			
		O	100.00	100.00	0.00	(-)100.00
		During 2019-20 to 202	21-22 also, entir	re provision u	nder the above h	ead
		remained un-utilised.		-		
		Reasons for non-utilisation of entire provision under the above heads have not				
		been intimated (June 2		provision un	der the above h	cads have not
		occii intimateu (Julie 2	2023 j.			

Grant No. 22 PUBLIC WORKS concld.

Sl. Head Total Grant Actual Excess (+)
No. Expenditure Savings (-)
(₹ in lakhs)

(xii) Excess occurred under the following head:

5054 Capital Outlay on Roads and Bridges

- 04 District & Other Roads
- 337 Road Works
 - 05 Reconstruction of roads damaged from floods and landslides

O 2,350.00

2,446.21 2,429.12 (-)17.09

R 96.21

Augmentation in provision through re-appropriation by ₹ 96.21 lakh on 13 March 2023 was due to requirement of fund for major works.

(xiii) Suspense Transactions: The minor head 'Suspense' is not a final head of account. It accommodates interim transactions where further payments or adjustments of value are necessary before the transactions can be considered completed and finally accounted for. Accordingly, the transactions under the head, if not adjusted to the final head of account, are carried forward from year to year. The Suspense head has three sub-divisions, viz. (1) Stock (2) Miscellaneous Works Advances & (3) Workshop Suspense.

The nature of Suspense transactions and their accounting are explained below:

- (1) **Stock:** This head is debited with the value of material received for stock purposes and not any particular work. It is credited with the value of material issued to works or sold or transferred to other divisions. This head will, therefore, show debit balance representing the book value of material held in stock plus unadjusted charges connected with the manufacture of material, if any,
- (2) **Miscellaneous Works Advance:** This head comprises debit for the value of stores on credit, expenditure incurred on deposit works in excess of deposit received, loss of cash or stores not written off, sum recoverable form Government servants, etc. The debit balances under this head, therefore, represent recoverable amounts.
- (3) **Workshop Suspense:** The charges for jobs executed or other operations in departmental workshop are debited to this head pending their recovery or adjustment.

An analysis of the Suspense Transactions of Irrigation Department for the year 2022-23 is given in **Appendix-V**.

Grant No. 23 INDUSTRIES

Major Heads Total Grant Actual Excess (+)

Expenditure Saving (-)

(₹ in thousands)

Revenue:

2058 Stationery and Printing2851 Village and Small Industries

2853 Non-ferrous Mining and Metallurgical Industries

3425 Other Scientific Research

Voted-

Original 3,60,61,58

3,90,61,58 3,25,25,19 (-)65,36,39

Supplementary 30,00,00

Amount surrendered during the year (March 2023)

Capital:

4851 Capital Outlay on Village and Small Industries

4859 Capital Outlay on Telecommunication and Electronic Industries

4885 Other Capital Outlay on Industries and Minerals

Voted-

Original 87,46,02

1,59,56,02 1,20,39,62 (-)39,16,40

Supplementary 72,10,00

Amount surrendered during the year (March 2023)

NOTES AND COMMENTS

Revenue:

- (i) Out of final saving of ₹ 6,536.39 lakh, no amount could be anticipated for surrender.
- (ii) In view of final saving of ₹ 6,536.39 lakh, supplementary grant of ₹ 3,000.00 lakh obtained in December 2022 proved unnecessary.
- (iii) There was a persistent saving under the Revenue Voted Section of the grant for last five years as under-

·		(₹ in lakhs)
Year	Budget	Expenditure	Savings
	Provision		
2017-18	18,345.47	14,044.13	4,301.34
2018-19	25,087.27	19,783.36	5,303.91
2019-20	29,618.75	22,130.60	7,488.15
2020-21	36,847.68	22,220.87	14,626.81
2021-22	39,411.47	27,730.05	11,681.42

C1	TT 1	Grant N	o. 23 INDUS			I
Sl. No.	Head		10	otal Grant	Actual Expenditure	Excess (+)
110.					Expenditure	Savings (-) (₹ in lakhs)
	(iv)	Saving occurred under	the following he	eads:		(\ III Iakiis)
	2058	Stationery and Printin	ng			
		Direction and Administ	tration			
(1)		Establishment of Gover		oorkee		
		O	1,655.05	1,655.05	1,305.69	(-)349.36
	2851 00	Village and Small Ind	ustries			
		Industrial Estates				
(2)	04	Grants under Mega Ind	ustrial/Mega Te	extile Policy		
		O	5,000.00	5,000.00	3,370.53	(-)1,629.47
(3)	05	Conciliation Committee	e of Independen	t Experts (O	ffice/Secretariat)
		O	200.00	200.00	20.00	(-)180.00
	102	Small Scale Industries				
(4)	03	Establishment Expense				
		O	2,199.50	2 265 50	1 022 20	()242 20
		R	66.00	2,265.50	1,923.30	(-)342.20
		Augmentation in prov		re-appropriat	tion by ₹ 60.00) lakh on 13
		December 2022 and ₹	-		•	
		fund for remuneration		•		
		and purchase of fuel.				
(5)	19	Assistance to Rajya Ud	lyog Mitra and U	Jdyamita Vi	kas Parishad	
		0	50.00	50.00	6.78	(-)43.22
(6)	23	Special State Capital U	padan Assistan	ce for Remot	e Areas	
		0	500.00	500.00	344.91	(-)155.09
(7)	25	Establishment of Chief	Investment Co	nmissioner N	New Delhi	
		O	35.95	35.95	28.32	(-)7.63
(8)	27	Assistance to Mati Kala	a Parishad			
()	27	O	20.00	20.00	5.00	(-)15.00
(9)	20	Charial Incentive Calary	ma for Warran	Entropeo o	***	
(3)	30	Special Incentive Scher	1,000.00	Entrepreneur 1,000.00	·s 863.81	(-)136.19
		<u> </u>	1,000.00	1,000.00	305.01	()150.17

		Grant N	o. 23 INDU	STRIES cont	td	
Sl.	Head		r	Total Grant	Actual	Excess (+)
No.					Expenditure	Savings (-)
						(₹ in lakhs)
	103	Handloom Industries				(m mms)
(10)						
(10)	11	Assistance to Khadi In		25.00	6.25	()10.75
		O	25.00	25.00	6.25	(-)18.75
(11)	18	State Share of Ministry	y of Textile GO	OI Schemes		
		O	80.00	80.00	18.19	(-)61.81
	2853	Non-ferrous Mining	and Metallurg	gical Industri	es	
		Regulation and Develo	-	•		
		Direction and Adminis				
(12)		Establishment of the n		tration		
()	03	O	2,909.50	2,909.50	1,687.53	(-)1,221.97
		O	2,909.50	2,909.50	1,007.55	(-)1,221.97
	102	M:1 E1				
(12)		Mineral Exploration		13.6	. 0. 1	
(13)	03	Environmental Impact		_		() - 1
		O	25.00	25.00	0.35	(-)24.65
(14)	04	Mining Surveillance				
, ,	0.	0	153.00	153.00	133.00	(-)20.00
		O .	155.00	133.00	133.00	()20.00
		Other Scientific Rese	arch			
	60	Others				
	004	Research and Develop	ment			
(15)	08	Establishment of biote	chnology at Pa	itwa Dagar		
		O	500.00	500.00	166.67	(-)333.33
(16)	00	Uttarakhand Science a	nd Education I	Dagaamah Cant		
(10)	09					()110.00
		O	518.00	518.00	400.00	(-)118.00
(17)	14	Assistance for Biotech	nology progra	m		
		O	600.00	600.00	200.00	(-)400.00
						,
	600	Othor Cohomos				
(10)		Other Schemes	7 A N I			
(18)	03	Implementation of SW		0 (50 00	0.004.45	() (=4 ==
		O	2,653.00	2,653.00	2,001.45	(-)651.55
		Reasons for final savi	ing under the	above heads l	have not been in	ntimated (June

Reasons for final saving under the above heads have not been intimated (June 2023).

Grant No. 23 INDUSTRIES contd... Sl. Head **Total Grant** Actual Excess (+) No. Savings (-) **Expenditure** (₹ in lakhs) (v) Instances where the entire provision remained un-utilized: 2851 Village and Small Industries 00 102 Small Scale Industries (1) 18 Establishment of Uttarakhand International Trade and Tourism Office (-)6.356.35 6.35 During 2021-22 also, entire provision under the above head remained un-utilised. (2) 48 Establishment of Growth Center 100.00 34.00 0.00 (-)34.00R (-)66.00Reduction in provision through re-appropriation by ₹ 60.00 lakh on 13 December 2022 and ₹ 6.00 lakh on 15 February 2023 was due to saving in grants in aid other than salary. During 2020-21 also, entire provision under the above head remained un-utilised. (3) 49 Grants to various industrial for different policy O 1,000.00 0.00 250.00 (-)250.00R (-)750.00Reduction in provision through re-appropriation by ₹ 750.00 lakh on 22 March 2023 was due to saving in grants in aid other than salary. During 2021-22 also, entire provision under the above head remained un-utilised. (4) 51 Incentives under export policy O 200.00 50.00 0.00 (-)50.00R (-)150.00Reduction in provision through re-appropriation by ₹ 150.00 lakh on 13 February 2023 was due to saving in grants in aid other than salary. (5) 52 Prime Minister National Gati Shakti Program

1,000.00

(-)950.00

2023 was due to saving in grants in aid other than salary.

50.00

Reduction in provision through re-appropriation by ₹ 950.00 lakh on 22 March

0.00

(-)50.00

O

R

		Grant No.	23 INDUST	RIES conto	d	
Sl. No.	Head		То	tal Grant	Actual Expenditure	Excess (+) Savings (-) (₹ in lakhs)
(6)	95	State Share in Centrally S	Sponsered Sch	eme		(\ III Iakiis)
(*)))	O	100.00	100.00	0.00	(-)100.00
		O	100.00	100.00	0.00	(-)100.00
	103	Handloom Industries				
(7)		Modernisation of the Stat	te Design Cent	ter Kashinur	and the Annare	l Trainino
	17	Scheme	ee Design Cen	ier reasinpar	una the rippare	Trummg
		0	20.00	20.00	0.00	(-)20.00
			_0.00	_0.00		()=0.00
		Non-ferrous Mining and	_	al Industric	es	
		Regulation and Developm				
(0)		Direction and Administra				
(8)	04	State Minerals Developm		120.00	0.00	()120.00
		O	130.00	130.00	0.00	(-)130.00
		Reasons for non-utilisati	on of entire p	rovision un	der the above h	eads have not
		been intimated (June 202	_			
	(vi)	Excess occurred under th	e following he	eads:		
	2851	Village and Small Indus	stries			
	00	_				
	102	Small Scale Industries				
(1)	32	Scheme for assistance to	micro, small a	nd medium	enterprises of th	e state
			1,000.00			
			2,500.00	7,250.00	7,235.94	(-)14.06
		R	750.00	•	. 1 = 7500	
		Augmentation in provisi	_		•	
		March 2023 was due to re	equirement of	rund for gra	ints in aid other	tnan salary.
(2)	35	Startup & Standup India	Entrepreneurs!	hip Develop	ment	
		0	35.00			
				185.00	185.00	0.00
		R	150.00			
		Augmentation in provisi				
		February 2023 was due to	o requirement	of fund for g	grants in aid othe	er than salary.
(3)	50	Mukhya Mantri Swarojga	ar Yojana			
		O 4	1,000.00			
				4,950.00	4,950.00	0.00
		R	950.00	-		
		Augmentation in provisi March 2023 was due to re	_		•	0 lakh on 22
		march 2025 was due to 10	equirement of	Tullu 101 Sul	isiuy.	

Sl. Head	Total Grant	Actual	Excess (+)
No.		Expenditure	Savings (-)
			(₹ in lakhs)

Capital:

Voted-

- (vii) Out of final saving of ₹ 3,916.40 lakh, no amount could be anticipated for surrender.
- (viii) In view of final saving of ₹ 3,916.40 lakh, supplementary grant of ₹ 7,210.00 lakh obtained in December 2022 proved excessive.
- (ix) There was a persistent saving under the Capital Voted Section of the grant for last five years as under-

		(₹ in lakhs)
Year	Budget	Expenditure	Savings
	Provision		
2017-18	6,374.28	597.59	5,776.69
2018-19	7,336.01	2,668.46	4,667.55
2019-20	4,869.37	2,671.22	2,198.15
2020-21	11,050.04	1,010.71	10,039.33
2021-22	6,950.03	1,395.42	5,554.61

(x) Saving occurred under the following heads:

4851 Capital Outlay on Village and Small Industries

00

102 Small Scale Industries

(1) 11 Operation of Growth Center

O 500.00 500.00 79.25 (-)420.75

4859 Capital Outlay on Telecommunication and Electronic Industries

02 Electronics

800 Other Expenditure

(2) 11 Construction building of Uttarakhand Space Application Centre (U-SAC)

O 80.00 80.00 68.87 (-)11.13

(3) 16 Strengthening Information Technology/ITDA grant in the state

O 2,000.00 2,000.00 1,467.98 (-)532.02

Reasons for final saving under the above heads have not been intimated (June 2023).

Sl. No.	Head	orum r	Total	Grant	Actual Expenditure	Excess (+) Savings (-) (₹ in lakhs)
	(xi)	Instances where the en	tire provision remai	ned un-ut	ilized:	,
	4851 00	Capital Outlay on Vil	lage and Small Inc	dustries		
(1)		Small Scale Industries NABARD Funded				
(-)	70	O Tunded	1,000.00	202.50	0.00	()202.50
		R	(-)706.42	293.58	0.00	(-)293.58
		Reduction in provision 2023 was due to saving		riation by	₹ 706.42 lakh	on 02 January
(2)		Handloom Industries Establishment and assi institute	stance to Hariram T	Camta trad	litional craft up-	-gradation
		O	20.00	17.90	0.00	(-)17.90
		R Reduction in provision 2023 was due to saving				
		Capital Outlay on Tel	lecommunication a	and Elect	ronic Industrie	es
(3)	004	Research and Developin Centrally Sponsored Sco O During 2021-22 also, e	cheme 2,412.00 2,	,412.00 er the abo	0.00 ve head remain	(-)2,412.00 ed un-utilised.
(4)		Other Expenditure Implementation of Reg O	gional Extension Ne 229.00	twork (SV 229.00	WAN) 0.00	(-)229.00
		Reasons for non-utilise been intimated (June 2	-	vision und	der the above h	eads have not

Sl. Head Total Grant Actual Excess (+)
No. Expenditure Savings (-)
(₹ in lakhs)

(xii) Excess occurred under the following heads:

4851 Capital Outlay on Village and Small Industries

00

102 Small Scale Industries

(1) 95 State Share in Centrally Sponsored Scheme

O 105.00

811.42 811.42 0.00

R 706.42

Augmentation in provision through re-appropriation by ₹ 706.42 lakh on 02 January 2023 was due to requirement of fund for major works.

4885 Other Capital Outlay on Industries and Minerals

01 Investments in Industrial Financial Institutions

190 Investments in Public Sector and Other Undertakings

(2) 09 Land purchase

O 0.00 S 7,200.00 7,202.10 7,202.10 0.00 R 2.10

Augmentation in provision through re-appropriation by ₹ 2.10 lakh on 31 January 2023 was due to requirement of fund for land purchase.

Grant No. 24 TRANSPORT

Major Heads Total Grant Actual Excess (+)

Expenditure Saving (-)

(₹ in thousands)

...

Revenue:

2041 Taxes on Vehicles3053 Civil Aviation3055 Road Transport

Voted-

Original 1,47,19,18

1,72,89,57 1,54,09,97 (-)18,79,60

Supplementary 25,70,39

Amount surrendered during the year (March 2023)

Capital:

5053 Capital Outlay on Civil Aviation
 5055 Capital Outlay on Road Transport
 7055 Loans for Road Transport

Voted-

Original 1,89,85,77

1,89,85,78 1,39,64,72 (-)50,21,06

Supplementary

Amount surrendered during the year (March 2023)

The expenditure under Capital Voted section of the grant includes ₹ 12,47,00 thousand spent out of advance from the Contingency fund in previous years which have been recouped during the financial year 2022-23.

NOTES AND COMMENTS

Revenue:

- (i) Out of final saving of ₹ 1,879.60 lakh, no amount could be anticipated for surrender.
- (ii) In view of final saving of ₹ 1,879.60 lakh, supplementary grant of ₹ 2,570.39 lakh obtained in December 2022 proved excessive.

Grant No	24	TRANSPORT contd
CTI AIIL NO.	24	I NAMSI ON I COIILU

		Grant	No. 24 1 K	ANSPURI con	ta	
Sl.	Head			Total Grant	Actual	Excess (+)
No.					Expenditure	Savings (-)
1 10.					Expenditure	- , ,
	····	TD1		.1 75 7		(₹ in lakhs)
	(iii)	There was a persister	-	er the Revenue	Voted Section of	the grant for
		last five years as und	er-			
					(₹ in lakhs)	
		Year	Budget	Expenditure	Savings	
			Provision	Expenditure	Savings	
				4.050.27	0.42.20	
		2017-18	5,902.65	4,959.37	943.28	
		2018-19	10,024.67	7,474.48	2,550.19	
		2019-20	12,236.09	10,280.67	1,955.42	
		2020-21	23,492.16	17,927.10	5,565.06	
		2021-22	21,836.30	15,440.84	6,395.46	
	(iv)	Saving occurred und	er the following	ng heads:		
	• • • • •					
		Taxes on Vehicles				
	00					
	800	Other Expenditure				
(1)	03	Establishment of Sta	te Transport A	Appellate		
		O	91.05	• •		
				1,38.23	89.72	(-)48.51
		S	47.18	1,50.25	05.72	() 10.01
		5	17.10			
	3053	Civil Aviation				
		Air Ports				
		Aerodromes				
(2)		Uttarakhand Aviation	n Davalanmar	at Authority		
(2)	09		_	it Authority		
		O	1,519.50	1 017 71	1.510.50	()200.21
		~		1,817.71	1,519.50	(-)298.21
		S	298.21			
(3)	10	Grant by State Gover	rnmant under	LIDAN sahama		
(3)	10				160.62	()020 20
		O	1,000.00	1,000.00	160.62	(-)839.38
(4)	95	State Share in Centra	ally Sponsored	d Scheme		
		O	500.00	500.00	166.67	(-)333.33
		-	200.00	200.00	100.07	()222.23
	RΩ	General				
			ion			
(5)		Training and Educati	1011			
(5)	03	Civil Aviation	10110	10110	=0 .05	() 5.1.5 :
		O	124.10	124.10	72.86	(-)51.24

Grant No. 24 TRANSPORT contd...

SI.	Head	Total Grant	Actual	Excess (+)
No.			Expenditure	Savings (-) (₹ in lakhs)
(6)	04 Grant for Disast	er Search and Rescue operation		,
	O	270.00 270.00	90.00	(-)180.00

Reasons for final saving under the above heads have not been intimated (June 2023).

(v) Instances where the entire provision remained un-utilized:

3055 Road Transport

00

- 001 Direction and Administration
- 07 Establishment regarding Uttarakhand State Road Safety Council

O 17.01 5.01 0.00 (-)5.01 R (-)12.00

Reduction in provision through re-appropriation by ₹ 12.00 lakh on 31 January 2023 was due to saving in various items of establishment expenditure. During 2020-21 and 2021-22 also, entire provision under the head remained un-utilised.

Capital:

Voted-

- (vi) Out of final saving of ₹ 5,021.06 lakh, no amount could be anticipated for surrender.
- (vii) Recovery of ₹ 0.05 lakh received under the Capital Voted Grant (Appendix-II)
- (viii) There was a persistent saving under the Capital Voted Section of the grant for last five years as under-

			(₹ in lakhs)
Year	Budget	Expenditure	Savings
	Provision		
2017-18	15,213.06	13,290.41	1,922.65
2018-19	18,781.35	1,395.18	17,386.17
2019-20	17,350.02	3,047.35	14,302.67
2020-21	44,806.02	4,885.88	39,920.14
2021-22	43,059.80	10,963.31	32,096.49

(ix) Saving occurred under the following heads:

5053 Capital Outlay on Civil Aviation

- 02 Air Ports
- 102 Aerodromes
- (1) 03 Construction of Helipad and Hangar

O 3,500.00 3,500.00 2,525.70 (-)974.30

		Grant No. 24 T	TRANSPORT cont	d	
Sl. No.	Head	Grant No. 24	Total Grant	Actual Expenditure	Excess (+) Savings (-) (₹ in lakhs)
(2)	07	Payment of compensation for the construction of the runway	ne land acquisition/a	acquire/NPV for	the
		O 7,000.0	7,000.00	1,878.40	(-)5,121.60
	7 055	Loans for Road Transport			
(3)		Loans in Perpetuity to Road Tra Grants for payment of interest of O 1,000.0	on loan for purchase		
		,	600.00	528.73	(-)71.27
		R (-)400.0 Reduction in provision through 2023 was due to saving in loan.	re-appropriation by	y ₹ 400.00 lakh	on 18 January
		Reasons for final saving under 2023).	r the above heads h	nave not been in	ntimated (June
	(x)	Instances where the entire provi	ision remained un-u	tilized:	
		Capital Outlay on Civil Aviat Air Ports	ion		
(1)		Aerodromes			
(1)	02	Construction of aerial strip/water O 100.0		0.00	(-)100.00
	00		sport		
(2)) Lands and Buildings) Establishment of ISBT at Haldy	wani (SPA)		
,	10	O 500.0	00		
		R (-)500.0	0.00	0.00	0.00
		R (-)500.0 Reduction in provision throu November 2022 and ₹ 411.94	ugh re-appropriatio	•	

Reasons for non-utilisation of entire provision under the heads at Sl. No. (1) above have not been intimated (June 2023).

major works.

Grant No. 24 TRANSPORT contd... Sl. Head **Total Grant** Actual Excess (+) No. **Expenditure** Savings (-) (₹ in lakhs) (xi) Excess occurred under the following heads: 5055 Capital Outlay on Road Transport 00 050 Lands and Buildings (1) 03 Purchase of land for Non Residential building of Transport Commissioner/Region Office O 100.00 (-)0.60475.88 475.28 375.88 R Augmentation in provision through re-appropriation by ₹ 375.88 lakh on 20 February 2023 was due to requirement of fund for major works. (2) 14 Construction of ISBT in Almora 0 88.07 88.06 (-)0.01R 88.06 Augmentation in provision through re-appropriation by ₹ 88.06 lakh on 03 November 2022 was due to requirement of fund for major works. 15 Construction of Buses Stops (3) O 1,000.00 2,199.06 2,199.06 0.00

R 1,199.06

Augmentation in provision through re-appropriation by ₹ 2,058.94 lakh on 18 January 2023 was due to requirement of fund for major works. Reduction in provision through re-appropriation by ₹ 859.88 lakh on 20 February 2023 was due to saving in major works.

(4) 95 State Share in Centrally Sponsored Scheme

> 350.01 O

> > 600.01 600.00 (-)0.01

R 250.00

Augmentation in provision through re-appropriation by ₹ 250.00 lakh on 20 February 2023 was due to requirement of fund for major works.

Grant No. 24 TRANSPORT concld.

Sl. Head	Total Grant	Actual	Excess (+)
No.		Expenditure	Savings (-)
			(₹ in lakhs)

800 Other Expenditure

(5) 03 Construction of automated driving tracks for drivers training

O 200.00

434.00 433.78 (-)0.22

R 234.00

Augmentation in provision through re-appropriation by ₹ 234.00 lakh on 20 February 2023 was due to requirement of fund for major works.

Grant No. 25 FOOD

Major Heads

Total Grant

Actual

Excess (+)

Expenditure

Saving (-)

(₹ in thousands)

Revenue:

2408 Food Storage and Warehousing

3456 Civil Supplies

3475 Other General Economic Services

Voted-

Original 2,10,32,53

2,63,29,73 1,81,43,61 (-)81,86,12

Supplementary 52,97,20

Amount surrendered during the year (March 2023)

...

Capital:

4408 Capital Outlay on Food Storage and Warehousing

Voted-

Original 3,24,00,01

3,24,00,01 3,09,86,01 (-)14,14,00

Supplementary ...

Amount surrendered during the year (March 2023) .

NOTES AND COMMENTS

Revenue:

- (i) Out of final saving of ₹ 8,186.12 lakh, no amount could be anticipated for surrender.
- (ii) In view of final saving of ₹ 8,186.12 lakh, supplementary grant of ₹ 5,297.20 lakh obtained in December 2022 proved unnecessary.
- (iii) There was a persistent saving under the Revenue Voted Section of the grant for last five years as under-

•			(₹ in lakhs)
Year	Budget	Expenditure	Savings
	Provision		
2017-18	23,770.61	18,235.07	5,535.54
2018-19	25,769.11	17,123.37	8,645.74
2019-20	22,558.98	4,852.17	17,706.81
2020-21	22,314.17	9,213.81	13,100.36
2021-22	16,357.86	10,307.17	6,050.69

Grant No. 25 FOOD contd... Sl. Head **Total Grant** Excess (+) Actual No. **Expenditure** Savings (-) (₹ in lakhs) (iv) Saving occurred under the following heads: 2408 Food Storage and Warehousing 01 Food 001 Direction and Administration (1) 04 State Food Commission 108.01 O 108.01 57.47 (-)50.54(2) 06 Consumer Awareness Scheme O 15.50 15.50 7.01 (-)8.49102 Food Subsidies (3) 05 Payment of transport and tax under sugar distribution scheme 500.00 500.00 75.97 (-)424.03(4) 95 State Share in Centrally Sponsored Scheme O 5,000.00 5,000.00 3,500.00 (-)1,500.003456 Civil Supplies 00 102 Civil Supplies Scheme (5) 02 Grant to poor families for cooking gas O 5,550.00 5,550.00 2,037.99 (-)3,512.01**3475 Other General Economic Services** 00 106 Regulation of Weights and Measures (6) 01 Centrally Sponsored Scheme O 100.00 100.00 60.00 (-)40.00(7) 03 Establishment Expenses O 680.50 681.70 571.42 (-)110.28S 1.20

Reasons for final saving under the above heads have not been intimated (June 2023).

Grant No. 25 FOOD contd...

Sl. Head Total Grant Actual Excess (+)
No. Expenditure Savings (-)
(₹ in lakhs)

(v) Instances where the entire provision remained un-utilized:

2408 Food Storage and Warehousing

- 01 Food
- 102 Food Subsidies
- (1) 06 State Food Scheme

O 3,000.00

2,012.50 0.00 (-)2,012.50

R (-)987.50

Reduction in provision through re-appropriation by ₹ 36.50 lakh on 17 November 2022, ₹ 80.00 lakh on 25 March 2023 and ₹ 871.00 lakh on 28 March 2023 was due to saving in subsidy. During 2021-22 also, entire provision under the above head remained un-utilised.

3456 Civil Supplies

00

- 001 Direction and Administration
- (2) 01 Centrally Sponsored Scheme

O 50.02 50.02 0.00 (-)50.02

During 2021-22 also, entire provision under the above head remained un-utilised.

Reasons for non-utilisation of entire provision under the above heads have not been intimated (June 2023).

(vi) Excess occurred under the following head:

2408 Food Storage and Warehousing

- 01 Food
- 102 Food Subsidies
- 01 Centrally Sponsored Scheme

O 0.00

S 5,000.00 5,871.00 5,871.00 0.00

R 871.00

Augmentation in provision through re-appropriation by ₹ 871.00 lakh on 28 March 2023 was due to requirement of fund for subsidy.

Capital:

- (vii) Out of final saving of ₹ 1,414.00 lakh, no amount could be anticipated for surrender.
- (viii) Recovery of ₹ 2,453.84 lakh received under the Capital Voted Grant (Appendix-II)

Grant No. 25 FOOD concld.

Sl. Head Total Grant Actual Excess (+)
No. Expenditure Savings (-)
(₹ in lakhs)

(ix) Instances where the entire provision remained un-utilized:

4408 Capital Outlay on Food Storage and Warehousing

- 01 Food
- 101 Procurement and Supply
- 95 State Share in Centrally Sponsored Scheme

O 300.00 300.00 0.00 (-)300.00 During 2021-22 also, entire provision under the above head remained un-utilised. Reasons for non-utilisation of entire provision under the head have not been intimated (June 2023).

Grant No. 26 TOURISM

Major Heads Total Grant Actual Excess (+)

Expenditure Saving (-) (₹ in thousands)

Revenue:

3452 Tourism

Voted-

Original 1,33,89,26

1,34,09,26 1,20,22,63 (-)13,86,63

Supplementary 20,00

Amount surrendered during the year (March 2023)

Capital:

5452 Capital Outlay on Tourism

Voted-

Original 2,23,00,03

2,23,00,03 1,91,61,40 (-)31,38,63

Supplementary ...

Amount surrendered during the year (March 2023)

NOTES AND COMMENTS

Revenue:

- (i) Out of final saving of ₹ 1,386.63 lakh, no amount could be anticipated for surrender.
- (ii) In view of final saving of ₹ 1,386.63 lakh, supplementary grant of ₹ 20.00 lakh obtained in December 2022 proved unnecessary.
- (iii) There was a persistent saving under the Revenue Voted Section of the grant for last five years as under-

			(₹ in lakhs)
Year	Budget	Expenditure	Savings
	Provision		
2017-18	6,677.14	5,836.84	840.30
2018-19	7,701.96	6,206.35	1,495.61
2019-20	9,875.11	5,752.30	4,122.81
2020-21	10,491.05	6,490.35	4,000.70
2021-22	12,868.91	7,919.95	4,948.96

Sl. No.	Head	Grant No. 20		A contd Grant	Actua Expenditure	` ,
	(iv)	Saving occurred under the following	lowing heads	s:		(m mms)
(1)	80 001	Tourism <i>General</i> Direction and Administration Establishment of government	employees (I	Headquar	ter)	
(-)	03	O 469		469.25	348.23	(-)121.02
(2)	16	Shri Kedarnath Utthan Charita O 800		800.00	500.00	(-)300.00
(3)		Promotion and Publicity Vir Chandra Singh Garwali Pr O 1,200		jgar Yoja	nna	
		R (-)450	,	750.00	713.00	(-)37.00
		Reduction in provision throug 2023 was due to saving in sub	gh re-approp	riation by	y ₹ 450.00 la	kh on 15 March
(4)	18	Establishment of State Hotel N O 397	-	and Cate 397.00	ring institute 311.08	3 (-)85.92
		Reasons for final saving under 2023).	er the above	heads h	ave not been	intimated (June
	(v)	Instances where the entire pro	vision remain	ned un-ut	ilized:	
(1)	<i>80</i> 104	Tourism General Promotion and Publicity Grant to Uttarakhand Tourism O 1,100	•	3		
				150.00	0.00	(-)150.00
		R (-)950 Reduction in provision throug 2023 was due to saving in g 2021-22 also, entire provision	h re-appropr rants in aid	other tha	an salary. Du	ring 2019-20 to
(2)	97	External aided project O 100	.00	100.00	0.00	(-)100.00
		Reasons for non-utilisation o been intimated (June 2023).	f entire prov	rision und	ler the above	heads have not

Grant No. 26 TOURISM contd...

Sl.	Head	Total Grant	Actual	Excess (+)
No.			Expenditure	Savings (-)
				(₹ in lakhs)

(vi) Excess occurred under the following heads:

3452 Tourism

- 80 General
- 001 Direction and Administration
- (1) 03 Uttarakhand State Tourism Development Council

O 6,259.00 S 20.00 6,693.00 6,604.61 (-)88.39 R 414.00

Reduction in provision through re-appropriation by $\ref{36.00}$ lakh on 11 January 2023 was due to saving in grants in aid for pay, allowances and other expenses. Augmentation in provision through re-appropriation by $\ref{450.00}$ lakh on 15 March 2023 was due to requirement of fund for grants in aid other than salary.

(2) 09 Kedarnath Development Authority and Tehri Special Area Tourism Development Authority

O 2,100.00 3,050.00 2,569.22 (-)480.78 R 950.00

Augmentation in provision through re-appropriation by ₹ 950.00 lakh on 02 February 2023 was due to requirement of fund for grants in aid other than salary.

(3) 12 Institute of Hotel Management, New Tehri

O 144.01 180.01 159.77 (-)20.24 R 36.00

Augmentation in provision through re-appropriation by ₹ 36.00 lakh on 11 January 2023 was due to requirement of fund for various items of establishment expenditure.

Capital:

- (vii) Out of final saving of ₹ 3,138.63 lakh, no amount could be anticipated for surrender.
- (viii) There was a persistent saving under the Capital Voted Section of the grant for last five years as under-

		(₹ in lakhs)
Year	Budget	Expenditure	Savings
	Provision		
2017-18	6,330.04	5,808.30	521.74
2018-19	11,258.72	5,747.81	5,510.91
2019-20	13,260.02	8,869.07	4,390.95
2020-21	18,054.20	12,330.69	5,723.51
2021-22	15,239.81	11,122.53	4,117.28

		Grant No. 26 TOURISM concle	d.	
Sl.	Head	Total Grant	Actual	Excess (+)
No.			Expenditure	Savings (-)
				(₹ in lakhs)
	(ix)	Saving occurred under the following heads:		

5452 Capital Outlay on Tourism

- 01 Tourist Infrastructure
- 101 Tourist Centre
- (1) 03 Eco Tourism

O 100.00 100.00 20.00 (-)80.00

- 80 General
- 104 Promotion and Publicity
- (2) 09 Uttarakhand Gramin Uthan (Ekal Gram and Cluster Gram) Yojana O 500.00 500.00 112.03 (-)387.97

Reasons for final saving under the above heads have not been intimated (June 2023).

(x) Instances where the entire provision remained un-utilized:

5452 Capital Outlay on Tourism

- 80 General
- 104 Promotion and Publicity
- (1) 95 State Share in Centrally Sponsored Scheme

O 200.01 200.01 0.00 (-)200.01

(2) 97 Externally Aided Projects

O 1,000.01

0.01 0.00 (-)0.01 R (-)1,000.00

Reduction in provision through re-appropriation by ₹ 1,000.00 lakh on 11 January 2023 was due to saving in major works. During 2021-22 also, entire

provision under the above head remained un-utilised.

Reasons for non-utilisation of entire provision under the above heads have not been intimated (June 2023).

Grant No. 27 FOREST

Major Heads Total Grant Actual Excess (+)

Expenditure Saving (-)

(₹ in thousands)

Revenue:

2406 Forestry and Wild Life3435 Ecology and Environment

Voted-

Original 8,52,76,62

8,52,76,62 7,61,84,31 (-)90,92,31

Supplementary ...

Amount surrendered during the year (March 2023)

Capital:

4406 Capital Outlay on Forestry and Wild Life

Voted-

Original 90,47,39

90,47,40 52,60,20 (-)37,87,20

Supplementary 1

Amount surrendered during the year (March 2023) ...

NOTES AND COMMENTS

Revenue:

- (i) Out of final saving of ₹ 9,092.31 lakh, no amount could be anticipated for surrender.
- (ii) There was a persistent saving under the Revenue Voted Section of the grant for last five years as under-

		(5	₹ in lakhs)
Year	Budget	Expenditure	Savings
	Provision		
2017-18	63,379.87	55,089.43	8,290.44
2018-19	74,216.69	61,353.90	12,862.79
2019-20	1,03,027.35	63,128.38	39,898.97
2020-21	1,06,716.11	77,999.33	28,716.78
2021-22	1,29,809.11	1,12,066.37	17,742.74

		Gran	t No. 27 FOR	EST contd	•	
Sl.	Head		T	otal Grant	Actual	Excess (+)
No.					Expenditure	Savings (-)
						(₹ in lakhs)
	(iii)	Saving occurred under	the following h	neads:		
	2406	Forestry and Wild Li	ife			
	01	Forestry				
	003	Education and Trainin	g			
(1)	02	HRD of officials and e	employees			
		0	197.00			
				181.80	177.18	(-)4.62
		R	(-)15.20	101100	177710	()=
		Reduction in provisio		nropriation 1	ov ₹ 15.20 lakh	on 15 March
		2023 was due to saving	g in various ner	ns of establis	nment expenditu	ire.
	101	Forest Conservation I	Davialammant an	d Dagamamati	~~	
(2)		Forest Conservation, I	_	u Kegeneran	JII	
(2)	01	Centrally Sponsored S		4.706.42	2 120 22	()1 (40 11
		O	4,786.43	4,786.43	3,138.32	(-)1,648.11
(3)	04	Forest settlement				
		O	29.40	29.40	20.43	(-)8.97
			_,,,,	_>	201.0	()0.5 /
(4)	15	Re-habitation of Gujja	r and other affe	cted people		
		0	155.00	1 1		
			100.00	51.66	51.66	0.00
		R	(-)103.34	21.00	51.00	0.00
		Reduction in provision	` '	propriation by	v ₹ 103 34 lakh	on 20 January
		2023 was due to sav				•
		minor works.	ing in other de	epartificitiai (expenditure, mai	intenance and
		minor works.				
(5)	95	State Share in Centrall	ly Sponsored Sc	heme		
` '	, ,	0	560.00	560.00	348.71	(-)211.29
			200.00	200.00	310.71	()211.2)
	102	Social and Farm Fores	strv			
(6)		Hamara Ped Hamara I	-			
()	0)	O	29.10	29.10	23.90	(-)5.20
		O	27.10	27.10	23.70	()3.20
(7)	10	Hamara School Hamai	ra Vriksh Yoina			
		O	120.00			
				48.84	48.48	(-)0.36
		R	(-)71.16	10.01	10110	()0.50
		Reduction in provisio		nronriation 1	w ₹ 71 16 labh	on 31 March
		-			•	
		2023 was due to sa	ving in trainin	g expenses,	auvertiseillellt,	publicity and
		plantation.				

Grant No. 27 FOREST contd...

Sl. No.	Head		Total Grant	Actual Expenditure	Excess (+) Savings (-) (₹ in lakhs)
	800	Other Expenditure			,
(8)		Strengthening of Information Tech	nology		
		O 23.00			
			10.67	7.76	(-)2.91
		R (-)12.33			
		Reduction in provision through re-	e-appropriation 1	oy ₹ 12.33 lakh	on 28 March
		2023 was due to saving in various	items of establis	hment expenditu	re.
(9)	50	Manav-Vanar Shangarsh Niunikar	an Yoiana		
()	50	O 288.27	288.27	257.80	(-)30.47
		200.27	200.27	257.00	()30.17
		Environmental Forestry and Wild Wild Life Preservation	Life		
(10)		Centrally Sponsored Scheme			
()	01	O 5,160.31	5,160.31	1,146.01	(-)4,014.30
		3,100.31	5,100.51	1,1 10.01	() 1,01 1.50
(11)	03	Assistance to Wildlife Board			
. ,	0.5	O 150.00			
		120100	50.00	36.86	(-)13.14
		R (-)100.00		20.00	()
		Reduction in provision through re	-appropriation by	y ₹ 100.00 lakh	on 20 January
		2023 was due to saving in grants in			·
(12)	05	Assistance to State Level Environment	mental Impact As	ssessment Autho	rity
		O 55.00	• • • • •		() 40 ==
			38.14	27.42	(-)10.72
		R (-)16.86		3 16 06 1 11	00 F 1
		Reduction in provision through re			n 09 February
		2023 was due to saving in grants in	n aid other than s	saiaiy.	
(13)	08	Wild animal preservation, protecti	on and developm	nent of Zoologica	al Park
		O 595.14			
			198.37	198.20	(-)0.17
		R (-)396.77			
		Reduction in provision through re-	e-appropriation b	y ₹ 396.77 lakh	on 11 March
		2023 was due to saving in various	items of establis	hment expenditu	re.
(14)	95	State Share in Centrally Sponsored	1 Scheme		
()	73	O 620.22	620.22	258.73	(-)361.49
		020.22	020.22	250.75	()501.17

Sl. No.	Head	Grant N		REST contd Total Grant	Actual Expenditure	Excess (+) Savings (-) (₹ in lakhs)
(15)	103	Afforestation and Ecology State Compensatory Affo State Authority				(\maxis)
` /	02	•	2,500.07	32,500.07	22,972.22	(-)9,527.85
		Reasons for final saving 2023).	under the a	bove heads h	ave not been in	atimated (June
	(iv)	Instances where the entire	e provision r	emained un-u	tilized:	
(1)	<i>01</i> 001	Forestry and Wild Life Forestry Direction and Administra				
(1)	05	Creation of Uttarakhand I O	10.01	lopment Fund 10.01	0.00	(-)10.01
(2)		Other Expenditure Assistance/Awards to for encounter/official work	est officials/	employees ex	pired at the time	e of
		O	50.00	0.00	0.00	0.00
		R	(-)50.00	0.00	0.00	0.00
		Reduction in provision to 2023 was due to saving in				on 15 March
(3)	51	Rural eco-tourism scheme	e 25.01			
				8.35	0.00	(-)8.35
		R Reduction in provision to 2023 was due to saving in			-	
(4)	110	Environmental Forestry at Wild Life Preservation Support to Tiger Foundat	v	è		
		O 1	,200.00	1 000 00	0.00	()1 000 00
		R (-Reduction in provision the 2023 was due to saving in				(-)1,000.00 on 15 March

Grant No. 27 FOREST contd... **Total Grant** Sl. Head Actual Excess (+) No. **Expenditure** Savings (-) (₹ in lakhs) (5) 12 Conservation of birds and development of their habitats 185.00 0 28.34 0.00 (-)28.34R (-)156.66Reduction in provision through re-appropriation by ₹ 123.33 lakh on 20 January 2023 and ₹ 33.33 lakh on 31 March 2023 was due to saving in equipment, machine and accessories, other departmental expenditure, minor works and grants in aid other than salary. (6) 13 Conservation/Development of Snow Leopard O 67.00 0.00 0.00 0.00 R (-)67.00Reduction in provision through re-appropriation by ₹ 67.00 lakh on 09 February 2023 was due to saving in remuneration, equipment, machine and accessories, other departmental expenditure and minor works. Reasons for non-utilisation of entire provision under the above heads have not been intimated (June 2023). (v) Excess occurred under the following heads: 2406 Forestry and Wild Life 01 Forestry 070 Communications and Buildings (1) 03 Forest communications, bridges, telephone and building O 300.00 404.49 304.82 (-)99.67R 104.49 Augmentation in provision through re-appropriation by ₹ 104.49 lakh on 31 March 2023 was due to requirement of fund for maintenance. 101 Forest Conservation, Development and Regeneration (2) 11 Rain Water Protection Scheme O 328.00

605.11

Augmentation in provision through re-appropriation by ₹ 277.11 lakh on 15 March 2023 was due to requirement of fund for maintenance and minor works.

277.11

R

597.33

(-)7.78

Grant No. 27 FOREST contd...

Sl.	Head	Total Grant	Actual	Excess (+)		
No.			Expenditure	Savings (-)		
				(₹ in lakhs)		
	105 Forest Produce					
(3)	04 Lisa					

3,982.92 R 413.43

3,569.49

Augmentation in provision through re-appropriation by ₹ 413.43 lakh on 11 March 2023 was due to requirement of fund for other departmental expenditure.

3,961.81

(-)21.11

- 04 Afforestation and Ecology Development
- 902 Deduct Amount Recouped from the State Compensatory Afforestation Fund
- (4) 70 Deduct refund
 O (-)32,500.07 (-)32,500.07 (-)22,972.22 (+)9,527.85
 ₹ 22,972.22 lakh met from State Compensatory Afforestation Fund for State
 Compensatory Afforestation Deposite, which was initially booked against the provision under Major Head-2406-04-103-03.

Capital:

Voted-

- (vi) Out of final saving of ₹ 3,787.20 lakh, no amount could be anticipated for surrender.
- (vii) Saving occurred under the following heads:

4406 Capital Outlay on Forestry and Wild Life

01 Forestry

O

0

- 101 Forest Conservation, Development and Regeneration
- (1) 03 Strengthening of forest motorways, track routes and earth routes O 500.01 500.01 187.46 (-)312.55(2) 04 Construction of forest department residential/non-residential building O 300.00 300.00 195.64 (-)104.36(3) 11 Forest protection scheme 250.00 O 250.00 198.33 (-)51.67(4) 12 Strengthening scheme of Van Panchayats O 202.36 202.36 110.82 (-)91.54(5) 15 Mukhyamantri Uttarakhand Rajya Vanya Jeevo se Kheti Suraksha Yojana

220.00

220.00

187.89

(-)32.11

Grant No. 27 FOREST contd...
Total Grant

Sl. No.	Head		Tot	tal Grant	Actual Expenditure	Excess (+) Savings (-) (₹ in lakhs)
	800	Other Expenditure				,
(6)		Eco-tourism				
		O	150.00	150.00	45.01	(-)104.99
		Environmental Forestry	and Wild Life			
(7)		Wild Life				1 1
(7)	03	Wild animal preservation	•	•	•	•
		O	150.00	150.00	76.22	(-)73.78
(8)	06	Human Wildlife Conflict	Prevention			
		O	300.00	300.00	37.11	(-)262.89
		Reasons for final saving 2023).	under the abo	ove heads l	nave not been in	ntimated (June
	(viii)	Instances where the entir	e provision ren	nained un-u	itilized:	
	01	Capital Outlay on Fore				
(1)		Forest Conservation, Dev	-	Regeneration	on	
(1)	01	Centrally Sponsored Sch		50.00	0.00	()50.00
		O During 2021-22 also, ent	50.00	50.00	0.00	(-)50.00
		During 2021-22 aiso, cit	ire provision ui	ider the ab	ove nead remain	ica un-utilisca.
(2)	08	Protection of forests from	n fire			
		O	200.00	200.00	0.00	(-)200.00
		During 2021-22 also, ent	ire provision u	nder the ab	ove head remain	ed un-utilised.
(3)	13	Rain Water Protection So	cheme			
		O	150.00	150.00	0.00	(-)150.00
(4)	05	State Share in Centrally S	Spansared Sch	ame		
(.)	73	O	10.00	10.00	0.00	(-)10.00
		During 2021-22 also, ent				()
		,	1			
(5)		Other Expenditure	T 7 1			
(5)	11	Capital works of Manav-	_		0.00	()150.00
		O During 2021-22 also, ent	150.00	150.00 ader the ab	0.00 ove head remain	(-)150.00
		Daring 2021-22 also, till	ire provision un	idei ille de		ea an annised.

Sl. No.	Head	Grant N	No. 27 FORE To	CST concld. tal Grant	Actual Expenditure	Excess (+) Savings (-) (₹ in lakhs)
(6)	110	Environmental Forestry of Wild Life Conservation Centrally Sponsored School During 2021-22 also, ent	eme 1,390.00	1,390.00 nder the abo	0.00 ove head remain	(-)1,390.00
(7)	02	Creation of zoo in Haldw				
		O	500.01	482.76	0.00	(-)482.76
		R Reduction in provision t 2023 was due to saving in		_	oy ₹ 17.25 lakł	n on 21 March
(8)	95	State Share in Centrally S	Sponsored School 175.00	eme 175.00	0.00	(-)175.00
(9)		Zoological Park Expansion and strengther O	ning of Malsi z 50.00	50.00	0.00	(-)50.00
	Reasons for non-utilisation of entire provision under the above heads have no been intimated (June 2023).					neads have not
	(ix)	Excess occurred under th	e following he	ad:		
	4406 Capital Outlay on Forestry and Wild Life 01 Forestry 101 Forest Conservation, Development and Regeneration					
		Research and Technology	•	•	· 	
		O	50.00	67.25	67.25	0.00
		R	17.25			

Augmentation in provision through re-appropriation by $\overline{\epsilon}$ 17.25 lakh on 21

March 2023 was due to requirement of fund for major works.

Grant No. 28 ANIMAL HUSBANDARY

Total Grant Actual Excess (+) **Expenditure** Saving (-)

(₹ in thousands)

Revenue:

2403 **Animal Husbandry** 2404 **Dairy Development Fisheries** 2405

Voted-

Original 4,86,41,59 4,94,17,80 4,04,22,74 (-)89,95,06Supplementary 7,76,21 ...

Amount surrendered during the year (March 2023)

Capital:

4403 **Capital Outlay on Animal Husbandry Capital Outlay on Dairy Development** 4404 4405 **Capital Outlay on Fisheries**

Voted-

Original 45,25,02 26,55,01 65,25,02 (-)38,70,01Supplementary 20,00,00 Amount surrendered during the year (March 2023)

NOTES AND COMMENTS

Revenue:

- (i) Out of final saving of ₹ 8,995.06 lakh, no amount could be anticipated for surrender.
- In view of final saving of ₹ 8,995.06 lakh, supplementary grant of ₹ 776.21 lakh (ii) obtained in December 2022 proved unnecessary.
- There was a persistent saving under the Revenue Voted Section of the grant for (iii) last five years as under-

		(₹ in lakhs)
Year	Budget	Expenditure	Savings
	Provision		
2017-18	26,082.30	23,849.63	2,232.67
2018-19	31,617.49	29,078.31	2,539.18
2019-20	34,401.62	29,372.10	5,029.52
2020-21	40,245.98	32,183.80	8,062.18
2021-22	40,340.64	33,014.51	7,326.13

Sl. No.	Head			Total Grant	Actual Expenditure	Excess (+) Savings (-) (₹ in lakhs)
	(iv)	Saving occurred under t	he following	heads:		(\ III Iakiis)
	2403 00	Animal Husbandry				
	001	Direction and Administr	ration			
(1)	03	Directorate				
		0	25,428.56			
		S	113.00	25,541.56	22,838.43	(-)2,703.13
(2)		Veterinary Services and Centrally Sponsored Sci		lth		
()	01	O	3,717.27	3,717.27	1,578.30	(-)2,138.97
(3)	13	Operation of BAF cente				()04.22
		O	200.00	200.00	105.78	(-)94.22
(4)	95	State Share in Centrally O	Sponsored S 981.99	Scheme		
				1,020.58	637.55	(-)383.03
		R Augmentation in provi February 2023 was d premium.	_		-	
(5)		Cattle and Buffalo Deve Artificial Insemination S	•	nravat		
				105.61	96.13	(-)9.48
		R Reduction in provision 2023 and ₹ 38.59 lak departmental expenditure	th on 10 Fe			n 01 February
(6)		Other Live Stock Development of cow Stock O	_	1,500.00	1,141.97	(-)358.03

	Grant No. 28 ANIMAL HUSBANDARY contd					
Sl.	Head			Total Grant	Actual	Excess (+)
No.					Expenditure	Savings (-)
					Lapenditure	(₹ in lakhs)
	112	Administrativa Investiga	ation and St	entistics		(\ III lakiis)
(7)		Administrative Investiga		ausucs		
(7)	01	Centrally Sponsored Sci				
		O	144.04	122.02	00.10	()24.51
		S	0.01	133.83	99.12	(-)34.71
		R	(-)10.22			
		Reduction in provisio	_		•	
		November 2022 was du	_			•
		provision through re-ap	propriation	by ₹ 2.11 lakh	on 01 February	2023 was due
		to requirement of fund f	for CSS to S	SNA.		
		•				
	2404					
		Dairy Development				
	00		,•			
(0)		Direction and Administr				
(8)	03	Establishment of Milk S		1 121 50	1.000.55	()150.00
		O	1,431.70	1,431.70	1,280.77	(-)150.93
	100					
(0)		Dairy Development Pro		G 1		
(9)	95	State Share in Centrally	•		7.1. 7 0	() 47.20
		O	100.00	100.00	54.70	(-)45.30
(10)	0.0	NADADD				
(10)	98	NABARD	1 000 00			
		O	1,000.00	1 200 00	5 62.56	() 50 6 0 4
		~	• • • • • •	1,300.00	763.76	(-)536.24
		S	300.00			
	2.40=					
		Fisheries				
	00					
(1.1)		Direction and Administr	ration			
(11)	03	Establishment				
		O	1,328.29	1,328.29	1,167.80	(-)160.49
		Inland Fisheries				
(12)	01	Centrally Sponsored Sch	heme			
		O	2,366.80	2,366.80	320.34	(-)2,046.46
(13)	95	State Share in Centrally	Sponsored	Scheme		
		0	312.40	312.40	36.22	(-)276.18
		Dangang for final gavin	a undan the	aharra haada l	sarra mat baam im	timated (Iuma

Reasons for final saving under the above heads have not been intimated (June 2023).

Sl.	Head	Total Grant Actual	Excess (+)
No.		Expenditure	Savings (-)
			(₹ in lakhs)

(v) Instances where the entire provision remained un-utilized:

2403 Animal Husbandry

00

104 Sheep and Wool Development

05 Sheep-Goat Development Department

O 10.00 10.00 0.00 (-)10.00

Reasons for non-utilisation of entire provision under the above head have not been intimated (June 2023).

(vi) Excess occurred under the following heads:

2403 Animal Husbandry

00

107 Fodder and Feed Development

(1) 03 Establishment of Fodder banks (storage/distribution house) (state sector)

O 34.00

37.69 37.69 0.00

R 3.69

Augmentation in provision through re-appropriation by ₹ 3.69 lakh on 01 February 2023 was due to requirement of fund for other departmental expenditure.

- 113 Administrative Investigation and Statistics
- (2) 95 State Share in Centrally Sponsored Scheme

O 0.02

12.35 11.91 (-)0.44

R 12.33

Augmentation in provision through re-appropriation by ₹ 12.33 lakh on 23 November 2022 was due to requirement of fund for pay, dearness allowance and other allowances.

Capital:

- (vii) Out of final saving of ₹ 3,870.01 lakh, no amount could be anticipated for surrender.
- (viii) In view of final saving of ₹ 3,870.01 lakh, supplementary grant of ₹ 2,000.00 lakh obtained in December 2022 proved unnecessary.

Sl.	Head	Total Grant Actual	Excess (+)
No.		Expenditure	Savings (-)
			(₹ in lakhs)

(ix) There was a persistent saving under the Capital Voted Section of the grant for last five years as under-

		(₹ in lakhs)
Year	Budget	Expenditure	Savings
	Provision		
2017-18	784.41	363.85	420.56
2018-19	2,727.78	896.86	1,830.92
2019-20	3,762.69	1,322.73	2,439.96
2020-21	2,895.55	848.89	2,046.66
2021-22	3,049.30	814.54	2,234.76

(x) Saving occurred under the following heads:

4403 Capital Outlay on Animal Husbandry

00

106 Other Live Stock Development

(1) 98 NABARD

O 1,000.00 S 2,000.00 2,973.71 1,498.09 (-)1,475.62 R (-)26.29

Reduction in provision through re-appropriation by ₹ 26.29 lakh on 24 March 2023 was due saving in major works.

4405 Capital Outlay on Fisheries

00

101 Inland Fisheries

(2) 01 Centrally Sponsored Scheme

O 1,845.00 1,845.00 461.00 (-)1,384.00

(3) 95 State Share in Centrally Sponsored Scheme

O 205.00 205.00 51.22 (-)153.78

(4) 98 NABARD

O 700.00 700.00 359.66 (-)340.34

Reasons for final saving under the above heads have not been intimated (June 2023).

Grant No. 28 ANIMAL HUSBANDARY concld.

Sl. Head Total Grant Actual Excess (+)
No. Expenditure Savings (-)
(₹ in lakhs)

(xi) Instances where the entire provision remained un-utilized:

4404 Capital Outlay on Dairy Development

00

- 102 Dairy Development Projects
- 04 Construction work in Dairy Development Directorate

O 500.00 500.00 0.00 (-)500.00 During 2019-20 to 2021-22 also, entire provision under the above head remained un-utilised. Reasons for non-utilisation of entire provision under the head have not been intimated (June 2023).

(xii) Excess occurred under the following head:

4403 Capital Outlay on Animal Husbandry

00

- 101 Veterinary Services and Animal Health
- 10 Veterinary/animal service centers Building construction/land purchase

O 50.00

76.29 76.29 0.00

R 26.29

Augmentation in provision through re-appropriation by ₹ 26.29 lakh on 24 March 2023 was due to requirement of fund for major works.

Grant No. 29 HORTICULTURE DEVELOPMENT

Major Heads

Total Grant/ Actual Excess (+)

Appropriation Expenditure Saving (-)

(₹ in thousands)

Revenue:

2401 Crop Husbandry

Voted-

Original 4,99,38,34

5,36,74,41 3,95,12,59 (-)1,41,61,82

Supplementary 37,36,07

Amount surrendered during the year (March 2023)

Charged-

Original *1,99,48*

1,99,48 1,65,01 (-)34,47

Supplementary ...

Amount surrendered during the year (March 2023)

Capital:

4401 Capital Outlay on Crop Husbandry

Voted-

Original 36,10,01

36,10,01 15,62,50 (-)20,47,51

Supplementary ...

Amount surrendered during the year (March 2023)

NOTES AND COMMENTS

Revenue:

- (i) Out of final saving of ₹ 14,161.82 lakh, no amount could be anticipated for surrender.
- (ii) In view of final saving of ₹ 14,161.82 lakh, supplementary grant of ₹ 3,736.07 lakh obtained in December 2022 proved unnecessary.
- (iii) There was a persistent saving under the Revenue Voted Section of the grant for last five years as under-

•		(₹ in lakhs)
Year	Budget	Expenditure	Savings
	Provision		
2017-18	27,110.74	21,563.47	5,547.27
2018-19	30,744.45	26,282.24	4,462.21
2019-20	32,885.99	26,087.16	6,798.83
2020-21	42,067.36	32,351.15	9,716.21
2021-22	40,186.03	33,233.98	6,952.05

		Grant No. 29	HORTICULTUR	RE DEVELOP	MENT contd	
Sl. No.	Head			Total Grant	Actual Expenditure	Excess (+) Savings (-)
	(iv)	Saving occurred u	under the following	g heads:		(₹ in lakhs)
		Crop Husbandry	y			
	00					
(1)		Horticulture and				
(1)	01	Centrally Sponso		7 200 02	4 000 00	()2 200 02
		O	7,380.02	7,380.02	4,090.00	(-)3,290.02
(2)	03	Horticulture Deve	elonment			
(-)	03	O	26,492.33			
		S	3,681.79	30,302.03	25,746.08	(-)4,555.95
		R	127.91)	- ,	() ,
		January 2023 w	provision throug was due to requi nor works and gran	rement of fur	nd for material	
(3)	09	Grants to Herb R	esearch Institute			
		O	825.00	825.00	671.00	(-)154.00
(4)	13	Mushroom produ O	ction and marketin 98.94	ng scheme 98.94	71.99	(-)26.95
						. ,
(5)	18	Pharmacology ag O	ricultural developr 50.00	50.00	26.33	(-)23.67
(6)	20	Grants to Aromat	ic plants center Se	la Oui		
(0)	20	Oranis to Aromat	400.00	400.00	300.00	(-)100.00
			100.00	100.00	300.00	()100.00
(7)	26	Grants to Aromat	ic plant center and	cluster develop	oment of aromati	c plants
		O	2,250.00	2,250.00	900.00	(-)1,350.00
(8)	28	Support price for Galgal etc.)	Agriculture and H	orticulture prod	lucts (Malta hilly	lemon
		O	175.00			
				47.09	23.73	(-)23.36
		R	(-)127.91			
		_	vision through re-a saving in subsidy.	appropriation by	y ₹ 127.91 lakh o	on 31 January
(9)	25	Establishment of	Madhu Gram at N	vava Danaharra	tlevel in each die	strict
(2)	33	O	110.00	yaya Fanchaya 110.00	40.00	(-)70.00
		9	110.00	110.00	+0.00	(-)/0.00

Sl. No.	Head	Grant No. 29 HO	RTICULTUI	RE DEVELOP Total Grant	MENT contd Actual Expenditure	Excess (+) Savings (-) (₹ in lakhs)
(10)	95	State Share in Centrall	y Sponsored	Scheme		,
		O	1,078.96	1,078.96	358.31	(-)720.65
(11)	98	NABARD Funded O	1,380.00	2 252 05	1 226 05	()1 117 00
		R	973.05	2,353.05	1,236.05	(-)1,117.00
		Augmentation in prov March 2023 was due to	ision throug			
		Reasons for final savi 2023).	ng under the	above heads h	nave not been in	timated (June
	(v)	Instances where the en	tire provision	n remained un-u	tilized:	
	00					
(1)		Horticulture and Vege	•	.•		
(1)	08	Import of seedlings for O	1,400.00	1,400.00	0.00	(-)1,400.00
(2)	32	Scheme for developme O During 2020-21 and remained un-utilised.	10.00	10.00	0.00	(-)10.00
(3)	36	Haulage of Horticultur O	ral Products 100.00	100.00	0.00	(-)100.00
(4)	97	External Aided Schem O	es 2,000.00			
				1,026.95	0.00	(-)1,026.95
		R Reduction in provision 2023 was due to saving	_			on 23 March
		Reasons for non-utilis been intimated (June 2		re provision un	der the above he	eads have not

Revenue: Charged-(vi)

(vi) Out of final saving of ₹ 34.47 lakh, no amount could be anticipated for surrender.

Grant No. 29 HORTICULTURE DEVELOPMENT concld. Sl. Head **Total Grant/** Actual Excess (+) No. **Appropriation Expenditure** Savings (-) (₹ in lakhs) Saving occurred under the following head: (vii) 2401 Crop Husbandry 00 119 Horticulture and Vegetable Crops 03 Horticulture Development 199.48 199.48 165.01 (-)34.47Reasons for final saving under the above head have not been intimated (June 2023). Capital: Voted-Out of final saving of ₹ 2,047.51 lakh, no amount could be anticipated for (viii) surrender. (ix) Recovery of ₹ 775.16 lakh received under the Capital Voted Grant (Appendix-Saving occurred under the following head: (x) 4401 Capital Outlay on Crop Husbandry 119 Horticulture and Vegetable Crops 13 Strengthening of State Horticulture Gardens 200.00 200.00 152.50 (-)47.50Reasons for final saving under the head have not been intimated (June 2023). (xi) Instances where the entire provision remained un-utilized: 4401 Capital Outlay on Crop Husbandry 00 119 Horticulture and Vegetable Crops 97 External Aided Schemes

2,000.00

not been intimated (June 2023).

O

2,000.00

During 2018-19 to 2021-22 also, entire provision under the above head remained un-utilised. Reasons for non-utilisation of entire provision under the head have

0.00

(-)2,000.00

Grant No. 30 WELFARE OF SCHEDULED CASTES

Major Heads

Total Grant

Excess (+)

Expenditure

Saving (-)

(₹ in thousands)

Revenue:

- 2202 General Education
- 2203 Technical Education
- 2204 Sports and Youth Services
- 2205 Art and Culture
- 2210 Medical and Public Health
- 2211 Family Welfare
- 2217 Urban Development
- 2220 Information and Publicity
- 2225 Welfare of Scheduled Castes, Scheduled Tribes, Other Backward Classes and Minorities
- 2230 Labour, Employment and Skill Development
- 2235 Social Security and Welfare
- 2401 Crop Husbandry
- 2403 Animal Husbandry
- 2404 Dairy Development
- 2405 Fisheries
- 2406 Forestry and Wild Life
- 2425 Co-operation
- 2501 Special Programmes for Rural Development
- 2505 Rural Employment
- 2515 Other Rural Development Programmes
- 2701 Medium Irrigation
- **2711** Flood Control and Drainage
- 2810 New and Renewable Energy
- 2851 Village and Small Industries
- 3452 Tourism

Voted-

Original 17,02,84,70

17,38,93,18 11,04,33,69 (-)6,34,59,49

Supplementary 36,08,48

Amount surrendered during the year (March 2023)

The expenditure under Revenue Voted section of the grant does not include $\ge 60,01$ thousand spent out of advance from the Contingency Fund but not recouped to the fund till the close of the year (**Appendix-I**).

The expenditure under Revenue Voted section of the grant includes ₹ 4,62,55 thousand spent out of advance from the Contingency fund in previous years which have been recouped during the financial year 2022-23.

Sl.	Head	Total Grant Actual	Excess (+)
No.		Expenditure	Savings (-)
		₹)	in thousands)

Capital:

4202	Capital Outlay on	Education, Sport	ts, Art and Culture

- 4210 Capital Outlay on Medical and Public Health
- 4211 Capital Outlay on Family Welfare
- 4215 Capital Outlay on Water Supply and Sanitation
- 4225 Capital Outlay on Welfare of Scheduled Castes, Scheduled Tribes, other Backward Classes & Minorities
- 4235 Capital Outlay on Social Security and Welfare
- 4406 Capital Outlay on Forestry and Wild Life
- 4515 Capital Outlay on Other Rural Development Programmes
- 4700 Capital Outlay on Major Irrigation
- 4702 Capital Outlay on Minor Irrigation
- 4711 Capital Outlay on Flood Control Projects
- 4801 Capital Outlay on Power Projects
- 5054 Capital Outlay on Roads and Bridges
- 5055 Capital Outlay on Road Transport
- 5452 Capital Outlay on Tourism

Voted-

Original	3,19,81,08			
		3,55,97,84	2,33,57,81	(-)1,22,40,03
Supplementary	36,16,76			
Amount surrendered	d during the year	(March 2023)		

NOTES AND COMMENTS

Revenue:

- (i) Out of final saving of ₹ 63,459.49 lakh, no amount could be anticipated for surrender.
- (ii) In view of final saving of ₹ 63,459.49 lakh, supplementary grant of ₹ 3,608.48 lakh obtained in December 2022 proved unnecessary.
- (iii) There was a persistent saving under the Revenue Voted Section of the grant for last five years as under-

			(₹ in lakhs)
Year	Budget	Expenditure	Savings
	Provision		
2017-18	1,00,620.97	76,108.62	24,512.35
2018-19	1,20,062.34	87,954.75	32,107.59
2019-20	1,20,953.24	82,957.32	37,995.92
2020-21	1,21,166.22	93,289.04	27,877.18
2021-22	1,50,760.08	87,061.78	63,698.30

Sl. No.	Head	Grant No. 3	0 WELFARE OF S	SCHEDULED (Total Grant	CASTES contd Actual Expenditure	Excess (+) Savings (-) (₹ in lakhs)
	(iv)	Saving occurr	ed under the following	ng heads:		(m mms)
		General Educ Elementary Ed				
		•	Non Government Pri	mary Schools		
(1)			nt under Right to Ed			
, ,		O	3,024.00	3,024.00	2,464.34	(-)559.66
	112	Pradahan Man	ntri Poshan Shakti Ni	rman (PM POSI	HAN)	
(2)	01		nsored Scheme			
		O	4,520.40	4,520.40	3,970.57	(-)549.83
(3)	95	State Share in	Centrally Sponsored			
		O	1,000.00	1,000.00	467.56	(-)532.44
		Secondary Edi				
(4)			Secondary Schools			
(4)	02		onent Plan for Sched		1.005.01	()265.26
		O	2,170.27	2,170.27	1,905.01	(-)265.26
(5)		Samagra Shik				
(5)	01		nsored Scheme	12 216 15	11 202 20	()2 112 95
		O	13,316.15	13,316.15	11,202.30	(-)2,113.85
(6)	95	State Share in	Centrally Sponsored	l Scheme		
		O	1,480.16	1,480.16	1,056.30	(-)423.86
		Technical Ed	ucation			
	00	F : //		4.7		
(7)		-	Sechnical Colleges ar		4	
(7)	03		for Pant College of T		~	()210.57
		O	353.50	353.50	33.93	(-)319.57
	2204 00	Sports and Y	outh Services			
		Sports and Ga	mes			
(8)		-	onent Plan for Sched	luled Castes		
(-)	02	O Special Comp	30.00	30.00	23.23	(-)6.77
			2 2.00			() /

		Grant No. 30 WELF.	ARE OF SC	HEDULED C	ASTES contd	•
SI.	Head		7	Total Grant	Actual	Excess (+)
No.					Expenditure	Savings (-) (₹ in lakhs)
	2210	Medical and Public He	ealth			(m takis)
		Rural Health Services-A				
		Hospitals and Dispensar				
(9)	01	Centrally Sponsored Scl		1000001	4 - 6 - 00	()15=001
		O 1	8,000.01	18,000.01	1,262.00	(-)16,738.01
(10)	95	State Share in Centrally	Sponsored So	cheme		
		0	2,400.01	2,400.01	297.54	(-)2,102.47
		Public Health Prevention and Control	-£ 1:			
(11)		Organization of various		amme under Pi	ublic Private par	tnershin
()	,,,	0	760.00	760.00	163.82	(-)596.18
						()
		Urban Development				
		Integrated Development	v			
	191	Assistance to Local bod	_	ions, Urban De	evelopment Auth	iorities,
(12)	Λ1	Town Improvement Boa				
(12)	01	Centrally Sponsored Scl O	1,408.00			
			1,100.00	1,331.82	861.86	(-)469.96
		R	(-)76.18			
		Reduction in provision				on 29 March
		2023 was due to saving	in grants in a	id other than sa	alary.	
(13)	95	State Share in Centrally	-		272.00	()404.20
		O	676.20	676.20	272.00	(-)404.20
	2225	Welfare of Scheduled	Castes, Scheo	duled Tribes,	Other Backwai	rd Classes
		and Minorities				
		Welfare of Scheduled Co				
(14)		Direction and Administr		C - 11		
(14)	07	Establishment of SCP/T O	101.54	101.54	67.52	(-)34.02
			101.57	101.JT	07.52	(-)37.02
	102	Economic Development				
(15)	01	Centrally Sponsored Scl				
		0	2,734.80	2,734.80	1,486.54	(-)1,248.26

		Grant No. 30 WELFARE	OF SCHEDULED	CASTES contd	•
Sl. No.	Head		Total Grant	Actual Expenditure	Excess (+) Savings (-) (₹ in lakhs)
(16)	03	Private Entrepreneur promoti	on Scheme for Sche	duled Caste person	` /
, ,	02	form Industrial Training Cent		aureu euste perse.	as trained
		· ·	0.08		
		_	36.65	24.52	(-)12.13
		S 10	5.57		()
(17)	07	Grant for Scheduled Caste ap	plicant marriage of o	laughters	
		O 2,64		1,903.50	(-)736.50
(10)	0.5	G	10.1		
(18)	95	State Share in Centrally Spor		51.05	()00 15
		O 150	0.00 150.00	51.85	(-)98.15
	277	Education			
(19)		Centrally Sponsored Scheme			
(1))	01	O 2,96	1.00 2,961.00	76.00	(-)2,885.00
		2,50	2,501.00	70.00	()2,002.00
(20)	03	Operationlization of Industria	l training centers		
		-	3.01 373.01	304.41	(-)68.60
(21)	06	Operationalization of Ashran	Padhati Schools for	Scheduled Caste	S
		O 690	5.01		
			652.93	361.03	(-)291.90
		R (-)4.		· 15 00 1-1-1	01 E-1
		Reduction in provision throu 2023, ₹ 10.00 lakh on 13 Madue to saving in dietary expen	arch 2023 and ₹ 18.0		
(22)	07	Pre-examination training prog			
		O 52:	5.00 525.00	79.79	(-)445.21
(23)	12	Hostels for Scheduled Castes			
		O 610	0.03 610.03	299.39	(-)310.64
(24)	16	Scholarship for Scheduled Ca			
		O 1,150	1,150.00	41.87	(-)1,108.13
·					
(25)	18	Establishment of model resid			
		O 289	9.42 289.42	166.91	(-)122.51

Sl. No.	Head	Grant No. 30 V	VELFARE OF S	CHEDULED (Total Grant	CASTES contd Actual Expenditure	Excess (+) Savings (-) (₹ in lakhs)
(26)	20	Conducting semir Caste and Schedu	nars/workshops/ su led Tribe Welfare	-	n/Promotion for S	` '
		O	20.00	20.00	6.03	(-)13.97
(27)	95	State Share in Cer	• •			
		0	1,662.00	1,662.00	949.56	(-)712.44
(20)		Housing				
(28)	02	Atal Awas Yojna O	200.00	200.00	171.60	(-)28.40
				200.00	171.00	()20.10
		Social Security a Social Welfare	nd Welfare			
		Child Welfare				
(29)	01	Centrally Sponsor				
		O	7,259.70	7,467.70	2,764.35	(-)4,703.35
		S	208.00			
(30)	02	Special Compone	nt Plan for Schedu	ıled Castes		
		O	1,724.32	2,013.34	1,564.46	(-)448.88
		S	289.02	2,013.34	1,304.40	(-)440.00
(31)	95	State Share in Cer	ntrally Sponsored	Scheme		
		O	806.63			
		S	23.12	829.75	291.68	(-)538.07
	0.2					
		National Old Age	_	nme		
(32)		Centrally Sponsor	red Scheme			
		O	2,003.96	2,122.83	573.29	(-)1,549.54
		S	118.87	2,122.03	313.2)	(-)1,547.54
(22)		National Family I				
(33)	U1	Centrally Sponsor	442.47			
				444.90	109.93	(-)334.97
		S	2.43			

		Grant No. 30 WELI	FARE OF S	CHEDULED (CASTES contd	••
Sl.	Head			Total Grant	Actual	Excess (+)
No.					Expenditure	Savings (-)
						(₹ in lakhs)
	60	Other Social Security a	ınd Welfare İ	Programmes		
		Pensions under Social	Security Sch	emes		
(34)	03	Kisan Pension Scheme				
		O	840.00			
		_	() = 0.1	558.99	449.74	(-)109.25
		R	(-)281.01	1	3. 2 01 01 1 11	21.16 1
		Reduction in provision				on 31 March
		2023 was due to saving	g in Social Se	ecurity (Pension	.).	
	2401	Crop Husbandry				
	00	Crop Husbanury				
		Direction and Adminis	tration			
(35)	01	Centrally Sponsored So	cheme			
		0	7,702.31			
				7,758.51	3,396.55	(-)4,361.96
		S	56.20			
(20)	0.5	G G 11	G 1	G 1		
(36)	95	State Share in Centrally	_	Scheme		
		O	856.00	862.25	377.15	(-)485.10
		S	6.25	802.23	3//.13	(-)403.10
			0.25			
	109	Extension and Farmers	' Training			
(37)		Centrally Sponsored So	_			
		O	2,057.40			
				2,057.41	873.22	(-)1,184.19
		S	0.01			
(38)	05	Ctata Chana in Cantualla	C	C - 1		
(36)	93	State Share in Centrally O	_		97.03	(-)132.37
		O	229.40	229.40	97.03	(-)132.37
	114	Development of Oil Se	eds			
(39)		Centrally Sponsored So				
		0	16.20	16.20	1.74	(-)14.46
		Horticulture and Veget	_			
(40)	01	Centrally Sponsored So				
		O	2,118.14	2,118.14	1,015.25	(-)1,102.89
(41)	02	Special Commences D1	n for Calas 1	alad Castas		
(41)	02	Special Component Pla O	in for Schedi 1,346.08	neu Casies		
			1,570.00	1,350.79	563.68	(-)787.11
		S	4.71	-,000.19	203.00	(), 0,.11
			•			

		Grant No. 30 WELF	ARE OF S	CHEDULED (CASTES contd.	·•
Sl.	Head			Total Grant	Actual	Excess (+)
No.					Expenditure	Savings (-)
					•	(₹ in lakhs)
(42)	95	State Share in Centrally	Sponsored	Scheme		,
		0	221.79	221.79	90.92	(-)130.87
			221.79	221.79	, o., 2	()130.07
	2403	Animal Husbandry				
	00	Timmur Trusbumur y				
		Veterinary Services and	Animal He	alth		
(43)		Centrally Sponsored Sci		am		
(10)	01	O	957.98	957.98	46.00	(-)911.98
		O	751.70	751.76	40.00	(-)/11./0
(44)	05	State Share in Centrally	Sponsored	Scheme		
(11)	93	O	305.13	305.13	5.11	(-)300.02
		U	303.13	303.13	3.11	(-)300.02
	2406	Forgetry and Wild Life	0			
		Forestry and Wild Life	C			
		Forestry	1			
(45)		Forest Conservation De	_	ınd Regeneralio	on	
(45)	01	Centrally Sponsored Sch		150.06	72.46	()7((0
		0	150.06	150.06	73.46	(-)76.60
(46)	0.2	3.6.1 6 1.46	1			
(46)	02	Multipurpose plantation				()202.20
		0	414.91	414.91	121.61	(-)293.30
	100	G 11 15 5				
(47)		Social and Farm Forestr	•	1.0		
(47)	04	Plantation of Bamboo a		l Species		
		O	335.00			
				189.79	178.78	(-)11.01
			(-)145.21			
		Reduction in provision	through re-	appropriation b	y ₹ 145.21 lakh	on 29 March
		2023 was due to saving	in grants in	aid other than s	salary.	
	02	Environmental Forestry	and Wild L	ife		
		Wild Life Preservation		<i>y</i> -		
(48)		Centrally Sponsored Sci	heme			
\ - <i>/</i>	01	O	269.00	269.00	138.48	(-)130.52
			207.00	209.00	130.70	(-)130.32

		Grant No. 30	WELFARE OF SO	CHEDULED C	ASTES contd	•
Sl.	Head			Total Grant	Actual	Excess (+)
No.					Expenditure	Savings (-)
					2p	(₹ in lakhs)
	2515	Other Rural De	velopment Progra	mmes		(())
	00	Other Rurar De	velopment i rogra	mmes		
		Community Deve	elonment			
(49)		Centrally Sponso	•			
(12)	01	O Sponso	18,977.18			
		O	10,977.10	16 714 05	10 242 04	()6 471 01
		n	()2 262 22	16,714.85	10,242.94	(-)6,471.91
		R	(-)2,262.33		1 ₹ 752.46	1.1.1 12
			rovision through r			
			and ₹ 1,508.87 lal	kh on 28 Marc	h 2023 was due	e to saving in
		grants in aid other	er than salary.			
(50)	95	State Share in Ce	entrally Sponsored S	Scheme		
()	75	O	3,215.48	Scheme		
		O	3,213.40	2,768.79	1,091.16	(-)1,677.63
		R	(-)446.69	2,700.77	1,071.10	(-)1,077.03
			rovision through 1	ra annranriation	. by ₹ 251.25	lakh on 12
		_	, ₹ 27.14 lakh on			
			due to saving in o	otner departmen	ital expenditure	and grants in
		aid other than sal	lary.			
	789	Special Compone	ent plan for Schedu	le Caste		
(51)	02	Rashtriya Gram S	Swaraj Abhiyan			
		O	0.00			
				931.54	50.00	(-)881.54
		S	931.54			
(52)	95	State Share in Ce	entrally Sponsored S	Scheme		
		O	0.00			
				103.28	60.80	(-)42.48
		S	103.28			
	2701	Medium Irrigat	ion-			
		General				
	001	Direction and Ac	lministration			
(53)			on works in tube we	ell, canal, lift sc	heme	
, ,	0.0	0	200.00	200.00	58.85	(-)141.15
			200.00	200.00	20.02	()1 11115
	2810	New and Renew	ahle Energy			
		Solar Energy	asic Lifei Sy			
		Solar Photovolta	ic Programma			
(54)			_	led Castes		
(37)	02		ent Plan for Schedu		16.00	()720 10
		O	736.10	736.10	16.00	(-)720.10

		Grant No. 30 WELFARE OF SCHE	DULED (CASTES contd	
	Head	Tota	l Grant	Actual	Excess (+)
No.				Expenditure	Savings (-)
					(₹ in lakhs)
		Other			
(55)		Other Expenditure	Y 4		
(55)	02	2 Special Component Plan for Scheduled C O 28.12	28.12	11.58	(-)16.54
		0 28.12	20.12	11.36	(-)10.34
	3452	2 Tourism			
		General General			
	104	4 Promotion and Publicity			
(56)	02	2 Veer Chandra Singh Garhwali tourism se	lf-employ		
		O 250.00	250.00	55.00	(-)195.00
		D	1 1 . 1		·
		Reasons for final saving under the abov	e neads r	nave not been int	imated (June
		2023).			
	(v)	Instances where the entire provision rema	ained un-u	tilized:	
		1			
	2202	2 General Education			
		University and Higher Education			
(1)		Direction and Administration			
(1)	01	Centrally Sponsored Scheme O 324.90	324.90	0.00	()224.00
		O 324.90 During 2021-22 also, entire provision und			(-)324.90
		Burning 2021 22 also, entire provision and	der the de-		a an amisca.
(2)	95	5 State Share in Centrally Sponsored Scher	me		
()	,,,	O 36.10	36.10	0.00	(-)36.10
		During 2021-22 also, entire provision und			()
	2203	3 Technical Education			
	00				
(2)		2 Engineering/Technical Colleges and Insti			
(3)	04	4 Grants in aid for Engineering College, D			()25 00
		O 25.00 During 2017-18 to 2021-22 also, entire p	25.00	0.00	(-)25.00
		un-utilised.	iovision t	muer the above h	ead remained
		un-utilised.			
		5 Art and Culture			
	00				
(4)		2 Promotion of Arts and Culture	lastas.		
(4)	02	2 Special Component Plan for Scheduled C O 50.00	astes 50.00	0.00	(-)50.00
		During 2021-22 also, entire provision und			* *
		2 dring 2021 22 diso, entire provision uni		c . S mode remaine	a an aminoa.

Sl. No.	Head	Grant No. 30 WELFARE OF SO	CHEDULED (Total Grant	CASTES contd Actual Expenditure	Excess (+) Savings (-) (₹ in lakhs)
	2210	Medical and Public Health			(,
		Public Health			
(5)		Prevention and Control of diseases	ity in the State		
(3)	02	Eja-Boi Shagun Scheme for Materni O 367.65	367.65	0.00	(-)367.65
		307.02	307.03	0.00	()507.05
		Urban Development			
		Integrated Development of Small an			
	191	Assistance to Local bodies, Corpora	tions, Urban D	evelopment Auth	iorities,
(6)	07	Town Improvement Boards etc. External Aided Projects			
(0)	91	O 433.00	433.00	0.00	(-)433.00
		During 2021-22 also, entire provision			` '
		Welfare of Scheduled Castes, Schoand Minorities	eduled Tribes,	, Other Backwai	rd Classes
		Welfare of Scheduled Castes			
(7)		Economic Development			
(1)	03	Shilpi Gram Scheme O 25.00			
		23.00	14.00	0.00	(-)14.00
		R (-)11.00			
		Reduction in provision through November 2022 was due to saving 2019-20 to 2021-22 also, entire prutilised.	g in grants in	aid other than sa	alary. During
	2230	Labour, Employment and Skill Do	evelopment		
		Training			
(9)		Apprenticeship Training			
(8)	01	Centrally Sponsored Scheme O 143.56	143.56	0.00	(-)143.56
		During 2021-22 also, entire provision			* *
	2404	Dairy Development			
	00				
(0)		Dairy Development Projects	7 1		
(9)	95	State Share in Centrally Sponsored S O 50.00	50.00	0.00	(-)50.00
		During 2021-22 also, entire provision			

		Grant No.	30 WELFA	RE OF SO	CHEDULED (CASTES contd	
Sl.	Head				Total Grant	Actual	Excess (+)
No.						Expenditure	Savings (-)
							(₹ in lakhs)
		•	nd Wild Life				
		Forestry					
(4.0)			Farm Forestry				
(10)	01		ponsored Sche				
		O		360.00			() 0 -
		.	, ,	10610	253.87	0.00	(-)253.87
		R	` .)106.13		T 106 10 1 11	26.1
			_	_		y ₹ 106.13 lakh	on 26 August
		2022 was di	ue to saving in	grants in	aid other than	salary.	
(11)	95	State Share	in Centrally S	ponsored S	Scheme		
		O		40.00			
					11.90		(-)11.90
		R		(-)28.10			
			-	_		y ₹ 15.53 lakh	_
				•		7 lakh on 25 Ma	arch 2023 was
		due to savin	g in grants in	aid other t	han salary.		
	2501	Special Dre	grammes for	Dural Da	volonmont		
		-	ment Progran		velopment		
			ıral Livelihoo				
(12)			ponsored Sche				
()	01	O	polisored bene	36.54	36.54	0.00	(-)36.54
			trol and Drain	nage			
		Flood Conti					
(12)		Civil Works		,·			
(13)	04	_	rotection opera				
		O		50.00	0.00	0.00	0.00
		D	,	()50 00	0.00	0.00	0.00
		R Raduation i	,	(-)50.00	nnvanniation b	v ₹ 50 00 lalch a	n 02 Eahmann
						y ₹ 50.00 lakh o	ii 02 rebruary
		2025 was di	ue to saving in	HIHIOT WO	IKS.		
		Dangang for	r non utilicatio	on of ortin	eo provision ve	adar tha abaya b	anda hava rat

Reasons for non-utilisation of entire provision under the above heads have not been intimated (June 2023).

Sl.	Head	Grant No. 30 WELFARE O	Total Grant	ASTES contu Actual	Excess (+)
No.	Heau		Total Grant	Expenditure	Savings (-)
110.				Expenditure	(₹ in lakhs)
	(vi)	Excess occurred under the follo	wing heads:		(\ III Iakiis)
	2225	Welfare of Scheduled Castes, and Minorities	Scheduled Tribes,	Other Backwar	rd Classes
	01	Welfare of Scheduled Castes			
		Economic Development			
(1)	08	Grant on death of sweepers whi	le cleaning Sewerag	ge and Spectic ta	nks
		O 20.0	0		
			31.00	31.00	0.00
		R 11.0			
		Augmentation in provision th November 2022 was due to resalary.			
		Salary.			
	2235	Social Security and Welfare			
		Social Welfare			
		Women's Welfare			
(2)	02	Special Component Plan for Sch	neduled Castes		
		O 5,068.1	5		
			5,349.16	5,093.26	(-)255.90
		R 281.0			
		Augmentation in provision thr		•	
		March 2023 was due to require	nent of fund for soc	cial security (Per	ision).
		Other Social Security and Welfa	_		
(2)		Pensions under Social Security			
(3)	02	Special Component Plan for Sci		7 717 00	(1)157.00
		O 7,560.0	7,560.00	7,717.08	(+)157.08
	2406	Forestry and Wild Life			
	02	Environmental Forestry and Wi	ld Life		
	110	Wild Life Preservation			
(4)	95	State Share in Centrally Sponso			
		O 21.0			
			49.10	33.57	(-)15.53
		R 28.1		1 = 15.50	1.11 26
		Augmentation in provision the			
		August 2022, ₹ 11.60 lakh on	•		
		2023 was due to requirement of	rund for wages, ma	imienance and m	illor works.

Sl.	Head	Total Grant	Actual	Excess (+)
No.			Expenditure	Savings (-)
				(₹ in lakhs)

- 04 Afforestation and Ecology Development
- 101 National Afforestation and Ecology Development Programme
- (5) 01 Centrally Sponsored Scheme

O 540.00

791.34 556.13 (-)235.21

R 251.34

Augmentation in provision through re-appropriation by ₹ 106.13 lakh on 26 August 2022 and ₹ 145.21 lakh on 29 March 2023 was due to requirement of fund for grants in aid other than salary.

2505 Rural Employment

- 02 Rural Employment Guarantee Scheme
- 101 National Rural Employment Guarantee Scheme
- (6) 01 Centrally Sponsored Scheme

O 4,158.87 S 315.55 7,206.03 7,206.03 0.00 R 2,731.61

Augmentation in provision through re-appropriation by ₹ 753.46 lakh on 13 September 2022, ₹ 469.28 lakh on 10 January 2023, ₹ 1,004.28 lakh on 22 March 2023 and ₹ 504.59 lakh on 28 March 2023 was due to requirement of fund for grants in aid other than salary.

2711 Flood Control and Drainage

- 01 Flood Control
- 103 Civil Works
- (7) 03 Construction

O 300.00

350.00 349.81 (-)0.19

R 50.00

Augmentation in provision through re-appropriation by ₹ 50.00 lakh on 02 February 2023 was due to requirement of fund for minor works.

Capital:

- (vii) Out of final saving of ₹ 12,240.03 lakh, no amount could be anticipated for surrender.
- (viii) In view of final saving of ₹ 12,240.03 lakh, supplementary grant of ₹ 3,616.76 lakh obtained in December 2022 proved unnecessary.

		Grant No. 30 WEI	FARE OF	SCHEDULED	CASTES contd	••
Sl. No.	Head			Total Grant	Actual Expenditure	Excess (+) Savings (-) (₹ in lakhs)
	(ix)	There was a persister	•	der the Capital	Voted Section of	f the grant for
		last five years as unde	er-			
					(₹ in lakhs)	
			Budget Provision	Expenditure	Savings	
		2017-18	30,623.93	24,435.21	6,188.72	
		2018-19	33,133.26	23,505.53	9,627.73	
		2019-20	32,665.51	23,800.03	8,865.48	
		2020-21	42,818.73	30,320.38	12,498.35	
		2021-22	61,685.11	31,381.05	30,304.06	
	(x)	Saving occurred unde	r the followi	ng heads:		
	4202	Capital Outlay on E	ducation, Sp	orts, Art and C	Culture	
		General Education				
	202	Secondary Education				
(1)	02	Special Component P	lan for Scheo	duled Castes		
		O	300.00	300.00	117.00	(-)183.00
	02	Technical Education				
		Engineering/Technica	ıl Colleges aı	nd Institutes		
(2)		Pant College of Techr	•			
		0	376.56	C		
				331.57	159.56	(-)172.01
		R	(-)44.99			
		Reduction in provision	on through r	e-appropriation	by ₹ 44.99 lakh	on 29 March
		2023 was due to savin				
	04	Art and Culture				
		Other Expenditure				
(3)		Promotion of arts and	Culture			
· /	0.5	O	20.00	20.00	14.71	(-)5.29
	<i>01</i> 102	Capital Account of V Water Supply Rural Water Supply		•	on	
(4)	95	State Share in Central		d Scheme		
		O	1,500.00			
		S	3,491.76	4,991.76	3,934.32	(-)1,057.44

		Grant No. 30 WEI	LFARE OF SC	CHEDULED (CASTES contd.	••
Sl.	Head		1	Total Grant	Actual	Excess (+)
No.					Expenditure	Savings (-)
						(₹ in lakhs)
		Sewerage and Sanitat	tion			
		Sewerage Services				
(5)	01	Centrally Sponsored S				
		O	1,863.00	1,863.00	846.55	(-)1,016.45
(6)	95	State Share in Central	lly Sponsored S	Scheme		
		O	207.00	207.00	94.06	(-)112.94
	4515	Capital Outlay on O	ther Rural De	velopment Pr	ogrammes	
		Community Developr	ment			
(7)		Special Component P		led Castes		
		O	3,162.28	3,162.28	255.02	(-)2,907.26
(8)	04	· MLA Fund				
. ,		0	6,407.75	6,407.75	4,998.00	(-)1,409.75
	4=0.0					
		Capital Outlay on M		n		
		Construction of Tube				
(9)		Direction and Adminit Special Component P		lad Castas		
(2)	02	O	200.00	200.00	168.17	(-)31.83
		O	200.00	200.00	100.17	(-)51.05
	06	Tubewell, canal and l	ift construction	n/renovation w	ork	
		Direction and Admini	istration			
(10)	02	Construction work				
		O	250.00	250.00	199.96	(-)50.04
	4702	Capital Outlay on M	linor Irrigatio	n		
	00					
		Surface Water				
(11)	01	Centrally Sponsored S		40000		() (- 0
		O	400.00	400.00	123.30	(-)276.70
(12)	95	State Share in Central	lly Sponsored S	Scheme		
		O	50.00	50.00	13.70	(-)36.30
	04	Capital Outlay on R District & Other Road		ges		
(12)		Road Works	1 6 6 1 1 1	1.10		
(13)	02	Special Component P			2.265.04	()1.534.15
		O	4,800.00	4,800.00	3,265.84	(-)1,534.16

Sl. No.	Head	To	tal Grant	Actual Expenditure	Excess (+) Savings (-) (₹ in lakhs)
(14)	80 104	Capital Outlay on Tourism General Promotion and Publicity New schemes for tourism development O 200.00 Reasons for final saving under the ab	200.00	82.68	(-)117.32
	(xi)	2023). Instances where the entire provision ren			· ·
(1)	<i>02</i> 104	Capital Outlay on Education, Sports, Technical Education Polytechnics Construction/ Strengthening of Buildin (Men/Women)	gs of State l	Polytechnic Insti	
(2)		O 200.00 During 2021-22 also, entire provision u Engineering/Technical Colleges and In Engineering College Dwarahat		0.00 ove head remain	(-)200.00 ed un-utilised.
	4210	O 50.00 During 2019-20 to 2021-22 also, entire un-utilised.		0.00 under the above l	(-)50.00 nead remained
(3)	<i>02</i> 110	Capital Outlay on Medical and Public Rural Health Services Hospitals and Dispensaries Construction of Non-residential buildin O 300.00 During 2021-22 also, entire provision under the services of the service	ags 300.00	0.00 ove head remain	(-)300.00 ed un-utilised.
(4)	<i>00</i> 101	Capital Outlay on Family Welfare Rural Family Welfare Service Construction of buildings of Up-Kendre O 50.00 During 2021-22 and 2021-22 also, remained un-utilised.	50.00	0.00 vision under the	(-)50.00 e above head

Sl. No.	Grant No. 30 WELFARE Head	OF SCHEDULED (Total Grant	CASTES contd Actual Excess (+) Expenditure Savings (-) (₹ in lakhs)
(5)	•	9.65 199.65	
(6)	102 Rural Water Supply02 Establishment of Hand PumpO47	3.00 473.00	0.00 (-)473.00
(7)	4225 Capital Outlay on Welfare Backward Classes and Min 01 Welfare of Scheduled Castes 190 Investment in Public Sector at the Scheduled Company of the Scheduled Company	and Other Undertaking Caste Corporation for 0.00 30.00	gs. Self Employment 0.00 (-)30.00
(8)		4.70 284.70	0.00 (-)284.70 vision under the above head
(9)		0.00 300.00	ls in each district 0.00 (-)300.00 under the above head remained
(10)	95 State Share in Centrally Spor	nsored Scheme 5.35 375.35	0.00 (-)375.35
(11)		1.86 231.86	0.00 (-)231.86 vision under the above head

Sl. No.	Head	Grant No. 30 WELFARE OF SO	CHEDULED (Total Grant	CASTES contd Actual Expenditure	Excess (+) Savings (-) (₹ in lakhs)
(12)		Other Expenditure Construction of Directorate building O 125.00	125.00	0.00	(-)125.00
(13)	<i>00</i> 102	Ground Water Special Component Plan for SCs O 100.00	on 0.00	0.00	0.00
		R (-)100.00 Reduction in provision through re-ap 2023 was due to saving in major wo provision under the above head remains	ppropriation by orks. During 20	y ₹ 100.00 lakh o 20-21 and 2021-:	n 08 February
(14)	<i>05</i> 190	Capital Outlay on Power Projects Transmission and Distribution Investments in Public Sector and off External Aided Projects O 668.44 During 2018-19 to 2021-22 also, enunutilised.	ner undertaking 668.44	0.00	(-)668.44 nead remained
		Reasons for non-utilisation of entir been intimated (June 2023).	e provision un	nder the above h	eads have not
	(xii)	Excess occurred under the following	g heads:		
(1)	<i>02</i> 105	Capital Outlay on Education, Spo Technical Education Engineering/Technical Colleges and Engineering College Ghurdaudi O 50.00		ulture	
		R 44.99 Augmentation in provision throug March 2023 was due to requirement		•	

Sl. Head Total Grant Actual Excess (+)
No. Expenditure Savings (-)
(₹ in lakhs)

4702 Capital Outlay on Minor Irrigation

 Ω

101 Surface Water

(2) 02 Special Component Plan for SCs

O 400.00

500.00 500.00 0.00

R 100.00

Augmentation in provision through re-appropriation by $\rat{100.00}$ lakh on 08 February 2023 was due to requirement of fund for major works.

Grant No. 31 WELFARE OF SCHEDULED TRIBES

Major Heads

Total Grant

Actual

Excess (+)

Expenditure

Saving (-)

(₹ in thousands)

Revenue:

- 2202 General Education
- 2203 Technical Education
- 2204 Sports and Youth Services
- 2205 Art and Culture
- 2210 Medical and Public Health
- 2211 Family Welfare
- 2217 Urban Development
- 2220 Information and Publicity
- 2225 Welfare of Scheduled Castes, Scheduled Tribes, Other Backward Classes and Minorities
- 2230 Labour, Employment and Skill Development
- 2235 Social Security and Welfare
- 2401 Crop Husbandry
- 2403 Animal Husbandry
- 2404 Dairy Development
- 2405 Fisheries
- 2406 Forestry and Wild Life
- 2425 Co-operation
- 2501 Special Programmes for Rural Development
- 2505 Rural Employment
- 2515 Other Rural Development Programmes
- 2701 Medium Irrigation
- **2711** Flood Control and Drainage
- 2810 New and Renewable Energy
- 2851 Village and Small Industries
- 3452 Tourism

Voted-

Original 4,37,24,44

4,66,40,97 2,71,94,94 (-)1,94,46,03

Supplementary 29,16,53

Amount surrendered during the year (March 2023)

The expenditure under Revenue Voted section of the grant includes ₹ 1,03,58 thousand spent out of advance from the Contingency fund in previous years which have been recouped during the financial year 2022-23.

The expenditure under Revenue Voted section of the grant includes ₹ 1,71,35 thousand which are lying unspent in DDO's Bank Accounts as on 31.03.2023.

Sl.	Head	Total Grant	Actual	Excess (+)			
No.			Expenditure	Savings (-)			
			(₹ i	n thousands)			
Cap	ital:						
	4202	Capital Outlay on Education, Sports, Art and C	ulture				
	4211	Capital Outlay on Family Welfare					
	4215	Capital Outlay on Water Supply and Sanitation					
	4225	Capital Outlay on Welfare of Scheduled Castes,	Scheduled Tril	bes, other			
		Backward Classes & Minorities					
	4515	Capital Outlay on Other Rural Development Pro	ogrammes				
	4700	Capital Outlay on Major Irrigation					
	4702	Capital Outlay on Minor Irrigation					
	4711	Capital Outlay on Flood Control Projects					
	4801	Capital Outlay on Power Projects					
	5054	Capital Outlay on Roads and Bridges					

Voted-

5452

Original	1,39,59,18			
		1,52,77,30	1,07,07,99	(-)45,69,31
Supplementary	13,18,12			
Amount surrendere	ed during the year	(March 2023)		

NOTES AND COMMENTS

Capital Outlay on Tourism

Revenue:

- (i) Out of final saving of ₹ 19,446.03 lakh, no amount could be anticipated for surrender.
- (ii) In view of final saving of ₹ 19,446.03 lakh, supplementary grant of ₹ 2,916.53 lakh obtained in December 2022 proved unnecessary.
- (iii) There was a persistent saving under the Revenue Voted Section of the grant for last five years as under-

			(₹ in lakhs)
Year	Budget	Expenditure	Savings
	Provision		
2017-18	31,542.40	22,508.42	9,033.98
2018-19	36,387.92	24,178.87	12,209.05
2019-20	38,432.74	23,902.84	14,529.90
2020-21	39,264.30	28,014.30	11,250.00
2021-22	42,625.62	28,652.09	13,973.53

	Grant No. 31	WELFARE OF SO	CHEDULED T	TRIBES contd	
Head			Total Grant	Actual	Excess (+)
				Expenditure	Savings (-)
					(₹ in lakhs)
(iv)	Saving occurre	d under the following	g heads:		
2202	General Educ	ation			
			nary Schools		
02	Reimbursemen	t under the Right to E	Education Act		
	O	672.00			
			664.00	547.63	(-)116.37
	R	(-)8.00			
	Reduction in p	provision through re-	-appropriation	by ₹ 8.00 lakh	on 16 March
	2023 was due t	o saving in other dep	artmental expe	nditure.	
112	National Progr	amme of Mid Day M	eals in Schools		
	_				
	0	403.13	403.13	336.86	(-)66.27
					. ,
95	State Share in	Centrally Sponsored S	Scheme		
	O	208.26	208.26	33.47	(-)174.79
02	Secondary Edu	cation			
	~				
	0	3,045.58	3,045.58	1,209.11	(-)1,836.47
95	State Share in (Centrally Sponsored S	Scheme		
,,,				134.35	(-)296.21
		130.20	150.50	131.33	()250.21
	Sports and Yo	outh Services			
	5				
02	-		15.00	0.60	()(21
	O	15.00	15.00	8.69	(-)6.31
2210	Medical and F	ublic Health			
03	Rural Health S	ervices-Allopathy			
110	Hospitals and I	Dispensaries			
01	Centrally Spon	sored Scheme			
	O	2,764.00	2,764.00	209.00	(-)2,555.00
02	Establishment	of Community Health	n Centre		
	O	357.26	357.26	270.18	(-)87.08
	(iv) 2202 01 102 02 112 01 95 02 113 01 95 2204 00 001 02 2210 03 110 01	(iv) Saving occurred 2202 General Educion 01 Elementary Educion 102 Assistance to November 02 Reimbursement 0 R Reduction in programment 112 National Programment 112 National Programment 0 95 State Share in Oron 00 95 State Share in Oron 01 Centrally Sport 01 Centrally Sport 02 Secondary Educinary Educinary 113 Samagra Shiks 01 Centrally Sport 01 Centrally Sport 02 Organization oron 03 Rural Health State 110 Hospitals and It 01 Centrally Sport 01 Centrally Sport 02 Establishment 03 Establishment 03 Establishment 04 05 06 07 08 09 09 09 09 09 09 09	(iv) Saving occurred under the following 2202 General Education 01 Elementary Education 102 Assistance to Non Government Print 02 Reimbursement under the Right to Education Reduction in provision through received as a due to saving in other deputed as a due to saving in other	(iv) Saving occurred under the following heads: 2202 General Education 01 Elementary Education 102 Assistance to Non Government Primary Schools 02 Reimbursement under the Right to Education Act 0 672.00 Reduction in provision through re-appropriation 2023 was due to saving in other departmental expension 112 National Programme of Mid Day Meals in Schools 01 Centrally Sponsored Scheme 0 403.13 403.13 95 State Share in Centrally Sponsored Scheme 0 208.26 208.26 02 Secondary Education 113 Samagra Shiksha 01 Centrally Sponsored Scheme 0 3,045.58 95 State Share in Centrally Sponsored Scheme 0 430.56 2204 Sports and Youth Services 00 001 Direction and Administration 02 Organization of tournaments 0 15.00 2210 Medical and Public Health 03 Rural Health Services-Allopathy 110 Hospitals and Dispensaries 01 Centrally Sponsored Scheme 0 2,764.00 2,764.00	(iv) Saving occurred under the following heads: 2202 General Education 01 Elementary Education 102 Assistance to Non Government Primary Schools 02 Reimbursement under the Right to Education Act O 672.00 664.00 547.63 R (-)8.00 Reduction in provision through re-appropriation by ₹ 8.00 lakh 2023 was due to saving in other departmental expenditure. 112 National Programme of Mid Day Meals in Schools 01 Centrally Sponsored Scheme O 403.13 403.13 336.86 95 State Share in Centrally Sponsored Scheme O 208.26 208.26 33.47 02 Secondary Education 113 Samagra Shiksha 01 Centrally Sponsored Scheme O 3,045.58 3,045.58 1,209.11 95 State Share in Centrally Sponsored Scheme O 430.56 430.56 134.35 2204 Sports and Youth Services 00 001 Direction and Administration 02 Organization of tournaments O 15.00 15.00 8.69 2210 Medical and Public Health 03 Rural Health Services-Allopathy 110 Hospitals and Dispensaries 01 Centrally Sponsored Scheme O 2,764.00 2,764.00 209.00 02 Establishment of Community Health Centre

Grant No. 31 WELFARE OF SCHEDULED TRIBES contd... Sl. Head **Total Grant** Actual Excess (+) No. **Expenditure** Savings (-) (₹ in lakhs) (9) 03 Establishment of Primary Health Center O 75.76 75.76 42.51 (-)33.25(10)95 State Share in Centrally Sponsored Scheme 359.00 359.00 44.73 (-)314.2706 Public Health 101 Prevention and Control of diseases (11)99 Organization of various Health programme under Public Private Partnership O 160.00 160.00 32.69 (-)127.312211 Family Welfare 00 101 Rural Family Welfare Services (12)01 Centrally Sponsored Scheme \mathbf{O} 303.50 303.52 143.30 (-)160.22S 0.02 2225 Welfare of Scheduled Castes, Scheduled Tribes, Other Backward Classes

and Minorities

- 02 Welfare of Scheduled Tribes
- 001 Direction and Administration
- (13)02 Operation of Eklavya residential schools

O 307.47

302.98

59.13

(-)243.85

R (-)4.49

Reduction in provision through re-appropriation by ₹ 2.49 lakh on 02 March 2023 and ₹ 2.00 lakh on 29 March 2023 was due to saving in travelling allowance, payment for professional and specialized services, operation, maintenance of vehicles and purchase of fuel.

03 Tribe Welfare Directorate (14)

> O 241.10

> > 243.10 214.94

(-)28.16

R 2.00

Augmentation in provision through re-appropriation by ₹ 2.00 lakh on 29 March 2023 was due to requirement of fund for purchase of official vehicle.

Sl. No.	Head	Grant No.	31 WELFA	ARE OF S	CHEDULED T Total Grant	FRIBES contd Actual Expenditure	Excess (+) Savings (-) (₹ in lakhs)
(15)	04	Establishme O	ent of Uttarak	hand Sche 95.22	duled Tribes Co	ommission	(\makins)
		R		2.49	97.71	71.87	(-)25.84
		-	due to requ	_		on by ₹ 2.49 lakh ayment for Prof	
(16)	05	Tribal Advi	sory Council	32.26			
		S		9.22	41.48	27.03	(-)14.45
(17)	06	Operation o	f Tribal Rese	arch Institu 77.69	ute and Museun 77.69	n 39.80	(-)37.89
(18)		Economic D Centrally Sp O	onsored Sch	eme 1,000.00	1,000.00	306.02	(-)693.98
(19)	05	Projects for O	development	of Schedu 30.00	aled Tribes 30.00	24.90	(-)5.10
(20)	06	Developmen O	nt of Buxa an	d Raji Trib 100.00			
		R		(-)75.00	25.00	22.89	(-)2.11
					-appropriation laid other than s	by ₹ 75.00 lakh salary.	on 31 March
(21)		Education Hostel and i	ts Maintenan	ce for Sch	eduled Tribes S 258.67	tudents	(-)65.62
(22)	06		ent of Govern		strial Training I 605.52		(-)149.47
(23)	07	Grants for A		s/hostels as 1,005.00	nd primary scho	ools 884.01	(-)120.99

		Grant No. 31 WELFARE OF SCHEDULED TRIBES contd				
Sl.	Head			Total Grant	Actual	Excess (+)
No.					Expenditure	Savings (-)
					2	(₹ in lakhs)
(24)	10	Pre-examination coa	ching for Civil &	k Allied Servi	ces for ST Stude	` ,
` ′	10	0	70.00	o i iiiioa soi vi		1100
		O	70.00	55.00	53.38	(-)1.62
		R	(-)15.00	33.00	33.30	(-)1.02
		Reduction in provisi		nnronriation	by ₹ 15.00 lakh	on 31 March
						on 31 March
		2023 was due to savi	ng in grants in a	id other than :	salary.	
(25)	95	State Share in Centra	ally Sponsored S	cheme		
(==)))	O	140.00	140.00	8.23	(-)131.77
		O	140.00	140.00	0.23	(-)131.77
	2230	Labour, Employme	nt and Skill De	velonment		
		Employment Service	nt and Skin De	velopment		
		Direction and Admir	nistration			
(26)		Establishment of Tea		Centre		
(- /	02	O	31.52	Centre		
		O	31.32	33.99	28.47	(-)5.52
		S	2.47	33.77	20.17	()3.32
		S .	2.17			
	2235	Social Security and	Welfare			
		Social Welfare	vv char c			
		Welfare of Handicap	ned			
(27)		Divyang Pension, Ti	•	on, Dwarf Pen	sion and Allowa	nce for
` ′	0-	Divyang Children fro				1100 101
					2 92 00	()02 61
		0	4,75.61	4,75.61	3,83.00	(-)92.61
	102	Child Welfare				
(28)		Centrally Sponsored	Sahama			
(20)	01	O Sponsored	1,347.82			
		S	1,155.46	2,484.66	936.78	(-)1,547.88
		R	(-)18.62	2,464.00	930.78	(-)1,547.88
		Reduction in provision		propriation by	, ₹ 18 62 lakh on	26 December
		2022 was due to savi				20 December
		2022 was due to savi	ng in transfer of	CSS 10 SNA.		
(29)	95	State Share in Centra	ally Sponsored S	cheme		
		O	161.59			
		S	252.72	432.93	103.70	(-)329.23
		R	18.62			
		Augmentation in pr	ovision through	re-appropria	tion by ₹ 18.6	2 lakh on 26
		December 2022 was				
			•			
	104	Welfare of Aged, Inf	irm and Destitut	e		
(30)		Old age pension				
` ′	J 2	O	3,200.00	3,200.00	1,844.61	(-)1,355.39
		_	2,20.00	2,200.00	1,011101	()1,555.59

Grant No. 31 WELFARE OF SCHEDULED TRIBES contd... Sl. Head **Total Grant** Actual Excess (+) No. **Expenditure** Savings (-) (₹ in lakhs) 200 Other Programmes (31)02 Kisan Pension Yojana 125.00 125.00 74.75 (-)50.25(32)03 Integrated Child Development Schemes State Government Honorarium on Scheduled Tribal Centers O 775.74 979.12 613.88 (-)365.24S 203.38 03 National Social Assistance Programme 102 National Family Benefit Scheme (33)01 Centrally Sponsored Scheme 69.54 86.48 54.48 (-)32.00S 16.94 2401 Crop Husbandry 001 Direction and Administration (34)01 Centrally Sponsored Scheme O 1,055.51 S 12.49 926.77 456.77 (-)470.00R (-)141.23Reduction in provision through re-appropriation by ₹ 130.00 lakh on 25 March 2023 and ₹ 11.23 lakh on 31 March 2023 was due to saving in grants in aid other than salary. (35)95 State Share in Centrally Sponsored Scheme O 118.00 S 1.39 103.79 50.55 (-)53.24R (-)15.60Reduction in provision through re-appropriation by ₹ 14.44 lakh on 25 March 2023 and ₹ 1.16 lakh on 31 March 2023 was due to saving in grants in aid other than salary. 119 Horticulture and Vegetable Crops (36)01 Centrally Sponsored Scheme

525.58

525.58

76.50

(-)449.08

O

		Grant No. 31	WELFARE OF SO	CHEDULED T	TRIBES contd	
Sl.	Head			Total Grant	Actual	Excess (+)
No.					Expenditure	Savings (-)
						(₹ in lakhs)
(37)	04	Horticulture dev	elopment of person	al development	/Tribal areas in U	Jttarakhand
		O	35.00			
				29.50	25.24	(-)4.26
		R	(-)5.50			
		_	rovision through re-		•	on 24 March
		2023 was due to	saving in grants in	aid other than s	salary.	
(38)	14	Intensive and of	f-season vegetable p	roduction plan	c	
(50)	17	O	27.00	27.00	12.50	(-)14.50
		O	27.00	27.00	12.30	()1 1.50
(39)	16	National Missio	n on Micro Irrigatio	n Scheme		
		O	107.00	107.00	45.25	(-)61.75
						,
(40)	17	PMKSY under	Per Drop More Crop)		
		O	128.78	128.78	0.84	(-)127.94
(41)	95		entrally Sponsored			
		O	70.40	70.40	13.77	(-)56.63
	2402	A	. 1			
	2403 00	Animal Husbar	nary			
		Veterinary Serv	ices and Animal Hea	alth		
(42)		Centrally Spons		aitii		
(.=)	01	O Spons	495.26	495.26	23.83	(-)471.43
		O	175.20	193.20	23.03	() 1/ 1.13
(43)	95	State Share in C	entrally Sponsored	Scheme		
		O	162.04			
				158.48	2.65	(-)155.83
		R	(-)3.56			
		Reduction in pr	ovision through re-	appropriation l	by ₹ 3.56 lakh o	on 03 January
		2023 was due to	saving in other dep	artmental expe	nditure.	
	2406	Forestry and V	Vild I ifa			
		_	Forestry and Wild L	ife		
		Wild Life Prese		ije		
(44)		Centrally Spons				
` ′	01	O O	275.00	275.00	59.49	(-)215.51
			,	., 5 . 5 0		() = = = = =
			4 B 1B			

2501 Special Programmes for Rural Development *01 Integrated Rural Development Programme*

003 Training

		Grant No. 31 WELFA	ARE OF SCI	HEDULED 7	TRIBES contd	
Sl.	Head		T	otal Grant	Actual	Excess (+)
No.					Expenditure	Savings (-)
(45)						(₹ in lakhs)
(45)	95	State Share in Centrally S	•	heme		
		O	523.12	460.01	174.05	()20(0(
		n	()(2.21	460.91	174.85	(-)286.06
		R Reduction in provision t	(-)62.21	nranriation b	y ₹ 62.21 lalah .	on 10 Ionuomi
		2023 was due to saving in			•	on 12 January
	2515	Other Rural Developme	ent Program	mes		
		Community Developmen	ıt.			
(46)		Centrally Sponsored Sch				
	01		2,365.33			
			_,	1,889.21	1,008.34	(-)880.87
		R (-	-)476.12	,	,	()
		Reduction in provision	through re-	-appropriatio	n by ₹ 110.01	lakh on 13
		September 2022 and ₹ 36	66.11 lakh on	22 March 20	023 was due to sa	aving in other
		departmental expenditure	e.			
(47)	95	State Share in Centrally S	•	heme		
		O	275.11			
			() 2 6 6 5	238.44	84.04	(-)154.40
			(-)36.67	. ,.	1 = 26.67	1.11 12
		Reduction in provision	-		•	
		September 2022 was due	to saving in	otner departn	nentai expenditu	re.
	796	Sub-Plan for Scheduled	Tribe Areas			
(48)		State Share in Centrally		heme		
(-)))	O	0.00	incine.		
			0.00	19.39	9.60	(-)9.79
		S	19.39	-,,		()
	2701	Medium Irrigation				
	80	General				
		Direction and Administra				
(49)	04	Small construction works				
		O	250.00	250.00	29.10	(-)220.90
	2711	Elect Control and Due	·			
		Flood Control and Drai	ınage			
		Flood Control				
(50)		Civil Works	lza			
(30)	02	For flood protection work O	ks 200.00	200.00	167.80	(-)32.20
		U	200.00	200.00	107.00	(-)32.20

		Grant No. 31 WELFARE OF SCHEDULED TRIBES contd				
Sl.	Head		Tota	l Grant	Actual	Excess (+)
No.					Expenditure	Savings (-)
					•	(₹ in lakhs)
	2851	Village and Small Indus	tries			,
	00					
		Handloom Industries				
(51)		Special Incentive Scheme	for Women of	Tharoo. B	oxa and Other T	ribes
. /	0.5	O	50.00	50.00	15.74	(-)34.26
		O	50.00	50.00	13.71	()3 1.20
	3/52	Tourism				
		General				
		Promotion and Publicity				
(52)		Special Components Plan	for ST			
(32)	02	O	250.00	250.00	124.73	(-)125.27
		O	230.00	230.00	124./3	(-)123.27
		Reasons for final saving	under the abov	za hande h	eave not been in	ntimated (June
		2023).	under the above	c iicaus ii	iave not occir n	itiliated (Julie
		2023).				
	()	T . 1 .1			1	
	(v)	Instances where the entire	provision rema	ained un-u	tilized:	
	2202	C				
		General Education				
		University and Higher Ed				
(1)		Government Colleges and				
(1)	01	Centrally Sponsored Sche		60.00	0.00	()(0,00
		0	69.00	69.00	0.00	(-)69.00
		During 2021-22 also, enti	re provision und	der the abo	ove head remain	ed un-utilised.
(2)	95	State Share in Centrally S	•			
		0	7.00	7.00	0.00	(-)7.00
		During 2021-22 also, enti	re provision un	der the abo	ove head remain	ed un-utilised.
	2203	Technical Education				
	00					
	105	Polytechnics				
(3)	03	General Polytechnic				
		0	100.00	100.00	0.00	(-)100.00
						, ,
	2205	Art and Culture				
	00					
	001	Direction and Administra	tion			
(4)	02	Scheme for documentation	on, conservation	and up-gr	radation of art a	nd culture of
		Schedule Tribe		1 8		
		0	20.00	20.00	0.00	(-)20.00
		During 2021-22 also, enti				* *
		Daining 2021-22 aiso, Cliti	re brosion and	aci inc abt	ove mean remain	oa un-unnscu.

Grant No. 31 WELFARE OF SCHEDULED TRIBES contd... Sl. Head **Total Grant** Actual Excess (+) No. **Expenditure** Savings (-) (₹ in lakhs) 796 Sub-Plan for Scheduled Tribe Areas (5) 03 Purchase of Traditional Musical Instruments and Costumes 20.00 20.00 0.00 (-)20.00During 2020-21 and 2021-22 also, entire provision under the above head remained un-utilised. 2210 Medical and Public Health 06 Public Health 101 Prevention and Control of diseases (6) 02 Eja-Boi Shagun Scheme for Maternity in the State 74.40 74.40 0.00 (-)74.402217 Urban Development 03 Integrated Development of Small and Medium Towns 191 Assistance to Local bodies, Corporations, Urban Development Authorities, Town Improvement Boards etc. (7) 97 External Aided Projects \mathbf{O} 83.00 68.33 0.00 (-)68.33R (-)14.67Reduction in provision through re-appropriation by ₹ 14.67 lakh on 29 March 2023 was due to saving in other departmental expenditure. During 2021-22 also, entire provision under the above head remained un-utilised. 2225 Welfare of Scheduled Castes, Scheduled Tribes, Other Backward Classes and Minorities 02 Welfare of Scheduled Tribes 102 Economic Development 04 Shilpi Gram Yojana (8) O 10.00 0.00 0.00 0.00 (-)10.00R Reduction in provision through re-appropriation by ₹ 10.00 lakh on 31 March 2023 was due to saving in grants in aid other than salary. During 2019-20 to 2021-22 also, entire provision under the above head remained un-utilised. (9) 95 State Share in Centrally Sponsored Scheme 100.00 100.00 0.00 (-)100.00O During 2021-22 also, entire provision under the above head remained un-utilised.

Sl. No.	Head	Grant No. 31 WE	CLFARE OF S	CHEDULED Total Grant	FRIBES contd Actual Expenditure	Excess (+) Savings (-) (₹ in lakhs)
	277	Education				
(10)	01	Centrally Sponsored	Scheme			
		O	1,460.00	1,460.00	0.00	(-)1,460.00
(11)	05	Scholarship and Nor Class 1 to 10	n-recurring assi	stance to the Sc	cheduled Tribe St	udents of
		O	300.00	300.00	0.00	(-)300.00
(12)	09	Laptop distribution s Classes		lents studying in	n engineering and	l medical
		O	50.00	0.00	0.00	0.00
		R	(-)50.00	0.00	0.00	0.00
		Reduction in provis 2023 was due to sa 2021-22 also, entire	ion through re ving in grants	in aid other tha	an salary. During	g 2020-21 and
(13)	11	Maharaja Jagat Dev O	Education Fun 30.00	d for Buxa Trib	e	
				0.00	0.00	0.00
		R Reduction in provis 2023 was due to sa 2021-22 also, entire remained un-utilised	ving in grants provision unde	in aid other th	nan salary. Durin	
(14)	12	Chetak Siksha Protsa O	ahan Yojana fo 50.00	r Tharu Tribes		
		O	30.00	20.00	0.00	(-)20.00
		R	(-)30.00	20.00	0.00	()20.00
		Reduction in provis 2023 was due to sa 2021-22 also, entire	ion through re ving in grants	in aid other th	nan salary. Durin	ng 2019-20 to
	283	Housing				
(15)		Atal Awas Yojana				
		0	150.00	150.00	0.00	(-)150.00
		During 2021-22 also	, entire provisi	on under the ab	ove head remaine	ed un-utilised.
(16)		Special Central Assi Centrally Sponsored		al sub-Plan		
		O	400.00	400.00	0.00	(-)400.00

Sl. No.	Head	Grant No. 31 WELFA	RE OF S	CHEDULED T Total Grant	FRIBES contd Actual Expenditure	Excess (+) Savings (-) (₹ in lakhs)
	796	Tribal Area Sub-Plan				(m mms)
(17)	01	Centrally Sponsored Scher O	me 600.00	600.00	0.00	(-)600.00
	2230	Labour, Employment an	d Skill D	evelopment		
	03	Training		•		
(18)		Apprenticeship Training				
(10)	01	Centrally Sponsored Scher	ne 19.03	19.03	0.00	(-)19.03
		During 2021-22 also, entir				* /
	2401	Corres Hereberg done				
	2401 00	Crop Husbandry				
		Horticulture and Vegetable	e Crops			
(19)	10	Centrally Sponsored Silk S	_	•		
		O	17.29	17.29	0.00	(-)17.29
	2406	Forestry and Wild Life				
	01	Forestry				
(20)		Social and Farm Forestry				
(20)	01	Centrally Sponsored Schen	me 81.00	81.00	0.00	(-)81.00
		O	01.00	01.00	0.00	(-)01.00
(21)	95	State Share in Centrally Sp		Scheme		
		0	9.00	5.40	0.00	()5 40
		R	(-)3.60	3.40	0.00	(-)5.40
		Reduction in provision the	· /	appropriation b	oy ₹ 3.60 lakh on	13 February
		2023 was due to saving in	grants in	aid other than s	salary.	
	2501	Special Programmes for	Rural De	evelopment		
		Self Employment Program				
(22)		National Rural Livelihood Centrally Sponsored Schen				
(22)	01	O Sponsored Schel	33.06	33.06	0.00	(-)33.06
						,
		Flood Control and Drain General	age			
		Civil Construction Work				
(23)		Maintenance				
		0	50.00	50.00	0.00	(-)50.00
		During 2021-22 also, entir	e provisio	on under the abo	ove head remaine	d un-utilised.

Grant No. 31 WELFARE OF SCHEDULED TRIBES contd... Sl. Head **Total Grant** Actual Excess (+) No. **Expenditure** Savings (-) (₹ in lakhs) 2810 New and Renewable Energy 01 Bio-energy 796 Tribal Area Sub-Plan (24) 03 Assistance to UREDA For Bio- Mass Plan O 113.70 113.70 0.00 (-)113.70Reasons for non-utilisation of entire provision under the above heads have not been intimated (June 2023). (vi) Excess occurred under the following heads: 2401 Crop Husbandry 00 109 Extension and Farmers' Training (1) 01 Centrally Sponsored Scheme O 342.90 S 0.01 484.14 448.81 (-)35.33R 141.23 Augmentation in provision through re-appropriation by ₹ 130.00 lakh on 25 March 2023 and ₹ 11.23 lakh on 31 March 2023 was due to requirement of fund for grants in aid other than salary. (2) 95 State Share in Centrally Sponsored Scheme O 38.21 53.81 49.96 (-)3.85R 15.60 Augmentation in provision through re-appropriation by ₹ 14.44 lakh on 25 March 2023 and ₹ 1.16 lakh on 31 March 2023 was due to requirement of fund for grants in aid other than salary. 119 Horticulture and Vegetable Crops (3) 05 Strengthening of State Parks O 84.01 89.51 88.32 (-)1.195.50 R Augmentation in provision through re-appropriation by ₹ 5.50 lakh on 24 March

2023 was due to requirement of fund for wages.

Grant No. 31 WELFARE OF SCHEDULED TRIBES contd...

Sl. Head Total Grant Actual Excess (+)
No. Expenditure Savings (-)
(₹ in lakhs)

2403 Animal Husbandry

 Ω

102 Cattle and Buffalo Development

(4) 95 State Share in Centrally Sponsored Scheme

O 0.02

3.58 3.57 (-)0.01

R 3.56

Augmentation in provision through re-appropriation by ₹ 3.56 lakh on 03 January 2023 was due to requirement of fund for other departmental expenditure.

2406 Forestry and Wild Life

- 02 Environmental Forestry and Wild Life
- 110 Wild Life Preservation
- (5) 95 State Share in Centrally Sponsored Scheme

O 10.01

13.61 13.29 (-)0.32

R 3.60

Augmentation in provision through re-appropriation by ₹ 3.60 lakh on 13 February 2023 was due to requirement of fund for wages.

2501 Special Programmes for Rural Development

- 01 Integrated Rural Development Programme
- 003 Training
- (6) 01 Centrally Sponsored Scheme

O 1,575.60

2,003.92 1,937.53 (-)66.39

R 428.32

Augmentation in provision through re-appropriation by ₹ 62.21 lakh on 12 January 2023 and ₹ 366.11 lakh on 22 March 2023 was due to requirement of fund for other departmental expenditure.

Capital:

Voted-

- (vii) Out of final saving of ₹ 4,569.31 lakh, no amount could be anticipated for surrender.
- (viii) In view of final saving of ₹ 4,569.31 lakh, supplementary grant of ₹ 1,318.12 lakh obtained in December 2022 proved unnecessary.

		Grant No.	31 WELF	ARE OF	SCHEDULED	TRIBES contd	
Sl.	Head				Total Grant	Actual	Excess (+)
No.						Expenditure	Savings (-)
						F	(₹ in lakhs)
	(ix)	There was a	persistent	saving und	der the Capital	Voted Section of	` ,
	,	last five year	•	C	•		C
		,				(₹ in lakhs)	
		Year	Bı	ıdget	Expenditure	Savings	
				vision	1	\mathcal{E}	
		2017-18	1	0,916.63	7,251.67	3,664.96	
		2018-19		5,117.59	9,709.35	5,408.24	
		2019-20		3,221.59	9,777.38	3,444.21	
		2020-21		5,766.54	8,589.47	7,177.07	
		2021-22		1,407.23	11,918.13	9,489.10	
	(x)	Saving occur	red under tl	he following	ng heads:		
		_	-	cation, Sp	orts, Art and (Culture	
		General Edu					
(1)		Secondary E		~			
(1)	95	State Share in	n Centrally	•		100.65	()160.07
		O		266.60	266.60	102.65	(-)163.95
	02	Technical Ed	hiagtion				
		Polytechnics	ucanon				
(2)			/Strengthen	ing of buil	lding of Govern	ment Polytechnic	Institution
(-)	03	(Men/Womes	_	ing of our	iding of Govern	ment i oryteemine	mstrution
		O O	11)	200.00	200.00	119.93	()90 07
		O		200.00	200.00	119.93	(-)80.07
	03	Sports and Y	outh Servic	es			
		Youth Hostel		CS			
(3)		Pradesik Vik					
	-	O		100.00	100.00	70.00	(-)30.00
							()
	4215	Capital Acco	ount of Wa	ter Suppl	y and Sanitatio	on	
	01	Water Supply	,				
	102	Rural Water	Supply				
(4)	02	Establishmer	nt of hand p	umps			
		O		121.00	121.00	3.87	(-)117.13
(5)	0.5	G G1 .	C . 11	C	1.0.1		
(5)	95	State Share in	n Centrally	•	a Scheme		
		O		400.00	1 474 51	1 107 62	()266.90
		S		1,074.51	1,474.51	1,107.62	(-)366.89
		U		1,077.31			

		Grant No. 31 W	ELFARE OF SC	CHEDULED T	TRIBES contd	•
Sl.	Head		ŗ	Total Grant	Actual	Excess (+)
No.					Expenditure	Savings (-)
					•	(₹ in lakhs)
	02	Sewerage and Sani	tation			,
		Sewerage Services				
(6)		Centrally Sponsore	d Scheme			
. ,	0.1	O	414.00	414.00	141.72	(-)272.28
			11 1100	111100	111.,2	()272.20
(7)	95	State Share in Cent	rally Sponsored S	cheme		
		O	46.00	46.00	15.75	(-)30.25
						()
	4225	Capital Outlay on	Welfare of Sche	duled Castes	, Scheduled Tril	bes, other
		Backward Classes	& Minorities			
	02	Welfareof Schedule	ed Tribes			
		Education	1.000			
(8)		Up-gradation of inf	rastructure faciliti	ies of State Sc	heduled Tribes I	Hostel
. ,	0.5	O	150.00	150.00	111.36	(-)38.64
		<u> </u>	150.00	150.00	111.50	()30.01
(9)	07	Infrastructural Faci	lities in State ITIs			
(-)	07	O	150.00	150.00	69.68	(-)80.32
		O	130.00	130.00	09.00	(-)60.32
	4515	Capital Outlay on	Other Rural Dev	velopment Pr	ogrammes	
	00			•	S	
		Community Develo	opment			
(10)		MLA Fund	· F			
` /		0	1,349.00	1,349.00	1,074.00	(-)275.00
		O	1,547.00	1,547.00	1,074.00	(-)273.00
	4700	Capital Outlay on	Maior Irrigation	n		
		Construction of Tu				
		Direction and Adm				
(11)		Construction of Tu				
` /	02	0	200.00	200.00	69.74	(-)130.26
			200.00	200.00	05.71	()130.20
	06	construction/renov	ation of Tube well	ls, canals and	lift canals	
		Direction and Adm			•	
(12)		Construction work				
` /	02	O	250.00			
		<u> </u>	230.00	350.00	266.14	(-)83.86
		S	100.00	220.00	200.17	()05.00
		U	100.00			

	G	rant No.	31 WELFA	RE OF S	CHEDULED '	TRIBES contd	
Sl.	Head				Total Grant	Actual	Excess (+)
No.						Expenditure	Savings (-)
	4702 Ca	nital Out	ay on Mino	r Irriosti	on		(₹ in lakhs)
	00	ipitai Out	ay on willo	i iiiigati	011		
	101 Su	rface Wate	er				
(13)	01 Ce	ntrally Spo	onsored Scho	eme			
	О			90.00	90.00	61.20	(-)28.80
	4711 Ca	pital Out	ay on Flood	l Control	Projects		
		ood Contro			3		
	103 Ci	vil Works					
(14)	03 Cir	vil constru	ction work				
	0			250.00	250.00	74.07	(-)175.93
	5054 Ca	nital Out	ay on Road	s and Bri	døes		
			her Roads	s unu Dir	4500		
		ad Works					
(15)	02 Ne	w construc	ction work				
	О			10.00	10.00	0.70	(-)9.30
(16)	03 On	igoing con	struction wo	rk			
. ,	0.5 0.1	igoing con		1,500.00	4,500.00	3,178.68	(-)1,321.32
				,	,	,	() /
(17)		nd acquisi	tion for road	_	~		()
	О			170.26	170.26	56.75	(-)113.51
	5452 Ca 80 Ge	-	ay on Tour	ism			
			d Publicity				
(18)			ponent Plan	ST/SC			
	Ó	·		200.00	200.00	44.24	(-)155.76

Reasons for final saving under the above heads have not been intimated (June 2023).

Sl. No.	Head	Grant No. 31 WELFARE OF SCHEDULED TRIBES contd Total Grant Actual Excess (+) Expenditure Savings (-) (₹ in lakhs)
	(xi)	Instances where the entire provision remained un-utilized:
(1)	<i>02</i> 105	Capital Outlay on Education, Sports, Art and Culture Technical Education Engineering/Technical Colleges and Institutes Engineering College Dwarahat (Almora) O 342.81 0.58 0.00 (-)0.58 R (-)342.23 Reduction in provision through re-appropriation by ₹ 342.23 lakh on 25 March 2023 was due to saving in grant in aid for capital assets.
(2)	800	Art and Culture Other Expenditure Construction of Cultural Building /Community Center etc. in Scheduled Tribes Areas O 40.00 40.00 0.00 (-)40.00 During 2019-20 to 2021-22 also, entire provision under the above head remained un-utilised.
(3)	<i>00</i> 101	Capital Account of Family Welfare Rural Family Welfare Service Construction of Buildings for Sub-centers O 0.00 43.61 0.00 (-)43.61 S 43.61
(4)	<i>02</i> 190	Capital Outlay on Welfare of Scheduled Castes, Scheduled Tribes, other Backward Classes & Minorities Welfare of Scheduled Tribes Investment in Public Sector and Other Undertakings Self-Employment Share Capital (49 Per Cent Central Assistance) O 30.00 30.00 0.00 (-)30.00 During 2019-20 to 2021-22 also, entire provision under the above head remained un-utilised.

	Grant No.	31 WELF	ARE OF S	SCHEDULED	TRIBES contd	•
Head				Total Grant	Actual	Excess (+)
					Expenditure	Savings (-)
800	Other expen	diture				(₹ in lakhs)
	•		neme			
O1	0	onsored ser				
				131.86	0.00	(-)131.86
	S		100.00			
	_		21-22 also,	entire provision	n under the above	head
	Capital Out	tlay on Oth	er Rural I	Development P	rogrammes	
	Community	Developme	nt			
	•	•		der PMGSY		
	0		160.48	160.48	0.00	(-)160.48
	During 2021	-22 also, en	tire provisi	ion under the ab	ove head remain	ed un-utilised.
05	land acquisit	tion/Paymer		ınder Pradhan N	Mantri Gram Sada	ık Yojana
			200.00	492.87	0.00	(-)492.87
		_	_		by ₹ 7.13 lakh	on 28 March
4702	Canital Out	tlav on Min	or Irrigati	ion		
00	Capital Out	ilay on will	or mingae	ion		
102	Ground Wat	er				
03	Grant for De	eep Boring				
	O		20.00			
	D		()20.00	0.00	0.00	0.00
					1 ₹ 20 00 1-1-1-	an O2 Manah
		_	_		by \ 20.00 fakfi	on 03 March
	_	-	-	ts		
				ther undertakin	ac	
				ther undertaking	gs	
71	O		105.54	105.54	0.00	(-)105.54
	During 2021	-22 also, en	tire provisi			` '
	-					
				ire provision u	nder the above h	eads have not
	800 01 4515 00 102 02 05 4702 00 102 03	800 Other expended 101 Centrally Specific Centrally Specific Control of Section 102 Community 102 Payment of Section 103 Capital Out 104 Capital Out 105 Capital Out 105 Capital Out 106 Capital Out 107 Capital Out 108 Capital Out 109 Capit	Head 800 Other expenditure 01 Centrally Sponsored Scl. O S During 2020-21 and 202 remained un-utilised. 4515 Capital Outlay on Oth 00 102 Community Developme 02 Payment of surplus exper O During 2021-22 also, en 05 land acquisition/Paymen O R Reduction in provision 2023 was due to saving 4702 Capital Outlay on Min 00 102 Ground Water 03 Grant for Deep Boring O R Reduction in provision 2023 was due to saving 4801 Capital Outlay on Pow 05 Transmission and Distration 190 Investments in Public Scl. 97 External Aided Projects O During 2021-22 also, en Reasons for non-utilisate	800 Other expenditure 01 Centrally Sponsored Scheme O 31.86 S 100.00 During 2020-21 and 2021-22 also, remained un-utilised. 4515 Capital Outlay on Other Rural II 00 102 Community Development 02 Payment of surplus expenditure un O 160.48 During 2021-22 also, entire provision 05 land acquisition/Payment to NPB un O 500.00 R (-)7.13 Reduction in provision through recommendation 2023 was due to saving in major with the saving in provision and Distribution 190 Investments in Public Sector and on 97 External Aided Projects O 105.54 During 2021-22 also, entire provision the provision t	800 Other expenditure 01 Centrally Sponsored Scheme 0 31.86 S 100.00 During 2020-21 and 2021-22 also, entire provision remained un-utilised. 4515 Capital Outlay on Other Rural Development P 00 102 Community Development 02 Payment of surplus expenditure under PMGSY O 160.48 160.48 During 2021-22 also, entire provision under the above the provision under the above the provision in provision through re-appropriation 2023 was due to saving in major works. 4702 Capital Outlay on Minor Irrigation 00 102 Ground Water 03 Grant for Deep Boring O 20.00 Reduction in provision through re-appropriation 2023 was due to saving in major works. 4801 Capital Outlay on Power Projects 05 Transmission and Distribution 190 Investments in Public Sector and other undertakin 97 External Aided Projects O 105.54 105.54 During 2021-22 also, entire provision under the above the provision u	800 Other expenditure 01 Centrally Sponsored Scheme 0 31.86 131.86 0.00 S 100.00 During 2020-21 and 2021-22 also, entire provision under the above remained un-utilised. 4515 Capital Outlay on Other Rural Development Programmes 00 102 Community Development 02 Payment of surplus expenditure under PMGSY 0 160.48 160.48 0.00 During 2021-22 also, entire provision under the above head remaine 05 land acquisition/Payment to NPB under Pradhan Mantri Gram Sada 0 500.00 492.87 0.00 R (-)7.13 Reduction in provision through re-appropriation by ₹ 7.13 lakh 2023 was due to saving in major works. 4702 Capital Outlay on Minor Irrigation 00 102 Ground Water 03 Grant for Deep Boring 0 20.00 R (-)20.00 Reduction in provision through re-appropriation by ₹ 20.00 lakh 2023 was due to saving in major works. 4801 Capital Outlay on Power Projects 05 Transmission and Distribution 190 Investments in Public Sector and other undertakings 97 External Aided Projects O 105.54 105.54 0.00 During 2021-22 also, entire provision under the above head remained

		Grant No.	31 WELFARE	OF SCHEDULI	ED TRIBES con	cld.
Sl.	Head			Total Gra	ant Actua	al Excess (+)
No.					Expenditui	re Savings (-)
						(₹ in lakhs)
	(xii)	Excess occur	red under the fo	llowing heads:		
	4202	Capital Out	lav on Educatio	on, Sports, Art an	nd Culture	
		Sports and Y		, r ,		
		Sports Stadiu				
(1)		•	nd hostel buildir	ng		
		O		0.00		
				442.	.23 442.2	0.00
		R	34	2.23		
		Augmentatio	n in provision	through re-appro-	priation by ₹ 34	12.23 lakh on 25
				rement of fund fo		
			•		J	
		Capital Out	lay on Other R	ural Developmen	it Programmes	
	00					
		Tribal Area S				
(2)	03	Mera Gao M				
		O	24	8.56		
				255.	.69 255.6	0.00
		R		7.13	_	
		-	-		•	lakh on 28 March
		2023 was due	e to requirement	of fund for major	r works.	
		Capital Out	lay on Minor Ir	rigation		
	00	_				
		Surface Water				
(3)	02			Piplines in Tribal	Areas	
		O	9	0.00		
		_	_	110.	.00 110.0	0.00
		R		0.00		

Augmentation in provision through re-appropriation by ₹ 20.00 lakh on 03

March 2023 was due to requirement of fund for major works.

APPENDIX -1

(Reference: Summary of Appropriation Accounts on Page No. xii)

Expenditure met out of Advances from the Contingency Fund sanctioned during year 2022-2023 but not recouped to the Fund till the close of the year.

Sl. No.	Grant No.		Major Head of Account	Expenditure from the advance
110.	110.			(₹ in thousands)
1	04	2014-	Administration of Justice	92,15
2	04	2014-	Administration of Justice	34,45
3	05	2015-	Elections	5,07
4	06	2245-	Relief on account of Natural Calamities	45,00,00
5	07	2052-	Secretariat - General Services	27,31,44
6	07	4059-	Capital Outlay on Public Works	15,63,99
7	07	4216-	Capital Outlay on Housing	15,37,00
8	09	2051-	Public Service Commission	27,12,24
9	10	2056-	Jails	3,00,00
10	13	2215-	Water Supply and Sanitation	12,42,92
11	13	2217-	Urban Development	20,00
12	15	2235-	Social Security and Welfare	49,98
13	16	2230-	Labour, Employment and Skill Development	97,11
14	19	2515-	Other Rural Development Programmes	29,04,00
15	30	2406-	Forestry and Wild Life	60,01
			Total	1,78,50,36

APPENDIX- II

(Reference: Table at Page No. xiii)

Statement showing Grant-wise details of estimates and actual in respect of recoveries adjusted in the Accounts in reduction of Expenditure.

Serial Number	Grant	Budget Estimates		
		Revenue (₹ in tho	Capital usand)	
1	07-Finance, Tax, Planning, Secretariat & Miscellaneous Services			
2	17-Crop Husbandry & Research		1	
3	24-Transport			
4	25-Food		1	
5	29-Horticulture Development		1	
	TOTAL	•••	3	

	Ac	tual	Actual compared with Budget Estimates More (+)		
			Less (-)		
Reve	nue	Capital	Revenue	Capital	
	(₹ in tl	nousand)	(₹ ir	thousand)	
		1,27,76		(+)1,27,76	
		23,68,77		(+)23,68,76	
	•••	5		(+)5	
		24,53,84		(+)24,53,83	
	•••	7,75,16		(+)7,75,15	
	•••	57,25,58		(+)57,25,55	

APPENDIX -III

[Reference: Comment (xi), Grant 20]

Suspense transactions - Irrigation Department - Revenue Portion

(₹ in lakhs)

Head	Opening Balance on 1st April, 2022 (Debit +) (Credit -)	Debit	Credit	Net	Recovery 2022-2023	Closing Balance on 31 March 2023 (OB + Net -Recovery) (Debit +) (Credit -)
2701-Medium Irrigation						
Suspense Stock	(-)93.53#			•••	•••	(-)93.53
Miscellaneous Works Advances	(-)49.75#					(-)49.75
Workshop Suspense	(-)44.38#					(-)44.38
Total	(-)187.66#					(-)187.66
2702-Minor Irrigation						
Suspense Stock			•••	•••	•••	
Miscellaneous Works Advances						
Workshop Suspense						
Total			•••	•••	•••	

[#] The opening balance has been changed due to inclusion of recovery amount of previous years.

APPENDIX -IV

[Reference: Comment (xi), Grant 20]

Suspense transactions - Irrigation Department - Capital Portion

(₹ in lakhs)

Head	Opening Balance on 1st April, 2022 (Debit +) (Credit -)	Debit	Credit	Net	Recovery 2022-23	Closing Balance on 31 st March 2023 (OB + Net - Recovery) (Debit +) (Credit -)
4700-Capital Outlay on Major Irrigation						
Suspense Stock	(+)94.62#					(+)94.62
Miscellaneous Works Advances	(-)111.18#					(-)111.18
Total	(-)16.56#					(-)16.56
4701-Capital Outlay on Medium Irrigation Suspense Stock	(+)35.76#					(+)35.76
Miscellaneous Works Advances	(+)2.35#					(+)2.35
Total	(+)38.11#					(+)38.11
4702-Capital Outlay on Minor Irrigation						
Suspense Stock	(+)508.79#			•••		(+)508.79
Miscellaneous Works Advances	(-)12.00#					(-)12.00
Workshop Suspense						
Total	(+)496.79#	•••		•••		(+)496.79

[#] The opening balance has been changed due to inclusion of recovery amount of previous years.

APPENDIX -V

[Reference: Comment (xiii), Grant 22]

Suspense Transactions - Public Works Department

(₹ in lakhs)

Head	Opening Balance on 1st April, 2022 (Debit +) (Credit -)	Debit	Credit	Net	Recovery 2022-23	Closing Balance on 31 March 2023 (OB + Net - Recovery) (Debit +) (Credit -)
5054-Capital Outlay on Roads and Bridges						
Suspense Stock	(-) 953.97#					(-) 953.97
Miscellaneous Public Works Advances	(+) 2,704.58#					(+) 2,704.58
Total	(+) 1,750.61#					(+) 1,750.61

[#] The opening balance has been changed due to inclusion of recovery amount of $\stackrel{?}{$\sim$} 40,199.61$ lakh pertain to previous years (2004 to 2009).

© COMPTROLLER AND AUDITOR GENERAL OF INDIA www.cag.gov.in

https://cag.gov.in/ae/uttarakhand/en