

# GOVERNMENT OF PUNJAB

# APPROPRIATION ACCOUNTS

1988-89

# TABLE OF CONTENTS

Int	roductory		Page(8) I
Sur	nmary of Appropriation Accounts		٠ 2
Apl	Propriation Accounts—		
1.	Agriculture and Forests	•• .	10
2.	Animal Husbandry and Fisheries		26
3.	Co-operation .	••	40
4.	Defence Services Welfare		48
5.	Education		51
6.	Elections		73
7.	Excise and Taxation .		<b>7</b> 5
8.	Figunce		77
9.	Food and Supplies	••	95
10.	General Administration		99
11.	Health and Family Welfare		106
12.	Home Affairs and Justice		131
13.	Industries	••	140
14.	Information and Public Relations	••	147
15.	[rrigation and Power		150
16.	Labour and Employment		187
17.	Local Government, Housing and Urban Development		190
18.	Personnel and Administrative Reforms		197
19.	Planning		199
20.	Programme Implementation		202
21.	Public Works	• •	203
22.	Revenue and Rehabilitation		225
23.	Rural Development and Panchayats		231
24.	Science, Technology and Environment		241
<b>2</b> 5.	Social and Women's Welfare and Welfare of Scheduled Castes and Backward Classes		245
26.	Technical Education and Industrial Training		264
27.	Tourism and Cultural Affairs		270
28.	Transport	••	275
29.			284
	Appendix— Consolidated statement of recoveries		285

#### INTRODUCTORY

This compilation containing the Appropriation Accounts of the Government of Punjab for the year 1988-89 presents the accounts of sums expended in the year ended with the 31st March 1989 compared with the sums specified in the schedules appended to the Appropriation Acts passed under Articles 204 and 205 of the Constitution of India.

In these Accounts-

- 'O' stands for original grant or appropriation.
- 'S' stands for supplementary grant or appropriation.
- 'R' stands for reappropriations, withdrawals or surrenders sanctioned by a competent authority.

Charged appropriations and expenditure are shown in italics.

Number and name of grant or appropriation			Amount of grant/appropriation		
			Revenue	Capital	
	1	~		2	3
,	``		- <del> </del>	Rs.	Rs.
I-Agriculture and Forests-			٠.	ų i Li	
Voted			1	82,49,30,000	34,43,27,00
Charged	•			3,57,000	••
2—Animal Husbandry and Fis	sheries—		•	,,,	1
Voted	•	ı*	1	28,58,80,000	2,28,00,00
Charged				2,81,000	••
3—Co-operation—				,	
Voted		-		13,57,54,000	54,44,59,00
Charged				1,16,000	
4—Defence Services Welfare	<u>.</u>			'	•
Voted	•		•	3,45,90,000	13,00,00
Charged	•		•	17,000	••
5—Education—	•			, i	
Voted	•		•	4,47,42,83,000	12,65,0
Charged				7,24,99,000	••
6—Elections—	•			, , , , , ,	
Voted		`		1,65,32,000	
Charged .		, ,		. 15,000	
7-Excise and Taxation-	• .				•
Voted			, ,	11,04,57,000	• • •
Charged			,	6,94,000	
8—Finance—			ч	j	
Voted				3,20,99,93,000	8,23,60,0
Charged	_		·	2,53,71,15,000	13,24,43,25,0
9—Food and Supplies—	•			;	20,21,12,22,00
· Voted	•			3,12,31,000	5,15,44,26,0
Charged		•	•	ij	1,80,0
0—General Administration—		1		"	- 100100
Voted '				. ! 16,33,72,000	••
Charged	•			1,19,39,000	
11—Health and Family Welfar	re			    -  -	••
Voted				;, 1,46,59,27,000	
Charged			•	44,00,000	••
12—Home Affairs and Justice-	· _			77 <sub>3</sub> 00 <sub>3</sub> 000	••
Voted -				1,59,94,81,000	3,80,00,0
Charged				1,35,54,61,000 	2,00,00,00

Ехре	enditure	Sav	ing	Excess	
Revenue	Capital	Revenue	Capital	Revenue	Capital
4	5	6	7	8	9
Rs.	Rs.	Rs.	Rs	Rs.	Rs.
74 62,06,725	18,39,86,515	7,87,23,275	16,03,40,485		
2,45,829		1,11,171	••	••	••
27,69,46,888	2,25,08,950	89,33,112	2,91,050	••	
•	· ¥	2,81,000		4.5	
11,79,99,579	47,04,53,000	1,77,54,421	7,40,06,000	·	
٠.	••	1,16,000	**	••	•
3,57,04,394	13,00,000		••	11,14,394	••
		17,000		••	••
3,84,26,46,086	1,79,236	63,16,36,914	10,85,764	••	
7,20,94,217		2,04,783		••	
1.19,39,702		45,92,298		••	••
		15,000	••	••	••
9,41,73,930	••	1,62,83,070		••	••
6,41,582	••	52,418	••	-4	
87,69,46,550	7,72,81,592	2,33,30,46,450	- 50,78,408	,	••
2,19,20,89,295	3,08,98,75,390	34,50,25,705	10,15,44,49,610	••	_
<b>2,78,2</b> 0,261	1,94,68,56,171	34,10,739	3,20,75,69,829		••
••	2,310		1,77,690	••	••
13,89,07,815		2,44,64,185	•	••	••
1,10,16,040	••	9,22,960	•,•	••	
1,24,85,60,967		21,73,66,033			••
40,9 <sub>6</sub> ,574	••	3,03,626	••	••	••
1,56,70,55,324	1,17,00,000	3,24,25,676	2,63,00,000	•	••
2,01,75,587	••	1,37,09,413	••		••

	•	- H	
Number and name of grant or appropriation	٠.	Amount of grant/	<del></del>
•	1	Revenue	Capital
1	• •	2 ,	
н	<del></del>	<del></del>	
	•	Rs.	Rs.
13—Industries—		•	
Voted	1 1	16,44,42,000	24,22,93,000
Charged	•	1,00,000	29,27,000
1,4—Information and Public Relations—	٠.	4	•
Voted		3,86,32,000	
Charged	•	15,000	·
15—Irrigation and Power—		j	
Voted		1,79,10,82,000	7,62,94,48,000
Charged  16—Labour and Employment—		5,83,000	<b>`* •</b>
Voted		1 04 77 000	
Charged		4,04,78,000	
·	•	1,00,000	· ·
17-Local Government, Housing and Urban Development-Voted		- 1	22.42.42.42
·		85,41,62,000	30,73,40,000
Charged		1,80,000	••
18—Personnel and Administrative Reforms—			ı
Voted		59,37,000	,` ''
		34,51,000	••
19—Planning—		, ,,,,,,,,,,,,,,,,,,,,,,,,,,,,,,,,,,,,,	•
voted .		8,77,79,000	, is
		1,000	**
20—Programme Implementation— Voted			
21—Public Works—	. , .	4,00,000	••
Voted		;	
Chargea	'ı	1,57,61,55,000	80,97,60,000
22—Revenue and Rehabilitation—		<b>29,60,000</b> .:	<i>33,27</i> ,000
Voted Voted	•	1 10 10 50 005	••
Charged .	• •	1,40,48,28,000	•
23-Rural Development and Panchayats.	·	26,68,000	** *
Voted		i #6.46.50.000	0.000.000
Charged	•	56,50,39,000	96,00,000
24—Science, Technology and Environment—		<b>4,53,00</b> Ö	•
Voted ,		<b>*</b> • • • • • • • • • • • • • •	
Charged	•	23,00,000	1,22,00,000
* * **********************************		••'	e• .

Expen	diture	Saving	•	Excess	
Revenue	Capital	Revenue	Capital	Revenue	Capital
<del></del> 4	5	6	7	8	ģ
Rs.	Rs.	Rś.	Rs.	Rs.	Rs.
16,52,76,248	24,57,92,200	••	e‡	8;34,248	34,99,200
1	•	1,10,000	Ž9,27,000	::	74
		-		· ·	
4,08,52,052	• 1	:	••	22,20,052	
	., •	15,000	**	4	
1,81,45,16,715	7,82,14,28,699	• 1	• •	2,34,34,715	19,19,80,699
		5,83,000	••	••	.,
			•		
4,00,92,379	٠	3,85,621	••	••	• •
••	• • • • • • • • • • • • • • • • • • • •	1,00,000	1.	••	••
84,37,10,641	29;55,58,682	1,04,51,359	1,17,81,318	••	Pe.
1,70,604	**	9,396	• •	••	••
en en erin		26,421	••	••	•• ,
59,10,579 30,81,985	: ··	3,69,015	••	···	••
30,41,200		2,0-,		•	•
8,62,33,232	1.0	15,45,768	••	••	, <b>5</b> .*
:.	•	1,000	• •	è e	••
4,393	••	3,95,607		••	••
2,14,36,12,754	33,45,88,314	11	47,51,71,686	56,74,57,754	**
18,32,417	•1	<i>11,27,583</i>	33,27,000	••	
1,40,09,72,431	••	38,55,569		••	••
1,89,610	••	24,78,390	**	••	• •
<b>\$2,</b> 87,17, <b>2</b> 60	96,00,000	3,63,21,740	• 	ñ	* *
11	••	4,53,000			4+
18,25,000	1,15,35,000	4,75,000	6,65,000	••	<b>(1</b>
	••	**	• •	4.0	**

### Summary of Appropriation.

Number and name of grant or appropriation			Amount of grant/appropriation		
	·			Revenue	Capital
i		<del> </del>	•	Ž	ā,
	·	<del></del>	. ,	Ře.	Ŕ
25—Social and Women's Welfare and ' and Bickward Classes—	Welfare of Scho	duled Castes		:	٠٠
Voted				43,18,20,000	1,43,00,000
Charged.				\$0,000	, 1,15,50,000
26—Technical Education and Industria	al Ttaining—	-		30,000	•••
Voted			;	17,37,69,000	30,34,000
Charged				1,00,000	
27-Tourism and Cultural Affairs-	•			• • •	
Voted				1,77,36,000	3,64,96,000
Charged.			·	1,95,000	
28—Transport—	••		•	; 	
Voted				88,31,51,000	28,08,00,000
Charged	•			. 40,80,000	*
29Vigilance	••	• •		1	
Voted		1 e) '		1,73,51,000	
Charged -		'.		3,000	**
Total-	•		., -	<del></del>	<del></del>
Voted				20,40,74,91,000	15,53,42,08,000
Charged		•	-	2,67,62,67,000	13,25,07,59,000
Grand Total	•	71		72.00 27 65 000	00 50 40 5 CO
Ca			_	23,08,37,58,000	28,78,49,67,000

Accounts 1988-89-contd.

Expenditure		. Sav	ing	Excess	· · · · · · · · · · · · · · · · · · ·
Revenue	Capital	Revenue	Capital	Revenue	Capita
4	5	6	7	8	9
Rs.	Rs.	Rs.	Rs.	Rs.	Rs.
40,51,53,169	1,21,90,000	2,66,66,831	21,10,000	••	
	••	50,000			
16,91,82,611	25,27,694	45,86,389	5,06,306	••	
	••.	1,00,000	••	••	•
1,55,10,986	85,00,000	22,25,014	2,79,96,000		
	**	1,95,000	••	••	•
87,60,44,418	28,02,27,771	71,06,582	5,72,229		•
35,14,822		5,65,178		·· .	•
1,61,20,444	••	12,30,556	••	••	•
	<u>-</u>	3,000	·•	••	•
17,33,85,43,533	[1,73,62,13,824	3,46,39,08,630	3,99,34,74,075	59,50,61,163	19,54,79,899
2,33,93,48,362	3,03,98,77,700	36,69,18,638	10,16,08,81,300	J9,J0,01,103	12,07,12023
19,84,79,91,895	14,82,60,91,524	3,83,08,27,268	14,15,43,55,375	59,50,61,163	19,54,79,89

The excess over the following voted grants requires regularisation:—
4—Defence Services Welfare (Revenue Section)
13—Industries (Both Revenue and Capital Sections)
14—Information and Public Relations (Revenue Section)
15—Irrigation and Power (Both Revenue and Capital Sections)
21—Public Works (Revenue Section)

As the grants and appropriations are for gross amounts required for expenditure, the expenditure figures in the summary of Appropriation Accounts do not include recoveries which are adjusted in accounts in reduction of expenditure. The details of recoveries referred to are given in Appendix. The net expenditure figures are shown in the Finance Accounts.

The reconciliation between the total expenditure according to the Appropriation Accounts for 1988-89 and that shown in the Finance Accounts for the year is given below:—

	Voted		Charged		
70-4-1	Revenue Rs.	Capital Rs.	Revenue Rs.	Capitál .Rs.	
Total expenditure according to Appropriation Accounts	17,53,86,43,533	11,73,62,13,824	2,30,93,48,362	3,08,98,77,700	
Deduct—		• •		•	
Total recoveries shown in Appendix	1,17,32,31,088	5,24,83,27,850	••	••	
Net total expenditure as shown				•	
in statement no. 10 of the Finance Accounts	16,36,54,12,445	6,48,78,85,974	2,30,93,48,362	3,08,98,7 <u>7,70</u> 0	

The Appropriation Accounts have been prepared and examined under my direction in accordance with the requirements of Articles 149 and 151 of the Constitution of India and the Comptroller and Auditor General's (Duties, Powers and Conditions of Service) Act, 1971. On the basis of the information and explanations that my officers required and have obtained, I certify that these accounts are correct, subject to the observations in my Report on the accounts of the Government of Punjab for the year 1988-89.

NEW DELHI,

(C. G. SOMIAH)

The

Comptroller and Auditor General of India

### Grant No. 1

Grant No.	. 1-Agriculture	and Forests		
•		Total grant/ appropriation Rs,	Actual expenditure Rs,	Excess + Saving— Rs,
Revenue:		·		- •
Major heads:				
2245—Relief on account of Natural (	Calamities,			•
2401—Crop Husbandry,				
2402—Soil and Water Conservation,				
2406—Forestry and Wild Life,				
2415—Agricultural Research and Edu	ication,			
2435—Other Agricultural Programme	es,		•	
2505—Rural Employment,				•
2506—Land Reforms,				•
2702—Minor Irrigation and				
2810—Non-conventional Sources of	Energy ;			
Voted-				
Original	74,08,10,000	1		
Supplementary	8,41,20,000	ኑ 82,49,30,000 ገ	74,62,06,725	<b></b> 7,87,23,275
Amount surrendered during the ye	ar			••
Charged—				
Original	-· 3,57,000	1		
Supplementary		} 3,57,000	<i>2,45,829</i>	— <i>1,11,171</i>
Amount surrendred during the year (March 1989)	•			1,47,900
Capital:				
Major heads:				
4059—Capital Outlay on Public Wor	·ks,	_		
4401—Capital Outlay on Crop Husb	andry,	·		
4402—Capital Outlay on Soil and W	ater Conservati	on,		
4406—Capital Outlay on Forestry an	d Wild Life,	_		
4408—Capital Outlay on Food, Stor	age and Wareho	ousing,		
4416—Investments in Agricultural Fi				
4435—Capital Outlay on Other Agric				
6401—Loans for Crop Husbandry,	-	•		
6402—Loans for Soil and Water Con	servation and			
	- 7° H			-

Grant No. contd. . 6406—Loans for Forestry and Wild Life **Original** 34,43,27,000 18,39,86,515 -16.03.40.485 Supplementary Amount surrendered during the year (March 1989) 10,53,77,000 Notes and comments-Revenue : (i) In view of the final saving of Rs. 7,87.23 lakhs in voted grant, the supplementary grant of Rs. 8,41.20 lakhs obtained in March 1989 proved excessive. (ii) Saving (partly set off by excess under other heads as mentioned in notes (iii) and (iv) below) occurred mainly under the following heads :-Head Total Actual Excess+ grant expenditure Saving-(In lakhs of rupees) 2401—Crop Husbandry— 1.107—Plant Protection— (Centrally Sponsored Schemes) 0 -1.00 - R Reduction in provision by Rs. 2,00.10 lakhs through reappropriation in March 1989 was due to non-sanction of the scheme by the Government of India. Reasons for the final saving of Rs. 1 lakh have not been intimated (December 1989). 2.108—Commercial Crops— (Centrally Sponsored Schemes)

0	ر 1,95.10			
S	22 .50	1,66.16	1,23 .45	<b>—42 .7</b> 1
R	<b>51 .44</b> ∫			

Reduction in provision by Rs. 51.44 lakhs through reappropriation in March 1989 was mainly due to less sanction of funds for the schemes 'National Oil Seeds Development Project' and 'National Pulses Development Project'.

Reasons for the final saving of Rs. 42.71 lakhs have not been intimated (December 1989).

#### 3.001—Direction and Administration—

Augmentation of provision by Rs. 26.63 lakhs through re-appropriation in March 1989 was mainly due to (i) revision of pay scales (Rs. 78.03 lakhs), (ii) establishment of new offices (Rs. 8.11 lakhs), (iii) purchase of more inputs for demonstration plots under the scheme 'Strengthening and Reorganisation'

of Agricultural Extension and Administration' (Rs. 2.72 lakhs), (iv) increase in rent, rates and taxes (Rs. 1.22 lakhs) and (v) repair of old vehicles (Rs. 0.48 lakh), partly set off by saving due to (i) less purchase of vehicles (Rs 16 lakhs), (ii) less sanction of funds for the scheme 'Intensive High Yielding Varieties Programme' (Rs. 14 lakhs), (iii) reduction in travelling expenses (Rs. 13.51 lakhs), (iv) reduction in contingent expenditure (Rs. 11.81 lakhs), (v) less purchase of machinery and equipment (Rs. 6.20 lakhs) and (vi) economy measures (Rs. 2.45 lakhs).

Reasons for the final saving of Rs. 63.02 lakhs have not been intimated ( December 1989).

4.105-Manures and Fertilizers-

Reduction in provision by Rs. 7.70 lakhs through reappropriation in March 1989 was mainly due to (i) diversion of funds from the scheme 'Reclamation of Kallar Lands' (Rs 1,51.50 lakhs), (ii) non-sanction of funds for the purchase of new vehicles (Rs. 12 lakhs), (iii) posts remaining vacant (Rs. 2.90 lakhs) and (iv) less purchase of machinery and equipment (Rs. 1.05 lakhs), partly set off by excess due to (i) provision of more funds to the scheme 'Reclamation of Alkali Soils' (Rs. 1,44.50 lakhs), (ii) revision of pay scales (Rs. 13.98 lakhs), (iii) increase in travelling expenses (Rs. 0.67 lakh) and (iv) increase in the rates of material and supplies (Rs. 0.65 lakh).

Reasons for the final saving of Rs. 18.96 lakhs have not been intimated ( December 1989 ):

5.111—Agricultural Economics and Statistics—

(Centrally Sponsored Scheme)

Reduction in provision by Rs 8.20 lakhs through reappropriation in March 1989 was mainly due to (i) les; sanction of funds for the scheme 'Rationalization of Irrigation Statistics' (Rs. 8 lakhs), (ii) posts remaining vacant (Rs. 3.30 lakhs), partly set off by excess mainly due to revision of pay scales (Rs. 2.02 lakhs) and provision of more funds for the scheme 'Census Minor Irrigation,' (Rs. 1 lakh).

Reasons for the final saving of Rs. 3.25 lakhs have not been intimated. ( December 1989

6.107-Plant Protection-

Augmentation of provision by Rs. 9.72 lakhs through reappropriation in March 1989 was mainly due to revision of pay scales (Rs. 13.10 lakhs), partly set off by saving mainly due to posts remaining vacant (Rs. 2.90 lakhs) and economy measures (Rs. 0.34 lakh).

Reasons for the final saving of Rs. 18.36 lakhs have not been intimated ( December 1989 ).

7.108—Commercial Crops—

Augmentation of provision by Rs. 35.75 lakhs through reappropriation in March 1989 was mainly due to revision of pay scales (Rs. 38.67 lakhs) and payment of subsidy to the farmers on sugarcane (Rs. 4.75 lakhs), partly set off by saving due to (i) partial sanction of the scheme 'National Oil Seeds Development Project' (Rs. 3.18 lakhs), (ii) less supply of subsidised seed to the farmers (Rs. 3 lakhs) and (iii) less require the ment of funds for material and supply for the scheme 'National Pulses Development Project' (Rs. 1.45 le 11.5)

#### Grant No. 1-contd.

Reasons for the final saving of Rs. 44.02 lakhs have not been intimated (December 1989).

8.111—Agricultural Economics and

Štatistics—

O 28.74 } 26.97 . 23.38 —3.59

Reduction in provision by Rs 1.77 lakhs through reappropriation in March 1989 was mainly due to non-sanction of the schemes "Setting up of Computerisation unit" (Rs. 5.53 lakhs) and "Setting up of Crop Cutting Machinery for block level estimates (Rs. 3 lakhs)," partly set off by excess due to revision of pay scales (Rs. 6.94 lakhs)

Reasons for the final saving of Rs. 3.59 lakhs have not been intimated (December 1989).

9.102-Food grain crops-

(Centrally Sponsored Scheme)

O 5.00 S 14.97 
$$\mathbb{R}$$
  $\mathbb{R}$   $\mathbb{R}$ 

Augmentation of provision by Rs. 8.33 lakhs through reappropriation in March 1989 was to provide more sub-idy to the Small and Marginal farmers and to Scheduled Castes/Scheduled Tribes on wheat seed (Rs. 10.03 lakhs), partly set off by saving due to partial implementation of the scheme 'Minikits for Rice, Maize, Bajra and Wheat (Rs. 1.70 lakhs).

Reasons for the final saving of Rs. 10.23 lakhs have not been intimated (December 1989).

2415-Agricultural Research and Education-

01-Crop Husbandry-

10.120—Assistance to other Institutions—

Reduction in provision by Rs. 23.80 lakhs through reappropriation in March 1989 was due to payment of less grant-in-aid to Punjab Agricultural University.

Reasons for the final saving of Rs. 1,13.75 lakhs have not been intimated (December 1989).

11.120—Assistance to other Institutions—

(Centrally Sponsored Scheme)

S 14.83 14.83 .. —14.83

Reasons for the final saving of Rs. 14.83 lakhs have not been intimated (December 1989).

06—Forestry—

12.004-Research-

(Centrally Sponsored Scheme)

Withdrawal of entire provision through reappropriation in March 1989 was due to non-sauction of the scheme 'Financial Support to Agricultural University'.

## Grant No. 1-contd.

		·			
224	5—Relief on account of Natural Calamities—		- •	;	
02—	Floods, Cyclones etc-	•			
13.1	15—Assistance to Farmers to clear sand/silt/salinity from lands—				
•	Ś	3,51 .75	3,51 .75	2,30 .91	<b>—1,20.84</b>
	Reasons for the final saving of F	ks. 1,20.84 lakhs hav	•	-	
14.10	07—Repairs and restoration of dame Government Office Buildings—			Amied (Decem	
	<b>.</b> S	35.00	35.00	,20 .00	15.00
	Reasons for the final saving of	f Rs. 15 lakhs hav	e not been intir		•
2435	-Other Agricultural Programmes-	_ `		, (Decelli	
01—	Marketing and quality control—	1 -			
	90—Assistance to Public Sector and Other undertakings—		•		
(Cen	trally Sponsored Scheme)		•	`	
	O	1,00.00	1,00.00	•	1 00 70
	The entire provision remained un		•	an intimatai'	—1,00.00 20
16.10	2—Grading and quality control facilities—	,		en mumaiso (	
(Cent	rally Sponsored Scheme)	ı	`		
	0	1,01.80 ገ			
	R '	0.68	1,01.12	64 .01	-37.11
-	Reasons for the final saving of Rs	, ,	ot been inti-est-	100	>
17.10	1-Marketing facilities-		or occu intimated	(December I	989).
•	Q .	י 23 .72 ך			
: .	S	-3.44	4= 0=		
	R .	j	27.87	••	-27.87
due t	Augmentation of provision by Rs. o revision of pay scales.	0.71 0.71 0.71 lakh through	reappropriation	in March 198	39 was mainly
	-Minor Irrigation-		•		•
	urface Water—	•			
	Other expenditure— .	•			
•	O CAPCHOTTING	00 AA			
	R '	88.00 7	83 .00		00، ۋ8
	Reduction in provision by Rs. 5 lak	—5.00 J		4*4	
	us provision by Ks. 5 lal	the through second			

Reduction in provision by Rs. 5 lakhs through reappropriation in March 1989 was due to coverage of less area under the scheme 'Assistance to Small and Marginal Farmers on I.R.D. Pattern' (Rs. 3 lakhs) and non-sanction of posts (Rs. 2 lakhs).

19.101-Water Tanks-0 30.00 30.00 -30.00 The entire provision remained unutilised in the above three cases (serial nos. 17 to 19) reasons for which have not been intimated (December 1989). 02-Ground Water-20.103-Tube wells-0 84.63 S 87.34 -- 10 .59 R 10.00 Augmentation of provision by Rs. 10 lakhs through reappropriation in March 1989 was mainly due to (i) revision of pay scales (Rs. 6.52 lakhs), (ii) purchase of more machinery and equipment (Rs. 1.60 lakhs), (iii) payment of more wages to daily paid labourers (Rs. 0.63 lakh), (iv) repair of old vehicles (Rs. 6.54 lakh), (iv) repair of old vehicles (Rs. 6.54 lakh), (iv) repair of old vehicles (Rs. 6.55 lakh). 0.54 lakh) and (v) providing liveries to Class - IV employees (Rs. 0.40 lakh). Reasons for the final saving of Rs. 10,59 lakhs have not been intimated (December 1989). 2406—Forestry and Wild Life-01—Forestry— 21.102-Social and Farm Forestry-(Centrally Sponsored Scheme) 0 2,45.00 2,41,20 -3.80 -R Reduction in provision by Rs. 75 lakhs through reappropriation in March 1989 was due to nonimplementation of the scheme 'Area Oriented Fuelwood, Fodder Project' (Rs. 60 lakhs) and partial implementation of the scheme 'Decentralised Peoples Nurseries' by the Government of India (Rs. 15 lakhs). Reasons for the final saving of Rs. 3.80 lakhs have not been intimated (December 1989). 22.102—Social and Farm Forestry— Ο. 7.48,27 **—8.51** R Reduction in provision by Rs. 4.77 lakhs through reappropriation in March 1989 was due to non-implementation of the scheme 'Area Oriented Fuelwood/Fodder Project' (Rs. 60 lakhs), partly set off by excess due to (i) revision of pay scales (Rs. 27.46 lakhs), (ii) providing additional funds for the scheme 'TarmForestry (Rs. 15 lakhs), (iii) payment of wages to the workers (Rs. 7.50 lakhs), (iv) enhancement of wages (Rs. 2.77 lakhs) and (v) providing additional funds for maintenance (Rs. 2.50 lakhs). Reasons for the final saving of Rs. 8.51 lakhs have not been intimated (December 1989). 02-Environmental Forestry and Wild Life— 23.110—Wild Life Preservation— (Centrally Spensored Schemes) S 14.70 9.73 4.97

Reasons for the final saving of Rs. 4,97 lakhs have not been intimated (December 1989),

		, , , , , ,		
01—Forestry—				•.
24.800—Other expenditure—	•		•	
. o	ر 5.00 م		0.44	
. <b>R</b>	_4 .35 }	0.65	<b>0.65</b> -	••
Reduction in provision by Rs. 4.35 actual requirements.	lakhs through rea	ppropriation·in	March 1989,	was based on
02—Environmental Forestry and Wild Life—	•		<b>.</b>	
25.800—Other expenditure—	•			
0	0.50 <b>)</b> -			
R	<b>0.50</b> }		••	••
Withdrawal of entire provision thro	ough reappropriatio	n in March 198	9 was due to	non-acquiși-
2402—Soil and Water Conservation—		•	-	
26.102—Soil Conservation—	, -		•	
o	5,87.63 7 .	-	•	
<b>s</b> . ` `	1,39,84 }	7,27.44	6,82.49	-44 ,95
R	0.03			•
Reasons for the final saving of R	s. 44.95 lakhs hav	e not been inti	mated (Decem	ber 1989).
27.102—Soil Conservation—				
(Centrally Sponsored Scheme)	*	•		•
- <b>o</b>	20.00	20 .00	15 <b>.7</b> 9	-4.21
Reasons for the final saving of Rs.	4.21 lakhs have not	been intimated	(December 19	<b>989)</b> .
28.109—Extension and Training—	• •	•	•	·
<b>o</b>	11 .21 ງ			
R .	—2.76 }·	8 .45	7.61	0 .84
Reduction in provision by Rs. 2.76 lasion of funds to other head of account for the off by excess due to revision of pay scales and yees (Rs. 1.74 lakhs).	e immediate biircha	se of hillidozets	: (Re 450) iaki	icl martly cat
. Reasons for the final saving of Rs.	0.84 lakh have not b	een intimated (	December, 1989	- 9).
2810—Non-Conventional Sources of Energy—				,
01—Bio-energy—			•	•
29.001—Direction and Administration—	•	•		•
(Centrally Sponsored Scheme)			ı	
o `	° 90.00 7		,	
D	. ع يت	80.30	54 .09	26.21

### Grant No. 1-contd.

Reduction in provision by Rs. 9.70 lakhs, through reappropriation in March 1989 was based on actual requirements.

30.001-Direction and Administration-

O

10.00

10.00

8 .48

-1.52

-55.00

Reasons for the final saving of Rs. 1,52 lakhs have not been intimated (December 1989).

2505—Rural Employment—

01-National Programmes-

31.701—National rural employment programmes—

0	-	66 .50 <u>)</u>
S		66 .50 } 91 .60 }
R		21,.17

Augmentation of provision by Rs. 21.17 lakhs through reappropriation in March 1989 was mainly due to enhancement of the scope of the scheme 'Farm Forestry' by the Government.

Reasons for the final saving of Rs. 55 lakhs have not been intimated (December 1989).

(iii) Excess occurred mainly under the following heads:-

Head

Total grant

Actual expenditure

Excess --Saving---

(In lakhs of rupees)

2401—Crop Husbandry—.

1,105—Manures and Fertilizers—

(Centrally Sponsored Scheme)

Augmentation of provision by Rs. 1,46.30 lakhs through reappropriation in March 1989 was due to grant of more subsidy to the farmers under the scheme 'Alkali Reclamation Soils' (Rs. 1,44.50 lakhs) and setting up of new fertilizer Quality Control Laboratory (Rs. 1.80 lakhs).

Reasons for the final saving of Rs. 1.52 lakhs have not been intimated (December 1989).

2.119-Horticulture and Vegetable

Crops--

O 2,47.07 } 2,59.40 2,84.98 -+25.58

Augmentation of provision by Rs. 12.33 lakes through reappropriation in March 1989 was mainly due to (i) revision of pay scales and grant of more dearness allowance to Government employees (Rs. 13.65 lakes), (ii) enhancement of rent, rates and taxes (Rs. 2.54 lakes), (iii) enhancement of the scope of the scheme 'Development of Horticulture in the State' (Rs. 2 lakes), (iv) payment of more wages (Rs. 0.87 lakes) and (v) payment of pending bills (Rs. 0.50 lakes), partly set off by saving due to partial implementation of the scheme 'Strengthening of Department of Horticulture' (Rs. 4 lakes) and economy measures (Rs. 3.50 lakes).

Reasons for the final excess of Rs. 25.58 lakhs have not been intimated '(December 1989).

3.103-Seeds-

Augmentation of provision by Rs. 13.56 lakhs through reappropriation in March 1989 was due to revision of pay scales (Rs. 18.92 lakhs), partly set off by saving due to posts remaining vacant (Rs. 4 lakhs) and economy measures (Rs. 1.36 lakhs).

Reasons for the final excess of Rs. 4.31 lakhs have not been intimated (December 1989).

4.800—Other expenditure—

Augmentation of provision by Rs. 22.73 lakhs through reappropriation in March 1989 was mainly due to (i) providing more grant-in-aid under the scheme Establishment of Remote Sensing Appliances Centre in Punjab' (Rs. 22 lakhs), (ii) more subsidy to farmers for bee keeping (Rs. 4.08 lakhs) and (iii) revision of pay scales (Rs. 0.80 lakh), partly set off by saving due to non-sanction of posts (Rs. 4.08 lakhs) and economy measures (Rs. 0.07 lakh).

Reasons for the final saving of Rs.6. 35 lakhs have not been intimated (December 1989).

5.109—Extension and Farmer's Training—

Augmentation of provision by Rs. 10.13 lakhs through reappropriation in March 1989 was mainly due to (i) revision of pay scales (Rs. 8.46 lakhs), (ii) provision of additional funds for study tour of farmers (Rs. 2 lakhs), (iii) more grant-in-aid to Khalsa College, Amritsar to meet enhanced expenditure (Rs. 1.30 lakhs), (iv) increase in the rates of telephone charges (Rs. 0.39 lakh) and (v) enhancement of rent, rates and taxes (Rs. 0.31 lakh), partly set off by saving due to less requirement of funds for running of Farmers Training Centres in the State (Rs. 2.30 lakhs).

Reasons for the final saving of Rs. 5.30 lakhs have not been intimated (December 1989).

6.113-Agricultural Engineering-

Augmentation of provision by Rs. 3.39 lakhs through reappropriation in March 1989 Ewas mainly due to revision of pay scales (Rs. 2.39 lakhs) and purchase of machinery and equipment (Rs. 1 lakh).

7.103—Seeds—

(Centrally Sponsored Scheme)

Funds to the tune of Rs. 5.60 lakhs were provided through reappropriation in March 1989 for the purchase of machinery and equipment (Rs. 4.40 lakhs) and to grant-in-aid to Punjab Agricultural University for the construction of green house (Rs. 1.20 lakhs).

Reasons for the final saving of Rs. 3.85 lakhs have not been intimated (December 1989).

### Grant No. 1-contd.

<u></u>	Grant No. 1—con	td.		
8.119—Horticulture and Vegetable Crops—	<del></del> - <u></u> -	- <u></u>	·*·- <u></u>	<del></del>
(Centrally Sponsored Scheme)		•	•	
0	2.00 j		`	
R	1.00	3.00	2.96	0 .04
Augmentation of provision by R revision of pay scales (Rs. 0.55 lakh) and p		reappropriation	in March 19	
2505—Rural Employment—	ponding	וויט (אָצָה ט.45 נוויט (אָצָה ט.45 נוויט	kb).	
01-National Programmes-				
9.701National rural employment programmes			•	
(Centrally Sponsored Scheme)				
0	66.50 <u>)</u>			`
R	21.17	87 .67	1,24 .27	+36.60
Augmentation of provision by R due to enhancement of the scope of the sc	,	ough reappropr	iation in Mar	ch 1989 was
Reasons for the final excess of	<del>-</del> -	• • •		
2702—Minor Irrigation—		TO TOU DEGIL I)	mmaten (Dece	mber 1989).
01—Surface Water—				
10.800—Other expenditure				
(Centrally Sponsored Scheme)				
0	94.00 T			
R	-5.00 }	89 .00	1,40.12	+51.12
Reduction in provision by Rs. 5 lainplementation of the scheme 'Assistance to		opriation in Mar	rch 1989 was d	ue to partial
Reasons for the final excess of	Rs. 51.12 lakhs ha	Ve not been inti-	mated (D	400
11.101—Water Tanks—		,	maren (Decemi	oer 1989).
(Centrally Sponsored Scheme)	•	•		
0	20 .00	20 .00	41 .06	
Reasons for the final excess of Rs.	•			+21.06
2435—Other Agricultural Programmes—		, been mumalet	r (December 1	989).
01-Marketing and quality control-			•	,
12.102—Grading and quality control facilities—				
<b>o</b>	ל 35.35			
'R	0.03 }	5.32	.2 <b>7 .21</b>	+21.89

#### Grant No. 1-contd.

Reasons for the final excess of Rs. 21.89 lakhs have not been intimated (December 1989). 2406-Forestry and Wild Life-02-Environmental Forestry and Wild Life-13.111-Zoological Park-O R Augmentation of provision by Rs. 20.61 lakhs through reappropriation in March 1989 was due to (i) completion of Project-Tiger Safari at Ludhiana (Rs. 10 lakhs), (ii) revision of pay scales (Rs. 8.11 lakhs) and (iii) enhancement of cost of material and supplies (Rs. 2.50 lakhs). 01-Forestry-14.001-Direction and Administration-0 Augmentation of provision by Rs. 29.78 lakhs through reappropriation in March 1989 was mainly due to revision of pay scales (Rs. 30 lakhs), partly set off by saving due to economy measures (Rs. 0.20 lakh). Reasons for the final saving of Rs. 20.91 lakhs have not been intimated (December 1989) 15.101-Forest Conservation, Development and Regeneration,— 0 1.02-.83 1.02.16 -0.67 Augmentation of provision by Rs. 7.28 lakhs through reappropriation in March 1989 was mainly due to revision of pay scales. Reasons for the final saving of Rs. 0.67 lakh have not been intimated (December 1989). 02—Environmental Forestry and · Wild. Life-16.110-Wild Life Preservation-0 +1.94 Augmentation of provision by Rs. 1.33 lakhs through reappropriation in March 1989 was due to (i) revision of pay scales (Rs. 2.05 lakhs), (ii) increase in feed price (Rs. 0.95 lakh), and (iii) enhancement of rent, rates and taxes (Rs. 0.22 lakh), partly set off by saving due to less purchase of machinery and equipment (Rs. 1 lakh) and economy in contingent expenditure (Rs. 0.89 lakh). Reasons for the final excess of Rs. 1.94 lakhs have not been intimated (December 198 17,112—Public Gardens— 5.06 -0 .39

Augmentation of provision by Rs. 2.30 lakks through reappropriation in March 1989 was due to revision of pay scales.

# Grant No. 1-confd.

Reasons for the fina	al saving of Rs. 0.3	39 lakh have i	ot bee	n intimat	ed (Decem	iber 1989	).
01-Forestry-	1						
18.109—Extension and Train	ing—						
0 -	. •	4.55 }					
R		4.55		5.32	5.	21	-0.11
Augmentation of promainly due to payment of di	ovision by Rs. 0.7 ues of officers trai	7 lakh thro nees.	ugh	resppropi	riation in	March	.1989 was
24'02-Soil and Water Conse	rvation—						•
19.101—Soil Survey and Test	ing	-				-	
0	. •	ړ 98. 33					
S		5.17		41 .51	40,0	60	_0.91
R		2.36		•			
Augmentation of producto revision of pay scales a	ovision by Rs. 2 and grant of addition	2.36 laklıs tlu onal dearness	ough allowa	uce to respond	riation in Governme	March nt emplo	1989 was yees.
Reasons for the fina	l saving of Rs. 0.9	l lakh have n	ot been	n'intimate	d (Decemi	ber 1989)	٠.
20.001-Direction and Admin	istration—						
o		6.71 }		5 14	. 6.	00	- 0.04
R ·		0.43		7.14	. 8.	ก่อ	+0.94
Augmentation of producto revision of pay scales.	ovision by Rs. 0.43	lakh throug	gh r	eappropri	ation in	March	1989 was
Reasons for the fina	l excess of Rs. 0.9	4 lakh have n	ot beer	n intimate	d (Decemb	per 1989	).
2415—Agricultural Research and Education—	•					•	
06-Forestry-					-		
21.004—Research—							
0	-	10.66	Ĵ	11.66	11	( . <del>5</del> 5. )	<b>_0.11</b>
R		1.00	<b>J</b>	17 .Ú		, 193	
Augmentation of produc to revision of pay scales	ovision by Rs. 1 l	akh through	reap <b>pr</b>	opriation	in March	1989 W	as. mainly
(iv) An instance whe	re expenditure was	s incurred with	hout p	o rolsivo	f funds is i	given bel	092:—.
Head				otal ant	Actua) expendit		Excess+
2406—Forestry and Wild Life—				(In·l	akhs of ru	ipees)	•
02—Environmental Forestry and Wild Life—							•
1.111—Zoological Park—							
(Centrally Sponsored Scheme	)						
^					12	15	· +1.:25

### Grant No 1-contd.

		he above case have n			
(v) Saving in in note (vi) below) oc	the charged appro curred mainly unde	opriation (partly set	off by excess	under other heads	mentioned
Head .	•	-		Actual cxpenditure khs of rupees)	Excess+ Saving—
2406—Forestry and Wild Life—			-	•	
01—Forestry—					•
1.001—Direction and Administration	d on		2	•	•
ο΄, , , , ,	e 4 :•	2.50	. 0.53	0.52	0.6
R		· —1 .97 j	•		
actual requirements		1.97 lakhs through 1			as based on
(vi) Excess	in the charged app	ropriation occurred 1	nainly under:	<b>-</b> .	
Head .		٠. ٠	Total appropriation (In	Actual expenditure lakhs of rupees)	Excess+ Saving-
2506-Land Reform	as—		,	_	
. 1.102—Consolidation of Holdings	<b>n</b> ;	į ,			
0		. 0.26	. 0.26	0 .92	+0 .6
Peasons for	the final excess of I	Rs. 0.66 lakh have no	t been intimate	d (December 1989)	).
• .			<b></b>		
2402—Soil and War Conservation	<del></del>			•	
2.001—Direction a Administrati					
• <b>o</b> • ,	,	0.50	1 .00	1.00	••
, <b>R</b>	÷ '	, , 0.50)			•
Augmentation payment of court dec	oa of phovision by cree.	Rs. 0.50 lakh thro	ugh reappropr	iation in March 19	89 was for
Capital :	•	•			
lakhs.		surrendered in Mar			
(viii) Saving ( occurred mainly un	(partly set off by ex der:—	xcess under other h	eads mention	ed in note (ix) and	d (x) below)
Неа	<b>d</b>		Total grant	Actual expenditure	Excess+ Saving-
6401—Loans for Crop Husban	ıdry—		•	In lakhs of rupees	i)
1·105—Manures an Fertilisers—	- <del>-</del>			·. :	3
0		25,00.00			
_	•		<b>≻</b> 8,00⋅0	00 . 4,63.2	3 —3,36.77
THE R ST	: ::	<b>—17,00.0</b>	0)	• •	•

#### Grant No 1-contd.

Reduction in provision by Rs. 17,00 lakhs through reappropriation in March 1989 was due to partial implementation of the scheme 'Loans for purchase and distribution of Fertilizers, Seeds, Inputs, etc.' Reasons for the final saving of Rs. 3,36.77 lakhs have not been intimated (December 1989). 2.800-Other Loans-2.66 00 Ò 2,40.30 2,50.00 -9 .70 Ŕ Reduction in provision by Rs. 16 lakhs through reappropriation in March 1989 was based on actual requirements. . Reasons for the final saving of Rs. 9.70 lakhs have not been intimated (December 1989). 4401—Capital Outlay on Crop Husbandry-3.103-Seeds---50 00 50.00 50 .00 0 Reasons for the final saving of Rs. 50 lakhs have not been intimated (December .1989). 4408—Capital Outlay on food, Storage and Warehousing— 02-Storage and Warehousing-4.190-Investments in Public Sector and other undertakings-(Centrally Sponsored Scheme) 15.00 15.00 15.00 The entire provision remained unutilised, reasons for which have not been intimated (December 1989). 6406-Loans for Forestry and Wild Life 5.104-Forestry-0 5.00 5.00 R

Reduction in provision by Rs. 5 lakhs through reappropriation in March 1989 was based on actual requirements.

4406—Capital Outlay on Forestry and Wild Life—

01-Forestry-

6.070—Communication and Buildings—

O 5.00 5.00 0.46 -4.54

Reasons for the final saving of Rs. 4.54 lakhs have not been intimated (December 1989).

6402-Loans for Soil and Water Conservation 7.102—Soil Conservation-1,66.00 3,06.00 1,63.99 Augmentation of provision by Rs. 1,40 lakhs through reappropriation in March 1989 was for the purchase of 10 bulldozers. Reasons for the final saving of Rs. 1,42.01 lakhs have not been intimated (December 1989). (ix) Excess occurred mainly under the following heads: ..... Head Total Actual Excess+ grant expenditure Saving (In lakhs of rupees) 4416—Investments in Agricultural Financial Institutions— 1.190—Investments in Public sector and other undertakings— 0 2,65 00 7,75.600 7,75.00 5,10.00 Augmentation of provision by Rs. 5,10 lakhs through reappropriation in March 1989 was, for installation of Bagasse based newsprint/fine paper and other new projects. 2.200—Other Investments— 0 7.50 3.75 Augmentation of provision by Rs. 3.75 lakhs through reappropriation in March 1989 was for additional share capital to Regional Rural Bank. 4408—Capital Outlay on food, Storage and Warehousing... -Storage and Warehousing-3.190-Investments in Public sector and other undertakings.

Augmentation of provision by Rs. 10 lakes through reappropriation in March 1989 was due to enhancement of the scope of scheme Construction and Operation of Warehousing.

10.00

25.00

25.00

0

R

## Grant No 1-concld.

	Capital Outlay on Public Works—		•	-		
01— <b>O</b> f	fice Buildings—			•		
4.001-	-Direction and Administration—					
(	o .		19.72	24.45	04.00	
1	R .		4.73	. 24.45	<b>24 .30</b>	-0.15
revision	Augmentation of provi	sion by Rs. 4.73 la of additional dear	khs through ness allowar	reappropria	tion in March 19	89 was due to
	Capital Outlay on Forestry and Wild Life—				•	
]	vironmental Forestry and Wild Life—		•			
5.111-	-Zoological Park—					•
(	O		7.00	5.75	10 .39	<b>-</b> 4.64
]	R		<b>—1 .25</b> ∫	3.73	10.39	- <del> -</del> 4.04
diversio	Reduction in provision of funds to the scheme	n by Rs. 1.25 lakh Assistance for the	s through re c Developme	appropriation t of Zoos'.	on in March 1989	was due to
	Reasons for the final o	excess of Rs. 4.64 la	khs have not	been intima	ted (December 1	989).
	(x) An instance where	expenditure wás inc	urred withou	it provision	of funds is given l	below:—
	Head			Total grant	Actual expenditure	Excess Saving
		•		(In	lakhs of rupees)	
(	Capital Outlay on Other Agricultural Programmes—					
101—M	farketing facilities-					
(	0	•	• •	••	4.03	+4.03
1989).	Reasons for incurring	expenditure withou	t provision o	f funds bave	not been intimate	ed (D ecember

	Grant No. 2—Animal Husbandry an	d Fisheries		•
		Total grant	/ Actual cxpenditure	Excess+ Saving—
•	•	Rs.	Ŗs.	. Rs.
Revenue:		•		
Major heads:	,		•	•
2075—Miscellaneous General Services,	•	÷		
2245—Relief on account of Natural Calamitic	es,			. * .
2403—Animal Husbandry,	•	,		•
2404—Dairy Development,	1			
2405-Fisheries and				
2415—Agricultural Research and Education		•	-	
. Voted-	•	•		
<b>Original</b>	25,93,32,000			
Supplementary	2,65,48,000 ]	28,58,80,000	27,69,46,888	<b>—89,33,112</b>
Amount surrendered during	the year	. 1		••
Charged—				
· Original ·	2,81,000		•	
Supplementary ,	, , ,	2,81;000	•••	2,81,000
Amount surrendered during th	he year		-	
Capital:		•		/
Major heads:		•		•
4403—Capital Outlay' on Animal Husband	lry,		,	•
6403—Loans for Animal Husbandry,		·		
6404—Loans for Dairy Development and				
6405—Loans for Fisheries			•	•
Original -	1,63,00,0007			-
Supplementary	65,00,000	2,28,00,000	2,25,08,950	2,91,050
Amount surrendered during t	_	1		
Notes and comments-				••

#### Revenue:

- (i) In view of the final saving of Rs. 89-33 lakhs in voted grant, the supplementary grant of Rs. 2,65.48 lakhs obtained in March 1989 proved excessive.
  - (ii) The entire charged provision remained unutilised.
- (iii) Saving (partly set off by excess under other heads as mentioned in note (v) below) occurred under the following heads:-

Head Total Actual Excess + expenditure grant Saving-(In lakhs of rupees) 2403—Animal Husbandry— 101-Veterinary Services and Animal Health-1.14—Strengthening of old Veterinary Institutions-0 R

Withdrawal of the entire provision in March 1989 through reappropriation was due to nonapproval of the scheme by the Government,

106-Other Live Stock Development-

2.01—Special Component Plan for Scheduled Castes-

(Centrally Sponsored Scheme)

1,02.63

1.02 -63

78 -80

-23 -83

Reasons for the final saving of Rs. 23.83 lakhs have not been intimated (December 1989).

104-Sheep and Wool Development-

3.03 - Wool-grading-cum-Marketing and Shearing [Centres-

> 0 R

18.77

18 - 32

Reduction in provision by Rs. 13.17 lakhs through reappropriation in March 1989 was due to purchase of less material (Rs. 15.02 lakhs) and economy measures (Rs. 0.15 lakh), partly set off by excess due to grant of additional dearness allowance to Government employees and payment of arrears (Rs. 2 lakhs).

102-Cattle and Buffalo Development-

4.01—Cattle Development—

3.66·8*6* 3.88 -93 2 13.51 8.56 R

Augmentation of provision by Rs. 8.56 lakhs through reappropriation in March 1989 was due to (i) payment of pending feed bills of Punjab Poultry Development Corporation (Rs. 8.94 lakhs), (ii) additional casual labour at Cattle Breeding Farms, Patiala and Mattewara (Rs. 1.06 lakhs), (iii) supply of terrycot liveries to class-IV employees (Rs. 0.67 lakh) and payment of custom duty (Rs. 0.18 lakh), partly set off by saving due to economy measures (Rs. 2.29 lakhs).

Reasons for the final saving of Rs. 21.23 lakhs have not been intimated (December 1989).

101—Veterinary Services and Animal Health—

5.03—Opening of New Veterinary
Dispensaries and strengthening
of existing ones—

Reduction in provision by Rs. 7.81 lakhs through reappropriation in March 1989 was due to posts remaining vacant.

Reasons for the final saving of Rs. 1.03 lakhs have not been intimated (December 1989).

6.01—Veterinary. Hospitals and Dispensaries—

O 7,56.10 S 50.05 8,04.29 7,97.94 -6.35 R -1.86

Reduction in provision by Rs. 1.86 lakhs through reappropriation in March 1989 was due to economy measures (Rs. 2.24 lakhs), partly set off by excess due to supply of terrycot liveries to class-IV employees (Rs. 0.38 lakh).

Reasons for the final saving of Rs. 6.35 lakhs have not been intimated (December 1989).

7.13—Systematic Control of
Livestock Diseases of National
Importance and other related aspects—

O 13.17)
R 5.33 5.39 +0.06

Reduction in provision by Rs. 7.84 lakhs through reappropriation in March 1989 was due remaining vacant.

8.02—Systematic control of
Livestock Diseases of National
Importance and other related
aspects—

(Centrally Sponsored Scheme)

O 13.17 R -7.84 5.33 5.39 +0.06

Reduction in provision by Rs. 7.84 lakhs through reappropriation in March 1989 was due to posts remaining vacant.

			<u></u>		
S	Residential quarters for staff of Veterinary Hospitals an Dispensaries—	d			
	0	7.50 ე	l		
]	R	<i>-</i> -7.50 }	•*•	••	• •
roval o	Withdrawal of the entire provision f the scheme by the Government	on through reappr	opriation in Mar	ch 1989 was due t	o non-app-
10 .04-1 1	Upgrading of Veterinary Dispensaries into Hospitals—				
0		38.80 ]	25.25	22 07	<b>—2.30</b>
R		_3.43 }	.35 <b>.37</b>	33 .07	-2.30
posts	Reduction in provision by Rs. remaining vacant.	3.43 lakhs throug	h reappropriation	in March 1989	was due to
	Reasons for the final saving of	Rs. 2.30 lakhs h	ave not been intir	nated ( Decemb	er 1989 ).
103—I	Poultry Development—				
	-Financial assistance to Punjab Poultry Develop- ment Corporation-	•	• •		
o	_	5.00 }		••	
R	•	<b>_5.00</b> ∫	••	••	•
_	Withdrawal of the entire provi val of the scheme by the Govern Financial assistance to Punjab State Poultry Development Corporation— (Centrally Sponsored Scheme)	·	propriation in M	arch 1989 was d	ue to non-
o	•	5.00 <u>]</u>		~	
R		<b>—5,00</b> ∫	••	••	• •
val of 104—5	Withdrawal of the entire provision the scheme by the Government.  Sheep and Wool Development—  Setting up of Sheep breeding	on through 1eappro	priation in March -	1989 was due to	non-appro-
	farm for fat lamb production—	6.20 )			
0		2 44 1	3.55	3 .51	<b>0.04</b>
R	. Reduction in provision by Rs.	2.65 lakhs through	reappropriation	in March 1989	was due to
	anction of new staff under the				
	Cattle and Buffalo Development— Scheme for Kule Majra Co-operative Farm—				
C	•	5.50 }	3.28	3 .02	0.26
F	₹	2.22 J	- '	•	•

#### Grant No. 2-contd.

Reduction in provision by Rs. non-sanction of staff under the scheme	2.22 lakhs t	hrough reappropris	ation in March	1989 was due to
001-Direction and Administration-	•	•	•	
15.02—Strengthéning of Office of D.A.F. Offices/Project Officer, I.C.D.P. Punjab—	i			
0 .	2.25 Ղ	, `	,	
R	_2.25 }	•	, -1.	
Withdrawal of the entire provisanction of the scheme.	sion through	reappropriation in	March 1989 v	vas due to non-
113—Administrative Investigation and Statistics—	. 0			
16.04—Sample Survey on Estimation of livestock number and major Products—				
0	2.15 )			•
, <b>R</b>	. —1 .89	. 0.26	0.14	0 .12
Reduction in provision by Rs. 1 non-sanction of staff under the scheme.	.89 lakhs thro	ough reappropriation	on in March 19	89 was due to
17.01—Sample survey on Estimation of products of milk and meat— (Centrally Sponsored Scheme)		· /		·
o	2.15 7	,		
R	_1.89	. 0.26	0.14	-0.12
Reduction in provision by Rs. 1, non-sanction of staff under the scheme.	89 lakhs thro	ugh reappropriation	on in March 19	89 was due to
001—Direction and Administration—	•	T 18		
18.03—Inservice Training and Higher Education—				
o ,	2.00 ๅ	<i>:</i>	•	
• R	-1.00	1.00	1.00	••
Reduction in provision by Rs. 1 of stipend to lesser number of candida	lakh through	reappropriation in	March 1989 wa	s due to grant
107- Fodder and Feed Development		•	•	•
19.01—Fodder and Feed Development—		•	. •	
	•			

Augmentation of provision by Rs. 1.51 lakhs through reappropriation in March 1989 was due to grant of additional dearness allowance to Government employees (Rs. 1.54 lakhs) and payment of pending medical reimbursement bills (Rs. 0.02 lakh), partly set off by saving due to economy measures (Rs. 0.05 lakh).

11.05

-1.82

Reasons for the final saving of Rs. 1.82 lakhs have not been intimated ( December 1989).

## Grant No. 2-contd.

-		<del></del>		•	•
2415	—Agricultural Research and Education—				
03	-Animal Husbandry	' '			,
120-	-Assistance to other Institution	ns			
20 · Ò	l—Assistance to Punjab Agricu University—	iltural			
(	0	2,39 .28 }	•		
,	S	25.46	2,64 .74	2,51 .09	<u>-</u> -13 .65
	Reasons for the final saving	g of Rs. 13.65 lakhs	have not been int	imated ( Decem	her 1080 )
00,1-	—Fisheries— -Direction and Administration -Direction and Administration				
C	,	ן 18.99	ı		•
S		13.69	- 32.68	21 ,69	— 10 . <b>99</b>
	Reasons for the final saving	of Rs. 10.99 lakhs hav	ve not been intimate	ed ( December I	989 )
101—1	Inland fisheries— .			Car ( Property )	,. ,.
22 -11-	Establishment of two 10.00 Hect. Fish Seed Hatcheries—				
0		4.25 ]	_		
R		<b>-2·00</b> } `	2-25	0 - 46	<b>1 ·79</b>
remain	Reduction in provision by Riing vacant.	. 2 lakhs through rea	ppropriation in M	larch 1989 was d	ue to posts
	Reasons for the final saving	of Rs. 1.79 lakhs ha	ve not been intima	ited: December	1989 )
23 -02-	-Stocking of fish seeds-			, = =====	,
0		8 - 58 )	i	•	
S	1	2.90 }	11 •48	9.91	-1.57
	Reasons for the final saving	of Rs. 1.57 lakhs hav	e not been intimat	ed ( December	1080 \
24 · 10—	Promotion of Intensive Fish Culture by providing assis tance to Private Co-operativ Sector and Rehabilitation of Ex-servicemen—	- re			,
0	_	6 ∙00	6-00	4 -82	<b>1</b> ·18
	Reasons for the final saving	of Rs. 1.18 lakhs hav	e not been intimat	ted ( December	1989 ).
25-01-	(i)—Scheme for Assistance to F.F.D.A.'s Amritsar, Sangro Gurdaspur, Jullundur and Ludhiana—	,	-		
(Ce	ntrally Sponsored Scheme)	-	•		
0		5.00	5.00	4.00	<b>—1 ∙00</b>
	Reasons for the final saving of	Rs. I lakh have not b	cen intimated (De	ecember 1989).	

# Grant No. 2—contd.

109—Extension and Training—			•	
26-01—Extension, Training and Education in improved methods of dairying to milk	•		•	
producers—		•	-	
0 , ,	- 20.00	20 -00	15 · <b>86</b>	-4 -14
Reasons for the final saving of l	Rs. 4.14 lakhs have	not been intimate	d (December 1989	9).
2245—Relief on account of Natural Calamities—	•	. ;		
02-Floods,-Cyclones etc		•		
27-104—Supply of Fodder—				
S	80 -00	80 -00	77 -55	<b>—2 -4</b> .
Reasons for the final saving o	of Rs. 2.45 lakhs	have not been inti	mated (December	r 1989).
105—Veterinary care—	.1	•		
28 ·01—Vetèrinary care—			7	,
0 - 1	5∙00. ე	•	,	
	٠ ٢	20 00	18 <b>⋅62</b>	1 -38
S	15∙00 ∫			
•			1 ( December 1	190 N
Reasons for the final saving of l	Rs. 1.38 lakhs have	not been intimated	-	•
•	Rs. 1.38 lakhs have	not been intimated	-	•
Reasons for the final saving of l	Rs. 1.38 lakhs have the entire provision Tota	o not been intimated on remained unuti	lised, but no a	amount was
Reasons for the final saving of I  (iv) In the following cases a surrendered:—	Rs. 1.38 lakhs have	o not been intimated on remained unuti al A	lised, but no s  ctual Exc nditure Sav	amount was cess+ ving-
Reasons for the final saving of I  (iv) In the following cases a surrendered:—	Rs. 1.38 lakhs have the entire provision Tota	o not been intimated on remained unuti al A	lised, but no a	amount was cess+ ving-
Reasons for the final saving of I  (iv) In the following cases a surrendered:—	Rs. 1.38 lakhs have the entire provision Tota	o not been intimated on remained unuti al A	lised, but no s  ctual Exc nditure Sav	amount was cess+ ving-
Reasons for the final saving of I  (iv) In the following cases of surrendered:—  Head	Rs. 1.38 lakhs have the entire provision Tota	o not been intimated on remained unuti al A	lised, but no s  ctual Exc nditure Sav	amount was cess+ ving-
Reasons for the final saving of I  (iv) In the following cases of surrendered:—  Head  2405—Fisheries—	Rs. 1.38 lakhs have the entire provision Tota gran	o not been intimated on remained unuti al A	lised, but no s  ctual Exc nditure Sav	amount was cess+ ving-
Reasons for the final saving of I  (iv) In the following cases of surrendered:—  Head  2405—Fisheries—  101—Inland fisheries—  1 01—Special Component Pro-	Rs. 1.38 lakhs have the entire provision Tota gran	o not been intimated on remained unuti al A	lised, but no s  ctual Exc nditure Sav	amount was cess + ving
Reasons for the final saving of I  (iv) In the following cases of surrendered:—  Head  2405—Fisheries—  101—Inland fisheries—  1 01—Special Component Promotion of Fish Culture—	Rs. 1.38 lakhs have the entire provision Total gran	o not been intimated on remained unuti al A t expe	lised, but no s  ctual Exc nditure Sav	amount was cess + ving
Reasons for the final saving of I  (iv) In the following cases of surrendered:—  Head  2405—Fisheries—  101—Inland fisheries—  1 01—Special Component Promotion of Fish Culture—  O  2. (b)—(ii)—Setting up of Fish Farmers Development Agencies in the District of	Rs. 1.38 lakhs have the entire provision Total gran	o not been intimated on remained unutil Al At expe	lised, but no sectual Exconditure Sav	amount was cess+ ving— es)
Reasons for the final saving of I  (iv) In the following cases of surrendered:—  Head  2405—Fisheries—  101—Inland fisheries—  1 ·01—Special Component Promotion of Fish Culture—  O  2. (b)—(ii)—Setting up of Fish Farmers Development Agencies in the District of Patiala and Ropar—	Rs. 1.38 lakhs have the entire provision Total grant	e not been intimated on remained unutil al At experience (In	lised, but no s  ctual Exc nditure Sav	amount was cess+ ving— es)
Reasons for the final saving of I  (iv) In the following cases surrendered:—  Head  2405—Fisheries—  101—Inland fisheries—  1 01—Special Component Promotion of Fish Culture—  O  2. (b)—(ii)—Setting up of Fish Farmers Development Agencies in the District of Patiala and Ropar—  O  3 01—(ii)—Setting up of F.F.D.A.'s in the District of Patiala	Rs. 1.38 lakhs have the entire provision Total grant	e not been intimated on remained unutil al At experience (In	lised, but no sectual Exconditure Sav	amount was cess+ ving-

### Grant No. 2-contd.

. <del></del>				<u> </u>
2403—Animal Husbandry—		• •	<b>-</b>	
113—Administrative Investigation and Statistics—	_			
4.05—Livestock Census—				
0	8 ⋅ 50 }	3 +30		<b>—3 ·30</b>
R .	—5·20 ∫	,	••	_5 50
Reduction in provision by Rs. late approval of the scheme.	5.20 lakhs through	reappropriation	in March 1989	was due to
5 02 Livestock Census— (Centrally Sponsored Scheme)				
<b>o</b> .	8 · 50	8 • 50		<b>—8 ·50</b>
101—Veterinary Services and Animal Health—				
6 01—Foot and mouth disease control programme—Project for Vaccination of Cattle and Buffaloes in selected areas—				
(Centrally Sponsored Scheme)	ತ	•		
o	6 -50	6 • 50	• • •	<b>6 ·50</b>
2404—Dairy Development—		•		
001—Direction and Administration—				
7.05—Scheme for the creation of information and Publicity Cell—				
0	1 -50	1 •50	**	1.50
Reasons for the non-utilisation of p 1989).	provision (serial nos	a. 1 to 7) have not	been intimated	(December
(v) Excess occurred mainly under the	e following heads:	— <sub>.</sub> '		
Head	Total grant	Actua expen		ess-l- ing
•		(In lak	ths of rupees)	
2403—Animal Husbandry—				
102-Cattle and Buffalo Development-				
1.06—Providing of frozen semen facilities in the State—				
O S R	16·00 } 36·45 } 56·06 }	1,08 -51	1,09 -10	- <sub>1</sub> -0·59
Augmentation of provision by	Rs 56.06 lakhs thro	ugh reappropriati	on in March 1	989 was due

Augmentation of provision by Rs 56.06 lakhs through reappropriation in March 1969 was due to import of frozen semen straws through Government of India (Rs. 56.43 lakhs), partly set off by saving due to non-sanction of staff under the scheme (Rs. 0.37 lakh).

Reasons for the final excess of Rs. 0.59 lakh have not been intimated ( December 1989 ).

			<del></del>		
. 2-02—Cattle B	reeding Farms—		,		-
0		19 68 )		•	
<b>R</b> .	•	<u>6⋅84</u> } .	12 -84	- 29 46	+16 -62
Reduc transfer of en	ction in provision by Ratire staff to I.C.A.R. (	s 684 labbe the	ough reappropriated ad economy measu	ion-in March 198 res (Rs. 0.14 lak)	9 vas due to 1).
. Reason	ns for the final excess of	of Rs. 16.62 lakhs	have not been inti	mated ( Decem	iber 1989 ).
	Services and Anima		. •		•
3·02—Rinderpe Program	st Eradication me—				. •
O	•	24.00 ๅ		•	
R	-	2.40	26-40	33 -62	+7.22
Augme to grant of add lakhs), partly	ntation of provision by itional dearness allowar set off by saving due	Rs. 2.40 lakhs the ce and payment to economy mea	rough reappropri of arrears to Go sures (Rs. 0.14 lal	ation in March 19 vernment employed).	989 was due es (Rs. 2,54
Reason	s for the final excess of				080 Y
107—Fodder and	Feed Development	٠.	,	(	, o, ,.
- Popularisa	or Production and				
_	Fodder Varieties—	•	•		1
O	•	48∙00 ე		14	
' R		³3⋅83 }	51 -83	56 ⋅72	+4 -89
Augmen to grant of addition partly set off by	tation of provision by onal dearness allowance saving due to grant of	Rs. 3.83 lakhs the and payment of a fixed medical alle	rough reappropria Tears to Governme owance (Rs. 0.20 la	tion in March 19 nt employees (Rs. kh).	989 was due 4.03 lakhs),
	for the final excess of R				20 1
103—Poultry De	evelopment—			of December 136	
5 01—Poultry F	arms— .				
<u>o</u>		`49⋅29 ๅ			
S R		0.90 5.08	55 - 27	58 - 57	+3 ·30
measures (Rs. 0.1	•	iployees (Rs. 0.16	lakh), partly set o	ff by saving due to	o economy
Reasons f	for the final excess of I	Rs. 3.30 lakhs bav	e not been intimat	ed (December )	( '020
· 102—Cattle and Br	uffalo Development—	•			J. J.
6.04—Strengthening Farms—Matt	g of Cattle Breeding ewara—				,
O		23 ⋅27	,		•
_, R '		7·86 J	31 -13	29 91	<del>-1</del> -22

Augmentation of provision by Rs. 7.86 lakhs through reappropriation in March 1989 was due to provision of additional funds for casual labour (3.09 lakhs) and purchase of material (Rs. 4.77 lakhs). Reasons for the final saving of Rs. 1.22 lakhs have not been intimated ( December 1989 ). 101-Veterinary Services and Animal Health-7.09—Foot and mouth disease control programme—
Project for vaccination of Cattle and Bussaloes in selected areas-'19 ·50 19.50 25 .99 +6.49 Reasons for the final excess of Rs. 6.49 lakhs have not been intimated ( December 1989 103—Poultry Development— 8-02-Strengthening of State Poultry Farms-O, 32.57 31 -43 R -1 -14 Augmentation of provision by Rs. 7 lakhs through reappropriation in March 1989 was mainly due to payment of pending poultry feed bills (6.90 lakhs). Reasons for the final saving of Rs. 1.14 lakhs have not been intimated ( December 1989 ). 105—Piggery Development— 9.01—Pig Breeding Farms— 14 - 96 15.24 +0.28 R Augmentation of provision by Rs. 3.03 lakhs through reappropriation in March 1989 was due to (1) payment of pending feed bills (Rs. 2 lakhs), (ii) grant of additional dearness allowance to Government employees and payment of arrears on account of revision of pay scales (Rs. 1.15 lakhs) and supply of terrycot liveries to class-IV employees (Rs. 0.01 lakh), partly set off by saving due to economy measures (Rs. 0.13 107 - Fodder and Feed Development -10.02—Intensification of existing Forage Planting Material Production Farm, Bir Dosanjh, Nabha and Mattewara-I 0 7 - 20+0.80 R Augmentation of provision by Rs. 2.16 lakhs through reappropriation in March 1989 was due to (i) purchase of fertilizers (Rs. 0.70 lakh), (ii) increase in the rate of daily wages (Rs. 0.67 lakh), (iii) grant of additional dearness allowance to Government employees (Rs. 0.54 lakh) and purchase of thresher (Rs. 0.30 lakh), partly set off by saving due to grant of fixed medical allowance (Rs. 0.05 lakh). Reasons for the final excess of Rs. 0.80 lakh have not been intimated ( December 1989 ). 001 - Direction and Administration --11-01-Direction and Administration-

56 - 32

59.51

+3.19

		_		
Reasons for the final excess of Rs.	3.19 lakhs have no	ot been intimated	( December 19	89 ).
102—Cattle and Buffalo Develop- ment—		•		
12. 09—Assistance to Small Marginal Farmers and Agricultural Labourers for rearing of cross breed heifers—				
ο , ,	15.85	20 -47	18 -35	<b>—</b> 2 ·12
R	4.62			
Augmentation of provision by Rs. (i) payment for subsidised feed (Rs. 3.50 la employees (Rs. 1.02 lakhs) and (iii) repair (Rs. 0.10 lakh).	r of motor vehi	cles and purchase	of petrol and oth	er lubricants
Reasons for the final saving of Rs.	2.12 lakhs have	not been intimated	( December 19	89 ).
13.02—Assistance to Small Marginal Farmers and Agricultural Labourers for rearing of cross-breed heifers—				
(Centrally Sponsored Scheme)				
, о	15-85	15.85	18 35	+2.50
. Reasons for the final excess of Rs.	2,50 lakhs have 1	not been intimated	( December 19	89 ).
101—Veterinary Services and Animal Health—				
14-12—Strengthening of Existing Veterinary Hospitals at District and Sub-Divisional Headquarters—	<del>.</del>			
o ·	61 -00	62 •00	63 -33	- <sub>1</sub> -1·33
R	1 •00 ∫			
Augmentation of provision by Rs. of additional dearness allowance and paymentally set off by saving due to economic	ent of arrears on my measures (Rs	. 5 lakhs).	Of pay scales (1	<b>13. V Лакц</b> а),
Reasons for the final excess of R	s. 1.33 lakhs have	not been intimate	ed ( December	1989 ).
104-Sheep and Wool Development-				
15.04—Expansion of Sheep Breeding Farm, Mattewara Dhar—	-			
0	4 - 80	5 · 73 -	7 -47	+1 .74
R .	0.93 ∫			•
Reasons for the final excess of	Rs. 1.74 lakhs l	nave not been inti	mated ( Decemb	ет 1989 ).
106—Other Live Stock Development— 16-01—Evaluation of performances of Buffaloes/Bulls in field conditions—	, ,			
`o -	3 ⋅76 }	4 -91	4 • 98	÷0·07
R	1-15	<b>4.27</b>	T '7U	TO.01

Augmentation of provision by Rs. 1.15 lakhs through reappropriation in March 1989 was mainly due to payment of cattle feed bills (Rs. 1 lakh).

113—Administrative Investigation and Statistics—

17 02—Integrated Surveys in livestock number livestock Products—

> O R

3·75 1·72

5 -47

4.96

--0.51

Augmentation of provision by Rs.1.72 lakhs through reappropriation in March 1989 was due to grant of additional dearness allowance to Government employees.

106-Other Live Stock Development-

18.02—Kandi Watershed and Area Development Project-Livestock Development Project-

> O R

44 ⋅81 7 1 ⋅15 ∫

45 -96

45.96

Augmentation of provision by Rs. 1.15 lakhs through reappropriation in March 1989 was due to grant of additional dearness allowance to Government employees(Rs. 1.18 lakhs), partly set off by saving in payment of fixed medical allowance (Rs. 0.03 lakh).

102-Cattle and Buffalo Development-

19.05—Bull Station-cum-Semen Bank and L:N, Plant—

> O R

31 ·50 ] --1 ·55 ]

29 -95

31 -59

+1.64

Reduction in provision by Rs. 1.55 lakhs through reappropriation in March 1989 was due to non-sanction of staff under the scheme (Rs. 3.35 lakhs), partly set off by excess due to payment to casual labour (Rs. 1.80 lakhs).

Reasons for the final excess of Rs. 1.64 lakhs have not been intimated ( December 1989 ).

101—Veterinary Services and Animal Health—

20.05—Expansion and Strengthening of Punjab Veterinary Vaccine Institute, Ludhiana—

O R 16·65 7 2·00 €

18 -65

16.71

+1.94

Augmentation of provision by Rs. 2 lakhs through reappropriation in March 1989 was due to grant of additional dearness allowance to Government employees (Rs. 1 lakh) and payment of pending electricity bills (Rs. 1 lakh).

Reasons for the final saving of Rs. 1.94 lakhs have not been intimated ( December 1989 ).

2405—Fisheries— 101-Inland fisheries 21-12-(a) Scheme for Assistance to Fish Farmers-Development Agency, (i) Development Agency, Gurdaspur, Ludhiana, Jullundur, Amritsar and Sangrur-22 .75 +7.00 Ŕ Augmentation of provision by Rs. 2.75 lakhs through reappropriation in March 1989 y as due to revision of pay scales and grant of additional dearness allowance to Government employees. Reasons for the final excess of Rs. 7 lakhs have not been intimated (December 1989). 22.09—Development of Fisheries in Kandi Watershed and Area Development Project-(World Bank Assistance) 0 6.00 6 -65 8 - 21 +1 -56 0 -65 Reasons for the final excess of Rs. 1.56 lakhs have not been intimated (December 1989). 2404—Dairy Development— 001—Direction and Administration— 23.02—Strengthening of Headquarters and provision of additional staff for the implementation of the Scheme-+1.41Reasons for the final excess of Rs. 1.41 lakhs have not been intimated (December 1989). 800—Other expenditure— 24.03—Establishment of Government Laboratory to bring in quality control for Cattle feed concentrates and mineral mixture and testing equipment— 2.00 2.00 3.38 Reasons for the final excess of Rs. 1.38 lakhs have not been intimated (December 1989). Capitàl: (vi) In view of the final saving of Rs. 2.91 lakhs, the supplementary grant of Rs. 65 lakhs

obtained in March 1989 proved excessive.

### Grand No. 2-concld.

(vii) Saving (partly counterbalar	nced by e	ccess as mentioned in n	ote (viii) below) occurred mainly
Head		Total grant	Actual Excess-1- expenditure Saving—
6403—Loans for Animal Husbandry—		J	(In lakhs of rupees)
190—Loans to Public Sector and other undertakings—			·
1.02—Debentures floated, by the Puniab State Land Mortgage Bank Ltd., Poultry, Piggery and Sheep Breeding—			•
0	45.00	1	
R .	35-00	} 10.00	10.00
Reduction in provision by Rs. non-release of funds by the Government	. 35 lakhs nt.	s through reappropriat	ion in March 1989 was due to
6405—Loans for Fisheries—			
190—Loans to Public Sector and other Undertakings—			•
2.01—Loans for purchase of debentures, floated by P.S. L.D.M.B. Ltd under various A.R.D.C./ NABARD Schemes—	`		-
, o	8.00	8.00	2.00 ' —6.00
Reasons for the final saving of R	ls. 6 lakh	-	
(viii) Excess occurred under			, (2000) (1909).
Head	•	Total	Actual Excess 4-
• ,	•	grant	Actual Excess 4- expenditure Saving— (In lakhs of rupees)
4403—Capital Outlay on Animal Husbandry—		:	(m lands of tupees)
103—Poultry Development—			
1.01—Share Capital contribution to Punjub Poultry Development Corporation—			
S	65.00	1	
Ŕ	35.00	} 1,00.00 J	1,00.00
Augmentation of provision by Rs. post budget decision to clear past liabilit	35 laklıs ies.	through reappropriatio	on in March 1989 was due to
6403—Loans for Animal Husbandry—		_	
190—Loans to Public Sector and other Undertakings—		•	
2.01—Loans to Punjab State Poultry Development Corporation—			•
0	•		3 •09 -1-3 •09
Reasons for not making provisic intimated (December 1989).	n to cove	er the expenditure of	Rs. 3.09 lakhs have not been

### Grant No. 3—Co-operation

<i>1</i>	, ,,,	_	••	
		Total grant/ appropriation	Actual expenditure	Excess-1- Saving—
		'Rs.	Rs.	Rs.
Revenue:		•		•
Major heads:	,* 1		,	
2425—Co-operation		•	•	. •
2851—Village and Small Industries	•	•		
_Voted—	•	•		
Original 13,5	7,54,000 }	13,57,54,000	11,79,99,579	<b>1,77,54,42</b> 1
Supplementary	}	13,37,37,000	11,12,22,012	
Amount surrendered during the year (March 1989)  Charged—	· ·	, ,		37,92,000
Original .	<i>30,000</i> ]	1 16 000		1.16.000
Supplementary	86,000	. 1,16,000 .	,	<i>—1,16,000</i>
Amount surrendered during the year		• • • •		
Capital:	•	•		•
Major heads :	•			
4216—Capital Outlay on Housing,	2			
4404—Capital Outlay on Dairy Development,		,	•	·
4425—Capital Outlay on Co-operation,	,	• • •		•
4851—Capital Outlay on Village and Small Industries,	,		٠.	•
4860—Capital Outlay on Consumer Industries,	•			
6425—Loans for Co-operation and	· ·	•		,
6851—Loans for Village and Small Industries		•		
Original . 45,60	ر 9,84,000	, E4 44 E0 000	47 04 E2 000	7.40.0¢.000
Supplementary 8,83	خ ,75,000,	54,44,59,000	47,04,53,000	<b>—7,40,06,000</b>
Amount surrendered during the year		• ',	:	•

. . -

Notes and comments-

### Revenue:

- (i) Surrender of surplus funds to the extent of Rs. 37.92 lakhs was made in March 1989, the saving ultimately was Rs. 1,77.54 lakhs.
  - (ii) Entire charged appropriation remained unutilised.

(iii) Saving (partly set off by excess under other heads as mentioned in note (vi) below) occurred mainly under :-Head Total Actual Excess-1gränt expenditure Saving-(In lakhs of rupees) 2425—Co-operation— 107-Assistance to credit co-operatives-1-01-Assistance to Central Co-operative Banks for Agricultural Stabilisation Fund-(Centrally Sponsored Scheme) 3 . 75 -18.75 R Reduction in provision by Rs. 3,52.50 lakhs through reappropriation in March 1989 was due to partial implementation of the scheme. Reasons for the final saving of Rs. 18.75 lakhs have not been intimated (December 1989).

001-Direction and Administration-

2-01—Direction—

. 0 88 -83 62 - 05 -26.78 R

Augmentation of provision by Rs. 18.21 lakhs through reappropriation in March 1989 was mainly due to (i) revision of pay scales of the Government employees (Rs. 14.81 lakhs), (ii) purchase of new vehicles (Rs. 2 lakhs) and (iii) clearance of pending contingent bills (Rs. 1.64 lakhs), partly set off by saving due to economy measures (Rs. 0.34 lakh).

Reasons for the final saving of Rs. 26.78 lakhs have not been intimated (December 1989).

107—Assistance to credit co-operatives-

3.02—Assistance to Primary Agricultural Services Societies as bad debt reserve and managerial subsidy---

(Risk fund)

Ó 15.00 7.00 R

Reduction in provision by Rs. 8 lakhs through reappropriation in March 1989 was due to lesser of eligible beneficiaries than anticipated.

# Grant No. 3—contd.

					_
2851—Village and Small Industries—	1		1		7
4.110—Composite village and Small Industries and			_		•
Co-operatives— (Centrally Sponsored Scheme)	•			•	
0	44⋅50 کے	59 -50	24 - 54	. 24.4	07
R ·	15-00	33 ,30	24-54		70
Augmentation of provision b grant of more subsidy.	y Rs. 15 lakhs thro	ough reapprop	riation in March	1989 was due to	Ð
Reasons for the final saving	of Rs. 34.96 lakhs	have not been	intimated (Dece	mber 1989). ´	
(iv) Instances where the entire	e provision was w	vithdrawn are g	given below :—		
- Head		Total grant	Actual expenditure	Excess-1- Saving	
2425—Co-operation—	•		(In lakhs of	minees) .	
107—Assistance to credit co-operatives—			, , , , , , , , , , , , , , , , , , ,	' '	
1.04—Adhoc provision as matching Central share for new Centrally Sponsored Scheme—					
0	· 5.00 ]	•	-	•	
R	}	•••	,	_	
Withdrawal of entire provision of the scheme.  2.04—Adhoc provision as	—5.00 J in through reappro	priation in Ma	arch 1989 was o	due to non-sanc	-
matching State share for new Centrally Sponsored Scheme— (Centrally Sponsored Scheme)					
ο	, 5.00 ך	•			
<b>.</b>	— <b>5.0</b> 0 ]	• •	·		
Withdrawal of entire provision mentation of the scheme by the Gov (v) Instance where the entire	n through reappro ernment of India.	ı		eto non-imple-	•
Head		Total erant	Actual expenditure	Excess-	,
2425—Co-operation—			of rupees)	Saving—	
107—Assistance to credit co-operatives—		· ; , , ,	•	•	
05—Assistance for preparation of Project Report and feasibility studies to Milkfed and other State Federations—		,	·	;	
(Centrally Sponsored Scheme)					
o	5.00 ך	;	3.1		•
R -	-2.00 j .	3.00	FI	<b>—3.0</b> 0	)

#### Grant No. 3—contd.

Reduction in provision by Rs. 2 lakhs through reappropriation in March 1989 was due to nonutilisation of funds by Markfed.

Reasons for the final saving of Rs. 3 lakhs have not been intimated (December 1989).

(vi) Excess occurred mainly under :-

Head Total Actual Excess-1grant expenditure Saving-

(In lakhs of rupees)

2425—Co-operation—

001-Direction and Administration-

1.02—Administration—

0 -51 .85 R

Augmentation of provision by Rs. 2,13.71 lakhs through reappropriation in March 1989 was due to (i) revision of pay scales of Government employees (Rs. 2,14.69 lakhs), (ii) clearance of pending bills of travelling allowance (Rs. 3.47 lakhs) and (iii) revision of rates of travelling allowance (Rs. 1.04 lakhs), partly set off by saving due to economy measures (Rs. 5.49 lakhs).

Reasons for the final saving of Rs. 51.85 lakhs have not been intimated (December 1989).

101-Audit of Co-operatives-

2.02-Audit Staff-

0 2.93.00 -5.48 R

Augmentation of provision by Rs. 53.24 lakhs through reappropriation in March 1989 was due to revision of pay scales of Government employees (Rs. 52.81 lakhs) and clearance of pending bills of travelling allowance (Rs. 2.10 lakhs), partly set off by saving due to economy measures (Rs. 1.67 lakhs).

Reasons for the final saving of Rs. 5.48 lakhs have not been intimated (December 1989).

2851—Village and Small Industries-

001-Direction and Administration—

3 .02—Administration—

72 .84 +1.16 R

Augmentation of provision by Rs. 18.83 lakhs through reappropriation in March 1989 was mainly due to revision of pay scales of Government employees.

Reasons for the final excess of Rs. 1.16 lakhs have not been intimated (December 1989).

4.110—Composite village and Small Industries and Co-operatives-

> 0 21 .50 21 .50 R

Augmentation of provision by Rs. 15 lakhs through reappropriation in March 1989 was due to grant of more subsidy.

### Capital:

(vii) In view of the final saving of Rs. 7,40.06 lakhs, the supplementary grant of Rs. 8,83.75 lakhs, obtained in March 1989 proved excessive.

(viii) Saving (partly set off by excess under other heads as mentioned in note (xi) below) occurred mainly under :—

Head

Total grant Actual: 'expenditure

Excess + Saving—

(In lakhs of rupees)

6425-Loans for Co-operation-

190—Loans to public sector and other undertakings—

1-02—Loans to Punjab State
Co-operative Supply and
Marketing Federation for
purchase and distribution
of Fertilizers—

0

22.00 -00

22.00 .00

16,20 -82

\_5 70 :19

Reasons for the final saving of Rs. 5,79.18 lakhs have not been intimated (December 1989).

4425—Capital Outlay on Cooperation—

2.190—Investments in Public Sector and other undertakings

(Centrally Sponsored Scheme)

\_

, 50·00°

50 -00

Reduction in provision by Rs. 1,00 lakes through reappropriation in March 1989 was due to non-implementation of the scheme by the Government of India.

108—Investments in other Co-operatives—

3.02—Assistance for distribution of consumer articles in Rural areas—

(Centrally Sponsored Scheme)

O R

24°-00 | --20·00 |

4.00

2 -05

-1 .95

Reduction in provision by Rs. 20 lakhs through reappropriation in March 1989 was due to less release of funds.

Reasons for the final saving of Rs, 1.95 lakhs have not been intimated (December 1989).

# Grant No. 3-contd.

(ix) Instances where the entire	e provision was withdrawn are	given below :	•
Head	Total grant	.Actual _ expenditure	Excess +- Saving—
		(In lakhs of rupees)	
6425—Loans for Co-operation—	,	-	
190—Loans to public sector and other undertakings—			•
1-30—Setting up of Processing units—		•	
(Centrally Sponsored Scheme)			
0	3,12⋅50 入		
R	_3,12·50 <b>}</b>	••	••
Withdrawal of entire provision of the scheme by Government of In	n through reappropriation in landia.	March 1989 was due	to non-sanction
4425—Capital Outlay on Co- operation—			<b>\</b>
2-190—Investments in Public Sector and other under- takings—			•
Ο,	1,45 .00 \	-	
R	—1,45·00 ∫	• • •	
Withdrawal of entire provisi of the scheme by Government (Rs. takings (Rs. 20 lakhs).	on through reappropriation in 1,25 lakhs) and diversion of i	March 1989 was due unds to other Public	to non-sanction Sector under-
(x) Instances where the entire	a provision remained imutilise	d are given below :-	-
(v) madrees are one	e broatstou remainer arrange	•	
Head '	Total grant	Actual expenditure	Excess- - Sa ving
	Total grant	Actual	Excess-1-
•	Total grant	Actual expenditure	Excess-1-
Head	Total grant (In	Actual expenditure	Excess-1-
Head  6425—Loans for Co-operation—	Total grant (In	Actual expenditure	Excess-1-
Head  6425—Loans for Co-operation—  107—Loans to credit Co-operatives—  1.02—Loans to Central Co-operative Banks for Agricultural Stabilisation	Total grant (In	Actual expenditure	Excess-1-
Head  6425—Loans for Co-operation—  107—Loans to credit Co-operatives—  1.02—Loans to Central Co- operative Banks for Agri- cultural Stabilisation Fund—	Total grant (In	Actual expenditure	Excess-1-

Reduction in provision by Rs. 1,17.50 lakhs through reappropriation in March 1989 was due to diversion of funds to other schemes.

108—Loans to other . Co- operatives—		•	~ ,	
2.03—Loans to consumer Co- operative Stores for	•	•	•	-
setting up of large sized retail outlet and distribution of		· ·	•	. ,
Consumer articles in rural areas—	-			•
(Centrally Sponsored Scheme)		-		
0	1.00	1.00		1.00
4425—Capital Outlay on Co- operation—				
300—Other expenditure—	•	•	,	
3.03—Distribution of Dia Ammonium Phosphate (DAP) (MPA)—		•		
0	25.00	25.00	••	—25.00
Reasons for the non-utilisation been intimated (December 1989)  (xi) Excess occurred mainly a		in the above c	ases. (serial nos. 1 to	3) have not
Head				
•		Total grant		cess+ ving—
		grant	expenditure Sa	
		grant		
860—Capital Outlay on Consumer Industries—		grant	expenditure Sa	
860—Capital Outlay on Consumer Industries— 4—Sugar—		grant	expenditure Sa	
860—Capital Outlay on Consumer Industries— 4—Sugar— 191—Co-operative Sugar		grant	expenditure Sa	
1860—Capital Outlay on Consumer Industries—  14—Sugar—  191—Co-operative Sugar Mills—  (Centrally Sponsored Scheme)	1,45.00	grant	expenditure Sa	
1860—Capital Outlay on Consumer Industries— 194—Sugar— 191—Co-operative Sugar Mills— (Centrally Sponsored Scheme)	1,45.00 6,26.25 3,86.25	grant	expenditure Sa	
1860—Capital Outlay on Consumer Industries—  14—Sugar—  191—Co-operative Sugar Mills—  (Centrally Sponsored Scheme)  O S R	6,26.25 3,86.25 3 Rs 3.86.25 Jokha	grant (	expenditure Sa In lakhs of rupecs)	ving
4860—Capital Outlay on Consumer Industries—  14—Sugar—  1 .191—Co-operative Sugar Mills— \ (Centrally Sponsored Scheme)  O S R	6,26.25 3,86.25 3 Rs 3.86.25 Jokha	grant (	expenditure Sa In lakhs of rupecs)	ving
4860—Capital Outlay on Consumer Industries—  04—Sugar—  1.191—Co-operative Sugar Mills— (Centrally Sponsored Scheme)  O S R  Augmentation of provision bonstruction/expansion of new existing	6,26.25 3,86.25 3 Rs 3.86.25 Jokha	grant (	expenditure Sa In lakhs of rupecs)	ving

Augmentation of provision by Rs. 1,25 lakhs through reappropriation in March 1989 was for construction of new Co-operative Sugar Mills.

01—Textiles— 3.191—Co-operative Spinning Mills-(Centrally Sponsored Scheme) 0 2,50.00 2,66.25 2,66.25 R Augmentation of provision by Rs. 16.25 lakhs through reappropriation in March 1989 was for installation of new Spinning Mills. 4425—Capital Outlay on Cooperation-107—Investments in Credit Co-operatives— 4.07—Share Capital to Apex Central and Primary Credit Institution/ Societies-0 50.00 96.67 86.98 -9.69 46.67 R Augmentation of provision by Rs. 46.67 lakhs through reappropriation in March 1989 was for strengthening of the financial position of the Societies (Rs. 50 lakhs), partly set off by saving due to diversion of funds to other scheme 'Investment in Gredit Co-operatives' (Rs. 3.33 lakhs). Reasons for the final saving of Rs. 9.69 lakhs have not been intimated (December 1989). Outlay on 4851—Capital Village and Small Industries— 5.109—Composite Village and Small Industries Cooperatives-0 17.33 17.33 3.33 R Augmentation of provision by Rs. 3.33 lakhs through reappropriation in March 1989 was due to setting up of Showroom-cum-Sale Centres. 6425—Loans for Co-operation— 107-Loans to credit Cooperatives-6.02-Loans to Central Cooperative Banks for Agricultural Stabilisation Fund o S -1,15.73 3,76.00 2,60,27

Augmentation of provision by Rs. 1,17.50 lakhs through reappropriation in March 1989 was for providing more loans to flood victims.

Reasons for the final saving of Rs. 1,15.73 lakhs have not been intimated ( December 1989).

### Grant No. 4

### Grant No. 4-Defence Services Welfare

•		Total grant/ appropriation	Actual expenditure	Excess+ Saving—
		Rs.	Rs.	Rs.
Revenue:		•		•
Major heads :	•			
2235—Social Security and Welfare and		•	<b>}</b>	
3604—Compensation and Assign- ments to Local Bodies and Panchayati Raj Institutions			١	
V. ted— Original	2.00.44.000.5		•	
Supplementary	3,20,44,000 } 25,46,000	3,45,90,000	3,57,04,394	-⊦11,14,39 <b>4</b>
Supplementary	23,40,000 j			
Amount surrendered during the year	,	•	•	
Charged—	The state of the s		,	
Original	17,000 ]	- <i>17,000</i>		- 17,000
Supplementary	j	•	•	17,000
Amount surrendered during the year				, 11
Capital:	, _			× ,
Major head:	ı			
4235—Capital Outlay on Social Security and Welfare	•			
and the state of the state of the	ن خوا ئ			•
Origina l	ן 13,00,000	, 5 ,		
Supplementary	, }	13,00,000	13,00,000	
Amount surrendered during the year .		•		
Notes and comments—				
Revenue :	~			

- - (i) Excess of Rs. 11,14,394 over the voted grant requires regularisation.
- (ii) In view of the final excess of Rs. 11.14 lakhs, the supplementary grant of Rs. 25.46 lakhs obtained in March 1989 proved inadequate.
  - (iii) Entire charged appropriation remained unutilised.

	` '49			
. `	·· Grant· No. 4	—conid.		
(iv) Excess in voted grant (p occurred mainly under the following	artly set off by saving	under other head	s mentioned in no	ote (v) below)
Head	•	, Total grant	Actual expenditure	Excess+ Saving—
•		(In	lakhs of rupees)	•
2235—Social Security and Welfare—				
60—Other Social Security and Welfare programmes—				
110—Other Insurance Schemes		•		
10—District Soldiers. Sailors and Airmen's Welfare Board—			,	•
<ol> <li>(iii) Welfare of Defence Scrvice Personnel—</li> </ol>		-	1	
0	31 .38	31.38	74.23 .	+42.85
Reasons for the final excess	of Rs. 42.85 lakhs have	not been intima	ted (December 19	89).
2(ii) —Sainik Board—		•	•	
0	38 .43 7	59,36	<b>7</b> 7 .81	- <u>1-</u> 18 .45
S	20 .93	25.20	// .01	-j- 10 1-J-
Reasons for the final excess	s of Rs. 18.45 lakhs ha	ve not been inti	mated (December	1989).
3(vi) PEXSEM/Preparation of Ex-Servicemen under Bank tie up loans—	•			
0	7.00	7.00	11 .60	- <del></del>
Reasons for the final excess	of Rs. 4.60 lakhs have	not been intima	ted (December 19	89).
(v) Saving occurred mainly under:-	•		•	
Head		Total grant	Actual expenditure	Excess+ Saving—
		(In	lakhs of rupees)	
3604—Compensation and Assignments to Local Bodies and Panchayati Raj Institutions—				
200—Other Miscellaneous Com- pensations and Assign- ments—				
1.12—Grant-in-aid to Municipal Cor Corporation/Notified Area Co licu of abolition of octroi in	ommittees in			
0	2,00 .00	2,00 -00	1,80.00	<b>20</b> ·00
Reasons for the final savi	ng of Rs, 20 lakhs h	ave not been int	imated (Decemb	1989).

### Grant No. 4-concld.

2235—Social Security and Welfare—	•	•	•	
60—Other Social Security and Welfare p	orogrammes—	•		•
110—Other Insurance Schemes—	-	•		•
10—District Soliders, Sailors and Airmet Board—	n's Welfare		•	
2(vii)—Capital Subsidy to Ex-Servicementie up loans—	n under Bank	•		•
0	19 •00 ·	19.00	3 ⋅05	<b>—15∙95</b>
Reasons for the final saving	of Rs. 15.95 lakhs	have not been intir	nated (Decemb	ner 1989)
3.01—Preparation of Ex-Servicemen for self employment—	, , , , ,		•	
0	7.00	7.00	••	7·00
Reasons for the final saving of R	s. 7 lakhs have not	been intimated	(December 19	89).
.4(i) —Directorate of Sainik Welfare—				
<b>o</b> .	11 ∙63 `}		40.40	
<b>S</b>	4.53	16·16	. 10 -12	·—6·04
Reasons for the final saving of	Rs. 6.04 lakhs have	e not been intimated	1 (December 19	89).
5(viii)—Employment Programme for effected by recent events and disc	Youth :harged—		_	
<b>o</b> ,	6.00	6 00	0 -22	—5 <sup>:</sup> 78
Reasons for the final saving of	Rs. 5.78 lakhs have	not been intimated	(December 198	9).

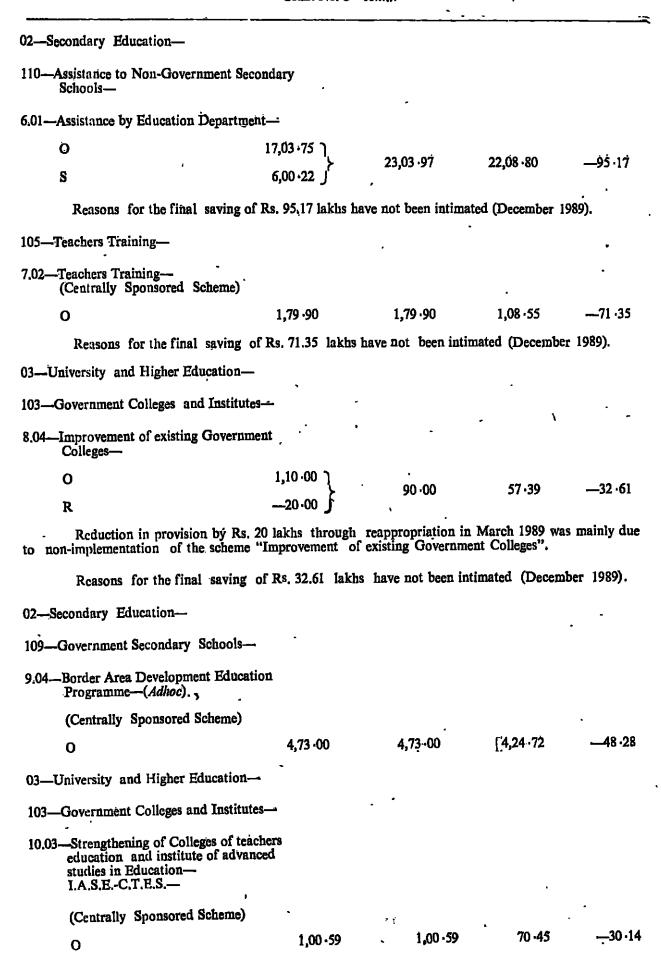
# Grant No. 5

Grant No. 5—Education				
		Total grant/ appropriation	Actual expenditure	Excess + Saving—
		Rs.	Rs.	Rs.
Revenue:				
Major heads:				
2058—Stationery and Printing,		•	•	
2202-General Education,				
2204—Sports and Youth Services,		•		•
2205-Art and Culture and		,		
2505—Rural Employment		·	-	
Voted—	1			•
Original	3,57,76,57,000 7		-	
Supplementary	89,66,26,000	4,47,42,83,000	3,84,26,46,086	63,16,36,91
Amount surrendered during the year (March 1989)	•	-		- 1,48,56,00
Charged—			•	
Original Original	5,16,61,000 <u>]</u>			
Supplementary .	2,08,38,000	7,24,99,000	<b>7,22,94,217</b>	—2,04,78
Amount surrendered during the year	ar			
Capital:		•		
Major heads:				
4058—Capital Outlay on Stationery	and Printing and			
6202—Loans for Education, Sports,	Art and Culture			
Original	12,65,000 7			
Supplementary	· }	12,65,000	1,79,236	—10,85, <b>7</b> 6
Amount surrendered during the year (March 1989)  Notes and comments—				3,21,00

#### Revenue:

- (i) In view of the final saving of Rs. 63,16.37 lakhs in voted grant, the supplementary grant of Rs. 89,66.26 lakhs obtained in March 1989 proved excessive.
- (ii) Rupees 1,48.56 lakhs were surrendered in March 1989, ultimate saving in the voted grant was Rs. 63,16.37 lakhs.

(iii) Saving (partly se (vii) below) occurred mainly	t off by excess under o under the following	ertain other heads heads :—	s as mentioned i	n note (vi) an
Head	· :	Total grant	Actual expenditure	Excess+- Saving—
		(In lakhs	of rupees)	•
2202—General Education—	•			
01—Elementary Education—		•		
101—Government Primary Scho	ools			
1.01—Government Primary Sch	nools		•	v
O S R	1,01,58·19 } 21,55·58 } —26·00 }	1,22,87;77	84,73 -06	38,14·71
Reduction in provision sanction of the scheme "Open	by Rs. 26 lakhs throug ting of the new primar	h reappropriation in the schools.	n March 1989 was	due to non-
Reasons for the final	saving of Rs. 38,14.71	akhs have not been	n intimated (Decci	nber 1989).
02—Secondary Education—	•	'		
109—Government Secondary S	Schools	-	•	
2,01—Government Secondary S	Schools		•	•
0 .	1,43,61 86 ]			
S	36,07.02	1,79,68 -88	1,42,24 ·73	<b>—37,44 ·15</b>
Reasons for the final s	saving of Rs. 37,44.15 lak	hs have not been in	timated (Decembe	er 1989).
3.06—Setting up Vocational Wir Directorate—Provision of Material in Schools etc.—	Instructional	`		
(Centrally Sponsored Sc	heme)			•
Ο,	6,17 · 70	6,17 · <b>7</b> 0	2,37 ·04	-3,80.66
Reasons for the final s	aving of Rs. 3,80.66 lakh	s have not been in	timated (Decemb	er 1989).
1.24—Introduction of 10+2 Sys				•
0	3,25-00	3,25-00	, 1,60 -86	1,64·14
Reasons for the final sa	aving of Rs. 1,64 ·14 lakh	• •		
3University and Higher Educ	•		. `	/-
03—Government Colleges and	Institutes—	•		•
5.01—Government Arts Colleges	<b>.</b>			
0 ,	9.85-22 ገ	-	•	•
	9,85-22 3,76-00	-		-1,25 -84
Reasons for the final s	aving of Rs. 1,25.84 lakh	s have not been in	imated (December	1989).



00. 5				
02—Secondary Education—				
107—Scholarships—				•
11.02—Scholarships— Sainik Schools—			-	•
0 -	40 ⋅00 ገ			
R ,	<b>9·47</b> }	30 -53	16-38	<b>14</b> ·15
Reduction in provision by Regrant of lesser number of scholarships	s. 9.47 lakhs three than anticipate	ough reappropriation	on in March 1989	was due to
Reasons for the final saving not been intimated. (December 1989	of De 02 57 lala.		cases (serial nos.	9 to 11) have
109—Government Secondary Schools-				
12.23 Lavatory and drinking water fagirls students—	acilities for	•	•	
.0	37 · 50	37 -50	14 -24	00.05
Reasons for the final saving of	Rs 23.26 lakhs ha		24 December 100	<b>23 ·26</b>
04—Adult Education—	•		d (December 19)	89).
200-Other Adult Education Programme	es—	-		
13.01-Adult Education-	•			•
0	1,40 93	1,40 -93	1.00.04	•
03-University and Higher Education-	• •	25-10-52	1,20 -04	20 -89
103-Government Colleges and Institutes	S	•		
14.03—Expansion of Facilities—		•	•	
o	78⋅25 ๅ		•	
	14 · 45 }	63 -80	58 -52	<b>5</b> •28
Reduction in provision by Rs. partial implementation of the scheme (16. to science laboratories (Rs. 1.20 lakhs (Rs. 0.46 lakh).	14.45 lakhs thro 11 lakhs), partly : ) and more cla	ough reappropriation set off by excess due ims for medical r	n in March 1989 to imparting bett eimbursement, liv	was due to er facilities eries etc.
01-Elementary Education-		•		•
102—Assistance to Non-Government Prin Schools—	mạry			
15.01—Assistance to Non-Government I Schools by Education Department	Primary · —			
o	93 -35	93 •35	71	
02—Secondary Education—		بي بي- س <i>م</i>	74 ·51 ·	18 -84
109—Government Secondary Schools—			,	
16.22—Furniture for Government High/Hi Secondary Schools—		٠.		
0	33 •06	33 •06	14 - 74	<b>18 ⋅3</b> 2

O2 Trainment and Title of the				<del></del>
03—University and Higher Education—	· · · ·			•
102—Assistance to Universities—	_	•	ı	
17.02—Grant to Guru Nanak Dev Univer	ersity—			
O	4,76.94	5,84 ·13	5,68 -75	—15·38
<b>S</b> .	1,07·19 J	• •	,	
02-Secondary Education-				
105—Teachers Training—	•	-		
18.02—Government Junior Basic Teache Training—	ers			
<b>o</b>	35-96	35.96	21 -32	,—14·64 ,
04—Adult Education—				
800—Other expenditure—				
19.01—Introduction of Social Education	programme—			
<b>o</b> .	25 •00	25 -00	11 -65	—13·35
02—Secondary Education—	•			
109—Government Secondary Schools—			•	
20.15—Setting up of three new In-service Training Centres—	e			
ο .	39 · 75 .	39 -75	26 · 53	<u>—13 -22</u>
107—Scholarships—				
21.07—Scholarships for poor but brillian	nt students—		4	
0	20.00	20 -00	7 -08	<b>—12 ·92</b>
05-Language Development-	•			
102—Promotion of Modern Indian Lan Literature—	guages and			
22.01—Promotion of Regional Language	;e			
(Centrally Sponsored Scheme)	•			
0	20 .09	20 .09	9 • 55	<b>—10 ·54</b>
03—University and Higher Education—	-			
102—Assistance to Universities—				
23.05—Matching contribution to U.G. projects in the universities—	C. aided	•		
0 ,	20.00	10.00_	10.00	
R	_10·00 ∫	<del>-</del>		
		intlan i	n March 1989 W	as due to less

Reduction in provision by Rs. 10 lakhs through reappropriation in March 1989 was due to less expenditure on U,G,C. aided projects.

02—Secondary Education—		•		
109—Government Secondary Schools-	<u>-</u>			
24.11—Expansion of facilities for full ti	me Schools—	٠	•	·
О	15.00	15.00	5 - 31	—9 •69
103-Non-formal Education-	··.	4. <sub>2</sub> .		
25:01—Non-formal Education—	•	•		
0	20 -40	20 -40	11 -15	<b>-</b> 9 ⋅25
105—Teachers Training—	•			,
26.01—Setting up Vocational Wings at Directorate—Provision of Instrumental in Schools etc.—	District/ actional		-	
(Centrally Sponsored Scheme)			-	
o ·	, 10 ·38	10 - 38	1 -35	<b>-</b> -9·03
Reasons for the final saving of have not been intimated (December 1	f Rs. 1,71.35 lakhs 989).	in the above fourte	en cases (serial	•
107—Scholarships—	1 7 7	•		
27.03—Scholarships to talented childr Rural Areas—	ën from	•		
· o	10 -00	10 -00	2 · 12	<b>7</b> ⋅88
Reasons for the final saving	of Rs. 7.88 lakhs h	ave not been intima		
109—Government Secondary Schools—	•			
28.25—In-service Training of Teachers-	-	· · · · · · · ·		•
0.	- 19 -88 <sub>:</sub>	- 19.88	1352	<b>-</b> -6⋅36
Reasons for the final saving of R	s. 6.36 lakhs have r	ot been intimated (		
107—Scholarships—	•	(	,	7) <b>.</b>
29.05—Scholarships for brilliant Econom Backward Students—	ically			
o	6 · 56	- 6·56 · , · ·	0 · 75	. 5.01
Reasons for the final saving of l	Rs. 5.81 lakhs have		,	—5·81
03-University and Higher Education-	ı		' .	· ·
107—Scholarships—	•			,
30.06—State Government Merit Scholarsi Colleges for General University Ed	nips in ucation—	 V	•	
. 0 .	5 <i>·</i> 26	5 :26	0.53	<b>4</b> ·73
Reasons for the final saving o	of Rs. 4.73 lakhs ha	-		1080)
31.02—Scholarships— General—		· , , , , , , , , , , , , , , , , , , ,	· · · · · · · · · · · · · · · · · · ·	
Ocuerat— ·	•		•	
· V -	27-13	27 -13	22 -88	-4,25

Reasons for the final saving of	Rs. 4.25 lakhs	have not been intim	ated (December	1989)
02-Secondary Education-			_ (_ 0-0.2-0.	
109—Government Secondary Schools—		•		•
32.07—Improvement of Science Education (Centrally Sponsored Scheme)	<del>-</del>		,	•
S .	1,30.06	1,30 •06 -	1,26 · 13	<b>—3∙93</b>
Reasons for the final saving of	Rs. 3.93 lakhs 1	iave not been intim	ated (December	1989).
33.14—Science equipment and apparatus—		•'	1	·
0	10-00	10.00	6 ·64	-3 ·36
Reasons for the final saving of R	ls. 3.36 lakhs ha	ve not been intima	ted (December	1989).
34.06—Opening of Sports Wings and strengthening of existing ones—	,			
0	14 -00	14.00	10 -81	<b>3</b> ·19
Reasons for the final saving of	f Rs. 3.19 lakhs	have not been inti	mated (Decembe	et 1989).
35:08—Posts of Coaches and Game Boys-				•
o · ·	7.00	7 -00	3 -89	<b>-3·11</b>
Reasons for the final saving of R	s. 3.11 lakhs ha	ve not been intimat	ed (December 1	989).
36.19—Holding of Science Talent Search Examination—	•		•	
0	5 -00	5-00	2.17	<u>2 ·73</u>
Reasons for the final saving of	Rs. 2.73 lakhs h	ave not been intime	ated (December	1989).
03—University and Higher Education—		•		
107—Scholarships—	_		-	
37.03—Government of India Scholarships for students of non-Hindi speaking are Hindi—	or the eas for studying			
0	3 ∙00 ე		- ,	
R	_1 ·50 ∫	1 ·50	0 ∙88	0 -62
Reduction in provision by Rs. 1.50 number of cligible students than anticipate	lakhs through :	reappropriation in	March 1989 was	due to lesser
02—Secondary Education— .	•	•		
107—Scholarships—		•	•	
38.01—Scholarships—General—				
O zoroz zonowcemba zienierat z	4 ·69	. 4 :69	2.80	<b>.</b> —1 ⋅89

		<del></del>		<del></del>
03—University and Higher Education—				
103-Government Colleges and Institutes-	<del>.</del> ·			•
39,07—Student Welfare Hostel in Govern Colleges—	ment .	•	•	· - ·
, o	3-00 ე			'1
R	—ı ·50 }	1 · 50	1 23	<b></b> 0 ·27
Reduction in provision by Rs. 1 sanction of staff under the scheme.	.50 lakhs throug	gh reappropriation is	March 1989 wa	as due to non-
02—Secondary Education—				
109—Government Secondary Schools—	•		-	•
40.02—Establishment of District Centres (Centrally Sponsored Scheme)	of English—			
o ,	3.10	3.10	1 .81	<u>_1 .29</u>
Reasons for the final saving of	Rs. 1.29 lakhs	have not been inti	mated (Decemb	per 1989).
41 .03—Providing Sports Material for Go Middle/High/Higher/Secondary		ools—		
o	4.25	4 .25	2.99	 1 .26
Reasons for the final saving of	Rs. 1.26 lakhs	have not been inti	mated (Decemi	ber 1989).
42.04—Providing of latest sports equipm to 13 Sports Wings—	ent ,	•		ŕ
0	3 .00	3.00	2.00	<b>—</b> 1.00
43.17—Strengthening of Scheme (Science	e) Education—			,
0,	2.05	2.05	1.10	<b>—0.95</b>
Reasons for the final saving in intimated (December 1989).	ı the above two	cases (serial nos.		
2505—Rural Employment—	. , •			
60—Other programmes—	•			
44.101—Border Area Development Sche (Centrally Sponsored Scheme)	emeş—			
ο'	3,04.23 ך	2,76.00	2,00 .00	<b>—76.00</b>
R	<b>—28.23</b>			
Reduction in provision by Rs. 2 transfer of funds to scheme "Operation	8.23 lakhs throi Black Board"	igh reappropriation	in March 198	9 was due to
Reasons for the final saving o	f Rs. 76 lakhs	have not been intir	nated (Decembe	г 1989).
2204—Sports and Youth Services—			·	•
104—Sports and Games—	•			
45.01—Establishment of Punjab State Sp Council— (Centrally Sponsored Scheme)	orts ,			
<b>o</b> .	70.00 כ	_	•	
R ·	_15.00	35 .0 <b>0</b>	12.88	-22.12

Reduction in provision by Rs. 15 lakhs through reappropriation in March 1989 was due to partial implementation of the scheme by the Government of India.

Reasons for the final saving of Rs. 22.12 lakhs have not been intimated (December 1989).

46.05—Purchase of Sports equipments—

O 12.75 S 25.00 R 37.15 13.02 
$$-24.13$$

Reduction in provision by Rs. 0.60 lakh through reappropriation in March 1989 was due to economy measures.

Reasons for the final saving of Rs. 24.13 lakhs have not been intimated (December 1989). 102—Youth Welfare Programmes for Students—

47.02—National Cadet Corps-Annual Camps—

Reasons for the final saving of Rs. 11.49 lakhs have not been intimated (December 1989). 48.01—National Service Scheme...

Grant-in-aid to Universities-

(Centrally Sponsored Scheme)

Reasons for the final saving of Rs. 7.84 lakhs have not been intimated (December 1989). 49-03—National Service Scheme—

Grant-in-aid to Universities-

Reasons for the final saving of Rs. 6.07 lakhs have not been intimated (December 1989).

104-Sports and Games-

50 -03—Competition Schemes—

O 
$$8.70$$
 R  $-2.89$   $5.81$   $3.71$   $-2.10$ 

Reduction in provision by Rs. 2.89 lakhs through reappropriation in March 1989 was due to economy measures.

Reasons for the final saving of Rs. 2.10 lakhs have not been intimated (December 1989). 51-07—State Sports Academy—

			tonak 1000 was div	uto economy
Reduction in provision by Rs. measures.	1.91 lakhs through re	appropriation in n	Valču 1909 maz dad	to economy
001-Direction and Administration	<b>–</b> . · ·	•		٠.
52.11—Establishment of State Youth and Development Centre—	Training .		•	
0 .	3 -00	3 -00	1 -14	<u>—1 -86</u>
Reasons for the final savin	g of Rs. 1.86 lakhs	have not been inti	mated (December	1989).
2058—Stationery and Printing—		, .	•	
101—Purchase and Supply of Station	ery Stores—			
53 ·01—Stationery Stores—			•	•
0	1,10.35 ]	-	•	•
s ·	45-00 L	1,55 • 35 -	1,19.54	35·81
Reasons for the final savir	<b>J</b> -	hove not been in	timuted (Decembe	- - 1020)
•		. Have not occur in	·	
54.02—Purchase of plain paper used		•		a.00
0 .	5 <b>- 34</b> - ,	5 • 34	2 - 32	3;02
Reasons for the final savi	ng of Rs. 3.02 lakhs	s have not been i	ntimated (Decemb	er 1989).
104—Cost of printing by Other Sources—	•			•
55.02—Cost of printing at private presses—			•	4
<b>o</b> .	6-00 ე		4.50	-
R	—1 ·20 ∫	4 - 80-	4.80	• •
Reduction in provision by I measures.	Rs. 1.20 lakhs through	n reappropriation i	n March 1989 was	due to economy
56-01—Cost of printing at Union To Government Press, Chandiga	erritory rh.			: :
<b>o</b> ,	1,00±00 j			
s ·	75·00 }	1,76 -20	1,75 -00	<b>—1 ·20</b> °
R	1.20	ì	-4	
Augmentation of provision clearance of work bills.		through reappropr	riation in March 1	989 was due to
Réasons for the final savi	ing of Rs. 1.20 lakho	s have not been in	stimutad (Decambe	· • 1080)
2205—Art and Culture—	4		· · · · · · · · · · · · · · · · · · ·	1207j.
105—Public Libraries—	,	•		
57,04—Establishment and Strengthe				•
of District Libraries—	inne ,		•	
. 0	1.72	• • • • •		-
. The	* 20	2.50	2 · 15	·0·35

Reduction in provision by Rs. 5.22 lakks through reappropriation in March 1989 was mainly due to non-implementation of scheme by the Government.

104—Archives—			•	
58 ·05—Modernisation of Preservation Technique—			٠	
o .	8-08 ገ			•
. R	<u>-i.70</u> }	<b>6</b> ⋅38	6.28	-0·i0
Reduction in provision by Rs. 1.7 remaining vacant.	0 lakhs throu	gh reappropriatio	n in March 1989 was d	ue to posts
(iv) Instances where the entire	provision rem	ained unutilised	are given below:-	
Head		Total grant	Actual expenditure	Excess+ Saving-
2202—General Education—			(In lakhs of rupees)	
01—Elementary Education—	` _			-
800—Other expenditure—			· '	
1.02—Essential facilities to Government Primary Schools—		. ;	; ,	
(Centrally Sponsored Scheme)		'	,	
o	3,50 -00 ]		•	
S	38 • 58	3,88 •58	••	3,88 ⋅58
2.01—Operation Black Board—			•	
(Centrally Sponsored Scheme)				
0	62·25 <u>]</u>		•	
s	33 25	1,23 -73	••	—1,23 · <b>73</b>
R	28 - 23		• • • • •	
Augmentation of provision by R to post budget decision to provide more	s. 28.23 lakhs fund under ti	through reappr ie scheme.	opriation in March 19	89 was due
02—Secondary Education—				
109—Government Secondary Schools—		•		
3.08—Provision of T.V. and Radio cum- Cassette Player—Elementary school for Education Technology—	ols		-	
(Centrally Sponsored Scheme)				
S	1,14.14	1,14.14	** .	-1,14.14
80—General—	`		_	
001—Direction and Administration—	`		•	
(Centrally Sponsored Scheme)			•	
4.01—Direction—		•		:
. <b>S</b>	<b>5</b> 0 . <b>0</b> 1	<b>5</b> 0 . <b>9</b> 1	8.0	<b>≟</b> 50 .01

**€** 3

02—Secondary Education—	•	. 4	,	
001-Direction and Administration-		1		
5.02—Setting up Vocational Wings at Dis Directorate-Provision of Instruction Material in Schools etc.—	trict/ nal	;		:.
(Centrally Sponsored Scheme)		•		
0	19.78	. 19 .78	••	<b>—19 .7</b> 8
80—General		•		
001-Direction and Administration-	•	•	·	
6.04—Setting up Vocational Wings at District/Directorate—Provision of instructional material in schools etc (Centrally Sponsored Scheme) O	2.— 18.64	18 .64		
05—Language Development—		•	_	
102—Promotion of Modern Indian Languages and Literature—				, .
7.07—Promotion of Regional Languages-	<b>-</b>	z,		•
Ŏ '	12 .50	12.50	• • •	-12.50
80-General-	:			•
800—Other expenditure—.				
8.01—Setting up Vocational Wings at District/Directorate—Provision of Instructional material in schools et	· ·. c.—		•	. <i>'</i>
(Centrally Sponsored Scheme)	•	•		
<b>o</b>	.11.06	11.06		—11.06
04—Adult Education—				•
800—Other expenditure—		1.	,	, ,
9.01—Post Literacy and follow up program for the benefits of non-literates— (Adhoc) (Centrally Sponsored Scheme)	nme		•	
0	10.00	10.00		10.00
10.02—Strengthening of Administrative Structure for implementation of the Adult Education Programme— (Centrally Sponsored Scheme)		· · ·		
, o	9.60	9.60		<b>9</b> '.60
03-University and Higher Education-	٠.	•		
102—Assistance to Universities—				-
11.04—Establishment of 'Chairs'—				
PM-0 H HE	1.75	1.75	,	<b>—1.75</b>

<del></del>	<del></del>			
05-Language Development-				
102—Promotion of Modern Indian Languages and Literature—			· · · · · ·	· · .
12.04—Development of National Language—(Hindi)		escent of the section		
0	. 1.44 J			
R	0.28	I .16	••	<u>-1</u> .16
02—Secondary Education—	,	** ***		•
109—Government Secondary Schools-	_	• •	•	
13.10—Establishment of Adarsh Schools— (Ad hoc)		`	,	
О .	1.00	1.00	••	1 .00
05—Language Development	,	,		, ,
102—Promotion of Modern Indian Languages and Literature—	•	•	:	
14.03—Development of Urdu—				
0	1.41 ]		·	
R	· _0.56 }	0.85	• •	0 .85
Reduction in provision by Rs. 0.5 remaining vacant.	6 lakh through reap	propriation in M	arch 1989 was	due to post
15.06—Development of Sanskrit—	-			
0	ן 1.12			
R	<b></b> 0.30 }	0.82	••	0 .82
Reduction in provision by Rs remaining vacant.	, 0.30 lakh through	reappropriation in	March 1989 was	s due to posts
Reasons for non-utilisation of been intimated (December 1989).	f provision in the ab	ove fifteen cases (	serial nos. 1 to 1	5) have not
2205—Art and Culture—		<b>.</b>		
104—Archives—				•
16.02—Modernisation and Preservation	n of Archives-		•	
· <b>o</b> ·	ړ 2.32	,0 .15	•	· —0.15
R	<b>_2</b> ·17 }	,0115		,
Reduction in provision by Rs posts remaining vacant.	. 2.17 lakhs throug	h reappropriation	in March 1989	was due to
17.04—Setting up of Cell at Amritsa material regarding Maharaja I	ır for the Ranjit Singh—		٠.	
01 .	0.90 }	. Q.08	•	<b>0.08</b>
Ŗ	—Q.82 }	- <b>4.0</b> 0	• •	- 423

Reduction in provision by Rs. 0.8 remaining vacant.	32 lakh throu	gh reappro	priation	in March	1989 w	as due to	posts
2058—Stationery and Printing—		•					
101-Purchase and Supply of Stationery	Stores—			• •			
18.04— Cheque Books—							
0	1.00	•	- 1 .00			-	<b>-1 .00</b>
Reasons for non-utilisation of entire	e provision i	ave not	been inti	nated (De	ecember	1989).	
(v) 'Instances where the entire p	rovision was	withdra	wn are g	iven belo	w:		
Head	ı	Total grant	e	Actual \ spenditur hs of rup		Excess - Saving-	
2202—General Education—					٠.		
03— University and Higher Education	·- ·	•		ı			-
103—Government Colleges and Institutes	<del>-</del>						•
1.01—Strengthening of Sports facilities is ment Colleges—(Ad hoc)	n Govern-		•				
(Centrally Sponsored Scheme)	•						
. 0	21 .50	_					
R ,	<b>—21</b> .50 ∫		,		_		•
Withdrawal of entire provision the of the scheme by the Government of	hrough reap! India.	propriatio	n in Mar	ch 1989	was due	to non-a	pprova
2.06—Strengthening of College Adminis	tration—			•	•	-	
0	6.00 }						
·R	_6.00 ∫	,	••	•	•	`	, ;
Withdrawal of the entire provision of the scheme by the Government.	on through re	appropri	ation in N	March 198	39 was di	ue to non	-sanctio
3.02—Coaching for educational handical belonging to minority. Communit	pped student ies( <i>Ad hoc</i>	s ;)	•			•	
(Centrally Sponsored Scheme)					_		
<b>o</b> .	5.60			•		•	
R .	. —5.60 J						••
Withdrawal of entire provision to of the scheme by the Government of Inc.	through reap dia	propriati	on in Ma	rch 1989	was due	to non-a	pproval
•				•			-
80—General—	•						
80—General— 001—Direction and Administration—	,	•					
•	inistration—		•		•	•	
001—Direction and Administration—	inistration—	<u>.</u> .			· · · · · · · · · · · · · · · · · · ·	•	

<del>,</del> -			Grant, N	0. 5—contd.			•
of t	Withdrawal of en the scheme by the Gov	tire provisi ernment.	on through rea	appropriation i	n March 1989	was due to	non-approval
5.0	3—Computor System for			•		•	_
	0		1.00				_
	R		00.1			••	
men	Withdrawal of entitation of the scheme by	ire provision Vile Gover		ppropriation	in March 1989	was due to	non-imple-
	Language Development				•		
102-	-Promotion of Modern Literature—	Indian La	inguages and	•			•
6 .05	—Microfilming— (Ad hoc)			<u>.</u>			-
	0	•	1.00 Y	•			
	R		-1.00		••	•••	
funds	Withdrawal of enti s for the purchase of pla	re provision in paper	,	ppropriation in	March 1989 1	was due to c	liversion of
(vi)	Excess occurred main			` <del>-</del>	, <b>'</b>		
	Head	· ·	-	Totāl grant s	Actual expenditure		ess-f-
2202-	-General Education-	` •		· (In la	khs of rupees)	Sav.	ing—
01—J	Elementary Education—	_		•			,
	Inspection—	٠				•	
1 •01–	-Inspection-				4		
	0		1,48.09	1			
	R		—11.00 J	1,37.0	9 31,55	02	+ 30,17.93
posts	Reduction in provi- remaining vacant.	sion by R	s. 11 lakhs t	hrough reappr	opriation in M	arch 1989 v	vas due (o
	Reasons for the final	excess of I	Rs. 30,17.93 la	akhs have not	been intimated	l (December	· 1989)
02—S	econdary Education—					- (25 200111 001	1.J. <i>J j.</i>
109—(	Jovernment Secondary	Schools			•		•
2.18-	Upgradation of Gover Schools to High Standa	rnment Mi rd—	ddle				
	0		1,53.00	- 1,53 .00	. 3.	24 .52´	+1,71.52
•	Reasons for the final	excess of R	s. 1,71.52 lakh	s have not be			
80 <b>—G</b> e	neral—			•		7000MO.1 13	- · · · · · · · · · · · · · · · · · · ·
))[D	irection and Administra	tion—					
	Direction—				•	' <del>,</del>	
			2,10.51			_	
S	<b>5</b>	`	1.00	2,15.01	2,56	<b>.4</b> 0 ' .	+41 ,39 `
ļ	R		3.50			• -	•

Grant No. 5-contd. Augmentation of provision by Rs. 3.50 lakhs through reappropriation in March 1989 was mainly due to clearance of pending bills of travelling allowance and office contingencies. Reasons for the final excess of Rs. 41.39 lakhs have not been intimated (December 1989). 02-Secondary Education-001-Direction and Administration-4.01—Administration— +38.50 2,92.20 2,53.70 Augmentation of provision by Rs. 5.97 lakhs through reappropriation in March 1989 was due to clearance of pending travelling/office contingency bills. Reasons for the final excess of Rs. 38.50 lakhs have not been intimated (December 1989). 109—Government Secondary Schools— 5.12—Upgradation of Government Primary Schools to Middle Standard-+26.592.03.17 1.76.58 1,76.58 0 Reasons for the final excess of Rs. 26.59 lakhs have not been intimated (December 1989). 05-Language Development-102 -Promotion of Modern Indian Languages and Literature-6.02—Development of State Language—(Punjabi) O, +21.6110.45 32.06 R Augmentation of provision by Rs. 1 lakh through reappropriation in March 1989 was due to purchase of plain paper copies. Reasons for the final excess of Rs. 21.61 lakhs have not been intimated (December 1989). 03-University and Higher Education-102- Assistance to Universities-7.03—Grant to Punjabi University 10,59.20 -16.31 10,42.89 Reasons for the final excess of Rs. 16.31 lakhs have not been intimated (December 1989). 103— Government Colleges and Institutes— 8.02—Government Professional Colleges— 52.83 +12.80Reasons for the final excess of Rs. 12.80 lakhs have not been intimated (December 1989). 05- Language Development-001-Direction and Administration-9.01- Directorate of Languages-

90.04

90.04

98.98 .

+8.94

	•		<del></del>		
	Reasons for the final excess of	Rs. 8.94 lakhs hav	e not been intim	ated (Decemb	er 1989).
	- Secondary Education—				
109	- Government Secondary Schools-		`		
10.	20—Creation of Posts of Laboratory	Attendants— .			٠,
	0	85.16	85.16	91.32	<b>+6.1</b> 6
	Reasons for the final excess of R	ks. 6.16 lakhs hay	e not been intin	nated (Decemi	ber 1989).
<b>0</b> 3					·
102-	- Assistance to Universities-	•			
11.0	06—Opening of Regional Centre, Bhat	inda—		١.	
	0	, 4:00 ገ		•	
	R	5.00	9,00	9 .00	••
revision	Augmentation of provision by Ren of pay scales.	s. 5 lakhs through	reappropriation	in March 1	989 was due to
02	Secondary Education-				
107—	- Scholarships				_
12.06	Scholarships for the Children of	•			
	Riot victims-				
	0	3 -00	3 -00	5 ∙98	<b>+2·98</b>
	Reasons for the final excess of Rs.	2.98 lakhs have n	ot been intimated	(December 19	89).
105—	- Teachers Training—		•		
13 -01	-Seminars and Refresher courses-				
	0	7.31	<b>7</b> ⋅31	9 · 72	+2 ·41
	Reasons for the final excess of Rs.	2.41 lakhs have n	ot been intimated	i (December 1	989).
01—	Elementary Education—			•	·
101	Government Primary Schools-		•	` -	
14 •01	—Strengthening and improvement of F Education—(UNICEF)	rimary			
•	(Centrally Sponsored Scheme)			-	
	0	1 -00	, 1 <b>.</b> 00	3 -37	+2.37
	Reasons for the final excess of Rs.	. 2,37 lakhs have n	ot been intimated	December 1	989).
03—	University and Higher Education-				
	Government Colleges and Institutes-	<u>.</u>	-		• •
	—Development of College Education U.G.C.—Ad hoc provision—		• • •		
· .	0	5.50	5 • 50	7 -41	+1-91

Reasons for the final excess of Rs. 1.91 lakhs have not been intimated (December 1989).

•				
05— Language Development—	,		•	
200— Other Languages Education—				
16:01—Direction—		_		
0	11 -28	11 -28	13 -13 `	<b>-</b> ∔1·85
Reasons for the final excess	of Rs. 1;85 lakhs ha	ave not been inti	mated (December	1989).
02— Secondary Education— ]	_	,		•
109— Government Secondary School	s			•
17.09—Posts of D.P.Es—	•		•	<b>.</b> .
0	15-00	15-00	16.67	+1.67
Reasons for the final excess	of Rs. 1.67 lakhs h	ave not been inti	mated-(December	1989).
01— Elementary Education—	• •			
800— Other expenditure—		<b>.</b>	•	•
18 01—Assistance to Panchayati Raj Education Department for rep Schools—	Institutions by pair of Primary	•		, , '
. <b>0</b>	<b>7.</b> ∙20	7.20	8 · 85	+1·65
Reasons for the final excess	of Rs. 1.65 lakhs h	ave not been inti	mated (December	1989).
2204—Sports and Youth Services—	1	•		•
102—Youth Welfare Programmes for	Students—			
19.02—Taking over of N.F.C. Scher	ne		,	
(Centrally Sponsored Scheme)	•			•
0	88 •70	88 • 70	1,60 -62	+71 -92
Reasons for the final excess	of Rs. 71.92 lakhs 1	nave not been in	timated (Decembe	r 1989).
001— Direction and Administration—				•
20 ·01—Direction—			•	
0	92 12	92 ·12	1,11 -37	+19 •25
Reasons for the final excess	s of Rs. 19,25 lakhs	have not been int	imated (Decembe	er 1989).
101— Physical Education—	•	•		
21.01—Physical Education College—			•	
.60	17.84 .	17 -84	23 -30	+-5-46
Reasons for the final excess of	of Rs. 5.46 lakhs ha	ve not been intim	ated (December 1	989).
102-Youth Welfare Programmes for	Students— .	•	•	•-
22 01—National Cadet Corps—General	eral establish-		•	
0 -	2,10 ⋅01 }			
ta ta	371	2,06 -30	2,13 ·58	+7.28

Reduction in provision by Rs. 3.71 lakhs through reappropriation in March 1989 was due to economy measures (Rs. 5.09 lakhs), partly set off by excess due to enhancement of rent, rates and taxes (Rs. 1.38 lakhs). Reasons for the final excess of Rs. 7.28 lakhs have not been intimated (December 1989). 104—Sports and Games— 23.04—Scholarship Schemes— +0-39 Augmentation 'of provision by Rs. 2.18 lakhs through reappropriation in March 1989 was due to revision of rates of scholarships by the Government. 001—Direction and Administration— 24.02—Setting up of Youth Welfare Department— 0 9.01 9.01 10.64 +1.63Reasons for the final excess of Rs. 1.63 lakhs have not been intimated (December 1989). 104-Sports and Games-25.01—Coaching Schemes-O 13 -95 -0.81 1.90 Augmentation of provision by Rs. 1.90 lakes through reappropriation in March 1989 was due to revision of pay scales and grant of additional dearness allowance to Government employees (Rs. 2.34 lakes), partly set off by saving due to economy measures (Rs. 0.44 lakh). Reasons for the final saving of Rs. 0.81 lakh have not been intimated (December 1989). 001—Direction and Administration— 26.10 Establishment of District Youth Centres-4.00 +0.61 Reasons for the final excess of Rs. 0.61 lakh have not been intimated (December 1989). 2058—Stationery and Printing— 800—Other expenditure— 27.01—Typewriter Workshop— 37.97 28 -49 28 -49 О -1-9 -48 Reasons for the final excess of Rs. 9.48 lakhs have not been intimated (December 1989). 103—Government Presses— 28.01—Government Presses— 0 2,58 •09 3.38 -99 +8.26- 3.30 -73 S

0.96

R

Augmentation of provision by Rs. 0.96 lakh through reappropriation in March 1989 was mainly due to purchase of paper and other material for Government Press, S.A.S. Nagar.

Reasons for the final excess of Rs. 8.26 lakhs have not been intimated (December 1989).

001-Direction and Administration-

29.01—Direction—

0

12.10

12.10

16.12

+4:02

Reasons for the final excess of Rs. 4.02 lakhs have not been intimated (December 1989).

102—Printing, Storage and Distribution of Forms-

30.01-Printing, Storage and Distribution of Forms

٠.0

11-06

11-06

13 - 15

+2-09

Reasons for the final excess of Rs. 2.09 lakhs have not been intimated (December 1989).

105-Government Publications-

31 ·01—Government, Publications

10.99

11 -86

Reasons for the final excess of Rs. 0:87 lakh have not been intimated (December 1989).

2205-Art and Culture-

105—Public Libraries

32.01—Public Libraries

O

20 83

25.21

+4 -38

Reasons for the final excess of Rs. 4.38 lakhs have not been intimated (December 1989).

104—Archives—

33 ·01—Archives-

16 - 17

:16-89

Augmentation of provision by Rs. 2.41 lakhs through reappropriation in March 1989 was mainly due to revision of pay scales of Government employees (Rs. 2.21 lakhs) and clearance of pending bills of travelling allowance (Rs. 0.20 lakh).

Reasons for the final excess of Rs. 0.72 lake have not been intimated (December 1989).

(vii) Instances where expenditure was incur	rred without	provision of f	unds are give	n below :
Head			actual xpenditure	Excess + Saving—
	•	· (In la	khs of rupees	)
2202—General Education—			•	•
02—Secondary Education—	•		•	
107—Scholarships—		•		
1.01 Reimbursement of Tuition Fees charged from girls to State—				
(Centrally Sponsored Scheme)	••			
, o			52.06	+52.06
80—General—			•	
800—Other expenditure—			•	•
2.10—Dashmesh Academy, Anandpur Sahib—				
0 .		1.3	0.99	<del>-</del> +0·99
Reasons for incurring expenditure without pro and 2) have not been intimated (December 1989).	ovision of fu	nds in the abo	ve two cases	(serial nos. 1
Charged—			•	
(viii) In view of the final saving of Rs. 2.0 lakhs obtained in March 1989 proved excessive.	05 lakhs, the	supplementar	y provision o	f Rs. 2,08,38
(ix) Saving occurred mainly under:—		•		•
Hcad	арј	Total propriation	Actual expenditure	Excess+ ··· Saving—
		. (In	lakhs of rupe	es)
2202—General Education—				•
03—University and Higher Education—				•
103—Government Colleges and Institutes—				,
01—Government Art Colleges—		•	,	
, r-c	7 oz	· 20.54	28 ·53	· —1:01
S 28.5	54: S	67 -37	., 40 -33	<u>-1.01</u>
Reasons for the final saving of Rs. 1.01 lak	hs have not.	been intimate	d (December	1989).
Conital:			_	

(x) Rupees 3.21 lakhs were surrendered in March 1989, ultimate saving was Rs. 10.86 lakhs.

(xi) Saving occurred mainly unde	r <del>:-</del>		•
Head	Total grant	Actual expenditure	Excess+ Saving—
	(In	lakhs of rupees)	
4058—Capital Outlay on Stationery and Printing—		•	
103—Government Presses—	•	-	
1.02—Machinery and equipment—			
• •	8-95 ]	-11 1 -31	6 ⋅80
R	<b>0.84</b> J		
Reduction in provision by Rs. 0.8 economy measures.	4 lakh through reappro	priation in March 1	1989 was due to
Reasons for the final saving of Rs. 6	i.80 lakhs have not been it	itimated (December	1989).
6202—Loans for Education, Sports, Art and Culture—		,	
01—General Education—		•	
203—University and Higher Education—		-	•.
2.01 Loans to deserving students under National Loan Scholarship Scheme—		••	. •
(Centrally Sponsored Scheme)	,		•
0	3.00 ∖	•	
R	-2·00 }	00 0.27	<b>0 ·73</b>

Reduction in provision by Rs. 2 lakes through reappropriation in March 1989 was due to lesser number of eligible students than anticipated.

Reasons for the final saving of Rs. 0.73 lakh have not been intimated (December 1989).

(xii) Expenditure met out of Depreciation Reserve Fund-Government Presses-

The expenditure under this grant includes Rs. 23.53 lakhs transferred to the above Fund which is intended to provide a reserve to meet the cost of renewals and replacements of plants, machinery, type and metal in the Government Presses.

The Fund is credited with amounts calculated each year at certain rates on the book value of fixed assets and the interest accrued on the balance lying in the Fund. The actual expenditure out of the Fund is debited in the first instance to the grant. Subsequently, the expenditure is transferred to the Fund before the close of the accounts for the year.

No expenditure was incurred out of the Fund during the year.

The balance at the credit of the Fund at the end of March 1989 was Rs. 1,67,67 lakhs.

្រាប់ពេលស្រាស់ ក្នុំ ក្នុំ និងស្នំ ស្រាស់

An account of transactions of the Fund is included in statement no. 16 of the Finance Accounts 1988-89.

n en eggen et komitan i <sup>18</sup>a Rosså i de doskabetet et et eit et e.

#### Grant No. 6

# Grant No. 6—Elections

			•	
	Tota app	al grant/ ropriation	Actual expenditure	Excess+ Saving-
Revenue:		Rs.	Rs.	Rs.
Major heads:	·	•		
2015—Elections and				
2075—Miscellaneous General Services—	•	•		•
Voted—			•	
Original _ 1.65	5.32.000 T			•
Supplementary	5,32,000 }	,65,32,000	1,19,39,702	<b>—45,92,2</b> 98
Amount surrendered during the year	,	•		
Charged—				••
Origina!	15, <b>00</b> 0 ]			
Supplementary	·}	<i>15,000</i>	·· .	15 <b>,</b> 000
Amount surrendered during the year	, ,			
Notes and comments—	<b>,</b>			• •
(i) The entire charged provision remained	unutilised.			
(ii) Saving in the voted grant (partly set obelow) occurred mainly under:—	off by excess u	nder other 1	neads mentioned	in note (iii)
Head		otal . grant	Actual expenditure	Excess-+- Saving—
		'n	in lakhs of rupees	)
2015—Elections—			•	
103 —Preparation and Printing of Electoral rolls—	;	7 · ·	ı	
1.01—Electoral rolls—				
о .	72 -46	72 -46	43 ·56	<b>28 ·90</b>
Reasons for the final saving of Rs. 28.90 is	khs have not be	en intimated	l (December 198!	₹).
106—Charges for conduct of elections to State/Union Territory Le gislature—				
2.01—Election to State Legislature—		•	•	
0		5.00		

Reasons for the final saving of Rs. 2.30 lakhs have not been intimated (December 1989).

# Grant No. 6-concld.

105—Charges for conduct of elections to Parliament—	,	٠.	•	
3.01—Elections to Parliament—	,	•	•	
· O	5 00	5-00	3 · 10	<b>—1 ∙9</b> 0
Reasons for the final saving of Rs.	. 1.90 lakhs have not	been intimated	l (December 198	9).
2075—Miscellaneous General Services—	•		•	
800—Other expenditure— 4.01—Elections under the Sikh Gurdwara Act—		•		
0	30 -52	30 -52	2.46	<u></u> 28 •06
Reasons for the final saving of Re	s. 28.06 lakhs haye no	t been intimat	ted (December	1989).
(iii)- Excess occurred mainly under:				-
Head .		Total grant	· Actual expenditure	Excess+- Saving—
		(In l	akhs of rupees)	_
2015—Elections—	•			,
102—Electoral Officers—			,	
1.01—Electoral Officers—	•		ĸ	•
. 0	- 43·69	43 - 69	· 53 •99	+10.30
Reasons for the final excess of Rs.	10.30 lakhs have not	been intimated	l (December 19	<b>189).</b>
2075—Miscellaneous General Services—			•	,
800—Other expenditure—	•			• '
2.03 Judicial Commission under the Sikh Gurdwara-Act-		•		
o	153	1 -53	6 • 52	4·99
Reasons for the final excess of Re	s. 4. <b>9</b> 9 lakis have no	t been intima		-

#### Grant No. 7

# Grant No. 7-Excise and Taxation

		TEVETAN		
	,	Total grant/ appropriation	Actual expenditure	Excess-+ Saving
_		Rs.	Rs.	Rs.
Revenue :		•		
Major heads:			4	
2039—State Excise,		•		1
2040—Sales Tax and				
2045—Other Taxes and Duties on Commodities and Services				
Voted			ì	
Original	8,57,68,000 <b>)</b>		,	
Supplementary	2,46,89,000 j	11,04,57,000	9,41,73,930	<b>—1,62,83,</b> 070
Amount surrendered during the year				
Charged-				
Origina!	64,000			
Supplementary	6,30,000 }	6,94,000	<b>6,41,582</b> .	<i>—52,418</i>
Amount surrendered during the year				
Notes and comments-				••
(i) In view of the final saving of Rs. 2,46.89 lakhs obtained in March 1989	s. 1,62.83 lakhs in proved excessive	voted grant,	the supplement	ary grant of
(ii) Saving in voted provision (partly below) occurred mainly under the following	y set off by exces ng heads:—	s under other	heads mentione	d in note (iii)
Head		Total grant	Actual expenditure	Excess+ Saving—
		(In i	lakhs of rupees)	•
2040—Sales Tax—				
101—Collection Charges—				
1.01—District Establishment—			•	
° 0	4,49 .30		•	•
S	1,5808	6,02 ,68	5,20 .70	81 .98
R	<b>-4.7</b> 0			
The first of the same of the s	• • •			

Reduction in provision by Rs. 4.70 lakhs through reappropriation in March 1989 was due to non-fixation of payin the revised pay scales recommended by the Third Pay Commission (Rs. 6.50 lakhs), partly set off by excess due to clearance of pending bills (Rs. 1.80 lakhs).

Reasons for the final saving of Rs. 81.98 lakhs have not been intimated (December 1989).

Administration—	• • • •	',	•		
2.01—Direction and Administ	tration.				
0 3	. •	1,68 .71			•
s		50.79	2,24.20	1,78 .35	<b>45.85</b>
R		4.70			4
Augmentation of pro- clearance of pending bills.	vision by Rs. 4	.70 lakhs through r	eappropriation is	n March 1989 .	was due to
Reasons for the final	saving of Rs.	45.85 lakhs have n	ot been intimate	d (December 1	989).
2039-State Excise-	•		. 1 		
001—Direction and Administration—					
3.01—District Establishment		(11/1/21) A	•		
s	, ,, -,	<sup>13.</sup> 2,151.20 ]	2,50 .32	2,15.93	<u>-</u> 34 .39
Reasons for the final	eaving of Re	,	, at heen intimated	(December 1	080)
4.03—Excise Bureau—	outure of action		·	, (December 1	,,,,,
O	بمريميه	3 00 7			,
R	,	0.41	3.49	1 • 89	-1.60
Reasons for the fina	Il saving of Re		nt heen intimated	l (December	1080).
(iii) Excess occurred		•		(Desember )	19099.
Head	mainly blicer	, <del></del> _ , , , , , , , , , , , , , , , , , , ,	Total grant	Actual expenditure	Excess+ Saving-
•	٠.		- 1 of (In 1	akhs of rupees)	
2039-State Excise-	: 170			•	.14
001—Direction and Administ	ration—		•		,
02—Distilleries—	$\mu^{(i)}$				
<b>o</b> ( .	•	9∙03 ך			
S	•	1 -94	10 <b>·97</b>	12.85	+1 •88
Reasons for the fina	I excess of Rs.	1.88 lakhs have no	t been intimated	(December 1	989).
The state of the s	es, false	0.04	, ,	•	

# Grant No. 8

#### Grant No. 8-Finance

	Orani 1401 OT	. marice		
		Total grant/ appropriation Rs.		Excess Saving—
Revenue :		. 103.	1/2.	Rs.
Major heads:				
2047—Other Fiscal Services,			-	
2049—Interest Payments,		•		-
2052—Secretariat—General Services,				
2054—Treasury and Accounts Administration,	•			
2070—Other Administrative Services,				
2071—Pensions and other Retirement Benefits,				
2075—Miscellaneous General Services,		•	•	
2235—Social Security and Welfare and				
3451—Secretariat— Economic Services				
Voted				
Original	3,20,99,93,000	) 2 20 00 02 000	05 50 45 550	
Supplementary	,	۶3,20,99,93,000 ا	87,09,40,330 -	-2,33,30,46,450
Amount surrendered during the year (March 1989)	•			2,17,91,50,000
Charged				
Origina <b>!</b>	2,53,71,15,000	) } 2,53,71,15,000	2 10 20 90 205	24 50 25 705
Supplementary	,	)	2,19,20,09,293	<b></b> 54,50,25,705
Amount surrendered during the year (March 1989)				52,28,45,000
Capital:				
Major heads:				
6003—Internal Debt of the State Government,				
6004—Loans and Advances from the Central Government,		•		
7610—Loans to Government Servants, etc. and				ı
7615—Miscellaneous Loans				
Voted—				
Original	6,36,60,000	) } 8,23,60,000	<i>7 7</i> 2 81 502	,50,78,408
Supplementary	1,87,00,000	]	,,,2,01,072	1- 201101100

Grant No. 8-contd. Amount surrendered during the year Charged ... **Original** 13,24,43,25,000 3,08,98,75,390 -10,15,44,49,610 Supplementary Amount surrendered during the year (March 1989) . 8,13,29,82,000 Notes and comments-Rupces 2,17,91,50 lakhs were surrendered in March 1989; ultimate saving in voted grant was Rs. 2,33,30.46 lakhs. (ii) Saving (partly set off by excess under other heads as mentioned in note (iii) below) occurred mainly under the following heads :-Head Total Actual Excessgrant expenditure Saving\_\_ (In lakhs of rupees) 2070—Other Administrative Scrvices-800—Other expenditure— 1.04—Provision for final recommendation of Punjab Pay Commission-Lumpsum provision-The lumpsum provision of Rs. 1,45,67 lakhs was withdrawn through reappropriation in March 1989 as the expenditure on account of pay to Government employees was to be provided for under the concerned heads of account to which the pay of the Government employees was charged. 2.03—Lumpsum Provision for Additional Dearness Allowance-R The lumpsum provision of Rs. 77,95 lakhs was withdrawn through reappropriation in March 1989 as the expenditure on account of additional dearness allowance to Government employees was to be provided for under the concerned head of account to which the additional dearness allowance of the

3.02—Directorate of State Lotteries

3,91,69 3,91 .69 -63 .8Ò

Reasons for the final saving of Rs. 63.80 lakhs have not been intimated (December 1989).

2071—Pensions and other Retirement Benefits-

01-Civil-

105-Family Pensions-

4.01—Family Pensions-

O R 9.59.35 -3.16 .89

Reduction in provision by Rs. 22.27 lakhs through reappropriation in March 1989 was based on actual requirement. Reasons for the final saving of Rs. 3,16.89 lakhs have not been intimated (December 1989). 102-Commuted value of Pensions-5.01—Commuted value of Pensions— 0 7,97.82 R 7.25.20 **—72.62** Reduction in provision by Rs. 2,14.29 lakhs through reappropriation in March 1989 was based on actual requirement. Reasons for the final saving of Rs. 72.62 lakhs have not been intimated (December 1989). 101-Superannuation and Retirement Allowances-6.01—Pensions and other retirement benefits-0 50,88.10 47,40,09 R -3,48.01Augmentation of provision by Rs. 1,23.74 lakhs through reappropriation in March 1989 was due to grant of additional instalments of dearness allowance to the pensioners. . Reasons for the final saving of Rs. 3,48.01 lakhs have not been intimated (December 1989). 111—Pensions to Legislators— 7-01—Pensions to Legislators— O 7.76 3.04 R -4.72 Augmentation of provision by Rs. 2.34 lakhs through reappropriation in March 1989 was based on actual requirement. Reasons for the final saving of Rs. 4.72 lakhs have not been intimated (December 1989). 2047-Other Fiscal Services '03-Promotion of Small Savings-8.01—Direction— O 1,29.55 -99 .85 R Reduction in provision by Rs. 40.24 lakhs through reappropriation in March 1989 was mainly due acconomy measures (Rs. 41.53 lakhs), partly set off by excess due to grant of additional dearness allowance and revision of pay scales of Government Employees (Rs. 1.28 lakhs). Reasons for the final saving of Rs. 99.85 lakhs have not been intimated (December 1989). 2075—Miscellaneous

103—State Lotteries—
9.J1—Prizes—

General Services—

O 4,69.00 4,69.00 3,46.60 —1,22.40

Reasons for the final saving of Rs.	1,22.40 lakhs have	not been intin	nated (December	1989).
2235—Social Security and Welfare—	•			
60—Other Social Security and Welfare programmes—		· · ·		
110—Other Insurance Schemes—	,	ı		•
10.08—Ex-gratia payments to families of Ministers, Government Servants etc., dying in harness—				
0	3,50.00	3,50.00	3,42.74	<b>—7.26</b>
Reasons for the final saving of Rs.	7.26 lakhs have n	ot been intima	ted (December 1	989).
2052—Secretariat— General Services—	•			
092—Other Offices—		*		•
11.03—Directorate of Pensions and Welfare of Pensioners—			,	
0	12.38	. 11.35	10 .89	0.46
R	_1.03 }		10.03	0110
Reduction in provision by Rs. 1.0 due to (i) posts remaining vacant (Rs. 1 leads than anticipated (Rs. 0.30 lakh) and (iii) due to clearance of pending bills (Rs. 0.55 (iii) Excess occurred mainly unde	akn), (11) reduced economy measure lakh).	s (Rs. 0.28 l		
_			Actual E	xcess+
Head .		rant e		aving—
2071—Pensions and other Retirement Benefits—				
01—Civil—	•	•		
104—Gratuitics—				
1.01—Gratuities—				
o '	8,30.86	15,48 .11	9,60 .27	<i>5</i> ,87.84
R	ر 7,17.25	20,10112		·
Augmentation of provision by R based on actual requirement.	s. 7,17.25 lakhs t	htough reappr	opriation in Ma	irch 1989 wa
Reasons for the final saving of Rs	. 5,87.84 lakhs hav	e not been intin	nated (December	1989.).
2054—Treasury and Accounts Administration—		•		
097—Treasury Establishment—	•		-	
2.01—Treasury Establishment—				
Q	1,90.94	1,90 .94	2,30.04	+39.10

098-Local Fund Audit-				
3.01-Local Fund Audit-				
0	1,36.50	1,36.50	1,67.35	+30.85
095—Directorate of Accounts and Treasuries—				
4.01—Treasury and Accounts Organisation—				
0	70.06	70.06	84.61	+14.55
Reasons for the final excess in the (December 1989).	e above three cases	(serial nos. 2 to	4) have not be	en intimated
2047—Other Fiscal Services—	•			
103-Promotion of Small Savings-				
5.02—District Administration—		•		
0	ر 1 .98	2 50	4.00	. 2.40
R	0.60	2.58	4 .98	+2.40
Augmentation of provision by R revision ol pay scales and grant of add	s. 0.60 lakh throug itional dearness all	th reappropriation	n in March 198 nment employe	39 was due to es.
Reasons for the final excess of	Rs. 2.40 lakhs have	not been intima	ated (December	1989).
2052—Secretariat—General Services				
092—Other Offices—				
6.04—Directorate of Staff Inspection Units—				
o	17 <i>-7</i> 0 \	20 · 78	19 -08	—1 ·70
R	3.08 ∫	20.76	13-00	
Augmentation of provision by Rerevision of pay scales (Rs. 3.20 lakhs) and ment (Rs. 0.85 lakh), partly set off by s	additional funds t	provided for the p	payment of medi	39 was due to cal reimburse
Reasons for the final saving of	Rs. 1.70 lakhs hav	e not been inti	nated (Decembe	r 1989).
3451—Secretariat—Economic Services—				
092-Other Offices-				
7.01—Directorate of Financial Resources and Economic Intelligen	nce—			
0	9.90 ک	11 <b>·24</b>	11 -03	<b>.</b> _0-21
R	ر 34-1	<del>-</del>		
		4 9-4	:	180 was main!

Augmentation of provision by Rs. 1.34 lakhs through reappropriation in March 1989 was mainly due to revision of pay scales of Government employees,

Charged-

(iv) Rupees 52,28.45 lakhs were surrendered in March 1989; ultimate saving was Rs. 34,50.26 lakhs.

(v) Saving (partly set off by excess under other heads as mentioned in note (vii and viii) occurred mainly under the following heads:—

Head

Total appropriation

Actual . expenditure

Excess +Saving ---

(In lakhs of rupees)

2049-Interest Payments-

01-Interest on Internal Debt-

200-Interest on Other Internal Debts-

1.01—Interest on temporary loans obtained from the State Bank of India and other Banks for purchase of Foodgrains—

0

*45,60 ⋅00* 

R

-45,60·00

Withdrawal of entire provision through reappropriation in March 1989 was based on actual requirement.

2.02—Interest on Ways and Means
Advances and over drafts/short full
from Reserve Bank of India—

U

4,48 · 20

i,30 -82

19 - 43

*—1,11∙3*9

Reduction in provision by Rs. 3,17.38 lakhs through reappropriation in March 1989 was based on actual requirement.

Reasons for the final saving of Rs. 1,11.39 lakhs have not been intimated (December 1989).

101-Interest on Market Loans-

3.01-Interest on Market Loans-

n

21,92-21

21,92.21

19,18 -22

-2,73·99

Reasons for the final saving of Rs. 2,73.99 lakhs have not been intimated (December 1989).

04—Interest on Loans and Advances from Central Government—

101—Interest on Loans for State/Union Territory Plan Schemes—

4.02—Other Loans—

0

3,65 .76 } { -2,40 92 1

1,24 .84

1,24, .84

Reduction in provision by Rs. 2,40.92 lakhs through reappropriation in March 1989 was based on actual requirement.

· 104-Interest on Loans for Non-Plan Schemes-5.03—Purchase of Fertilizers— 0 71.91 R Reduction in provision by Rs. 1,29.69 lakhs through reappropriation in March 1989 was based on actual requirement. 60-Interest on Other Obligations-101- Interest on Deposits-6.01—Deposits of Government Corporations and Companies-0 72.50 +6.06 R Reduction in provision by Rs. 1,33.76 lakhs through reappropriation in March 1989 was based on actual requirement. 7.02-Deposits of Local Funds 0 +1.75 R Reduction in provision by Rs. 46.30 lakhs through reappropriation in March 1989 was based on actual requirement. Reasons for the final excess in the above two cases (serial nos. 6 and 7) have not been intimated (December 1989). 8.03-Miscellaneous Deposits-0 R Withdrawal of entire provision through reappropriation in March 1989 was based on actual requirement, 04:-Interest on Loans and Advances from Central Government-106-Interest on Ways and Means Advances-9.01-Interest on Ways and Means Advances-0 59 .00 59.00 55 .27 -3:73 Reasons for the final saving of Rs. 3.73 lakhs have not been intimated (December 1989). 01-Interest on Internal Debt— 200-Interest on Other Internal Debts-10.07-Loans from National Co-operative Development and Warehousing Corporation-0

R

3.49.05

-30 .95

Augmentation of provision by on actual requirement.	Rs. 30 lakhs	through reappro	priation in Marc	h 1989 was based
Reasons for the final saving of	Rs. 30.95 la	akhs have not be	en intimated (Dec	ember 1989).
04—Interest on Loans and Advances from Central Governm	ent			
102—Interest on Loans for Central Plan Scheme—				
11.01—Fisheries— Inland Fisheries—				
0	0 .63	)		
R	0 .83	1.46	0 .52	0 .94
Augmentation of provision by actual requirement.	Rs. 0.83 lakt	through reappro	priation in March	1989 was based on
Reasons for the final saving	of Rs. 0.94 1	akh have not be	en intimated (Dec	ember 1989).
(vi) An instance where the ent	ire charged	provision remain	ned unutilised is	given below:
Head		Total appropriation	Actual expenditure	Excess+ Saving—
		. (In lakh	s of rupees)	_
2071—Pension and other Retirement Benefits—			• •	
01—Civil—	•			•
101—Superannuation and Retirement Allowances—		•		
1.01—Pensions and other retirement benefits—				
. 0	5 .00	.· 5 .00		<del></del> 5 .00
Entire provision of Rs. 5 lakha (December 1989).	s remáined 1	ınutilised, reason	ns for which have	-
(vii) Excess occurred mainly t	under :			
Head		Total appropriation	Actual expenditure	Excess+ Saving—
		(In	lakhs of rupees	
2049—Interest Payments—		·	-	•
04—Interest on Loans and Advances fr Central Government—	om			
104—Interest on Loans for Non- Plan Schemes—			q	
1.02—Share of Small Savings, Collections —		•		•
<b>o</b> ·	45,02 .60	j	•	
, <b>R</b> .	9,95 .28	} 54,97 .88	54,97 .88	• •

Augmentation of provision by Rs. 9,95.28 lakks through reappropriation in March 1989 was based on actual requirement.

03—Interest on Small Savings, Provident Funds etc.—

104—Interest on State Provident Funds—

2.01—Interest on General Provident Fund—

Reduction in provision by Rs. 14,43.70 lakhs through reappropriation in March 1989 was based on actual requirement.

Reasons for the final excess of Rs. 21,67.21 lakhs have not been intimated (December 1989).

04—Interest on Loans and Advances from Central Government—

101—Interest on Loans for State/Union Territory Plan Schemes.

3.01—Interest on Block Loans—

Augmentation of provision by Rs. 3,55:14 lakhs through reappropriation in March 1989 was based on actual requirement.

01—Interest on Internal Debt—

200—Interest on Other Internal Debts—

4.04—Loans from Life Insurance Corporation of India—

C 1,71.66 2,03.49 2,03.49 .

Augmentation of provision by Rs. 31.83 lakhs through reappropriation in March 1989 was based on actual requirement.

5.03—l.oans from the
National Agricultural
Credit (long term
operation) Fund of
Reserve Bank of
India—

Augmentation of provision by Rs. 9 63 lakhs through reappropriation in March 1989 was based on actual requirement. 04-Interest on Loans and Advances from Central ' Government-103—Interest on Loans for Centrally Sponsored Plan Schemes-6.04-Roads and Bridges-(Roads of Inter-State Importance) 0 21 .29  $R_{\perp}$ Augmentation of provision by Rs. 9.25 lakhs through reappropriation in March 1989 was based on actual requirement. ·7·07—Integrated Development Programme-19.35 +-0 ∙18 Augmentation of provision by Rs. 7.24 lakhs through reappropriation in March 1989 based on actual requirement. 05-Interest on Reserve Funds-101-Interest on Depreciation Renewal Reserve funds-8 03—Depreciation Reserve Fund-(Government Press) 0 10.91 17.91 17.98 -+0-07 7-00 Augmentation of provision by Rs. 7 lakhs through reappropriation in March 1989 was based on actual requirement. Reasons for the final excess in the above cases (serial nos. 7 10 &) have not been intimated (December 03-Interest: on Small Savings, Provident Funds etc.— 104-Interest on State Provident Funds-9-05—Interest on All India Service Provident Fund-

25.00

24 :13

-0 (87

Augmentation of provision by Rs on actual requirement.	s. 6.66 lakhs through r	eappropriation	in March 1989	was based
Reasons for the final saving of Rs.	. 0·87Jakh have not be	en intimated (1	December 1989	).
04—Interest on Loans and Advances from Central Government—		,	•	
103—Interest on Loans for Centrally Sponsored Plan Schemes—			.•	
10.03—Soil and Water Conservation—				
Conservation Schemes-			•	
o	. 8.99ๅ		45.55	
· R	4.36	13 .35	13.35	••
Augmentation of provision by Rs. actual requirement.	4.36 lakhs through rea	ppropriation in	March, 1989 wa	as based on
104—Interest on Loans for Non-Plan Schemes—	1			
11.06—Modernisation of Police Forces—	•	-	·	•
o	7.23	10.46	10.45	<b>0</b> .01
R .	· 3 .23	10 .46	10 .45	0.01
Augmentation of provision by Rs on actual requirement.	s. 3.23 lakhs through r	eappropriation	in March 1989	was based
103—Interest on Loans for Centrally Sponsored Plan Schemes—		•		
12.06—Village and Small Industries—				1
Other Loans-				
District Industries Centres—			•	•
0	2.99)			4

Augmentation of provision by Rs. 1.67 lakhs through reappropriation in March 1989 was based on actual requirement.

4.66

. 4.66

01-Interest on Internal Debt-

R

305—Management of Debt—

13.01—Management of Debt—

Augmentation of provision by long actual requirement.	Rs. 1 .49 la	khs through 1	reappropriation i	n March 1989	9 was based
14.02—Expenditure connected with the issue of New loans—	• !				
<i>o</i> '	٠.		**		•
	İ	ر 1 ،08	' 1.66	2.24	. 0. 60
R		0 .58∫	1.00	2.24	+0.58
Augmentation of provision by I actual requirement.	₹s. 0 .58 lak	h through rea	ppropriation in	March <sub>,</sub> 1989 w	as based on
Persons for the final array of	D . V 401	•	•		1
Reasons for the final excess of	Rs. 0.58 la	klı have not t	een intimated (D	ecember 1989	)).
04—Interest on Loans and Advances from Central Government—					•
	!				
102—Interest on Loans for Central Plan Schemes—				:	
15.02—Renovation and Modernisation of Thermal Power Stations—		,	•		•
,					•
<i>o</i> `	•	<i>20 · 30</i>	<i>20 . 30</i> `	21 .13	+0 .83
Reasons for the final excess of 1	Rs. 0.83 la!	kh have not b	cen intimated (D	ecember 1080	מ
103—Interest on Loans			<b>(2</b>	000111001 1703	, , , , , , , , , , , , , , , , , , ,
for Centrally Sponsored Plan Schemes—	!				
16.01—Co-operation—	i	- 1	•		
Credit Co-operatives—	• !				r
Strengthening of Agriculture Credit Stabilisation Fund—	•				•
. <b>0</b>	•	1.77	,		
R		0 .69	2 .46	2 .46	••
Augmentation of provision by R on actual requirement.	ks. 0 .69 lak	h through re	appropriation in	March 1989	was based
17.05—Village and Small . Industries—	}				•
Handloom Industries—		•			
Ò	i		•		
	ı	3.70	4 44	, . , .	<b>.</b>
R	•	0 .74 }	7 .44	4 .42	0.02
Augmentation of provision by R on actual requirement.	s. 0 .74 lak	h through re	appropriation in	March 1989	was based

		-		
05—Interest on Reserve Funds—				
101—Interest on Depreciation Renewal Reserve Funds—				. `
18.02—Depreciation Reserve Fund— (Motor Transport)		•		
0	<i>74 -09</i> )		•	•
R	—11 .18}	62 .91	74 .72	+11.81
Reduction in provision by Rs. on actual requirement.	11.18 lakhs throug	h reappropriati	on in March 19	89 was based
Reasons for the final excess of l	Rs. 11.81 lakhs hav	e n'ot been intim	ated (December	1989).
04—Interest on Loans and Advances from Central Government—	•		,	, ,
104—Interest on Loans for Non-Plan Schemes—				
19.04—House Building Advances—				
o	2 .87			
R	`. 0.53}	<i>3 .40</i> ·	<i>3 .40</i>	• •
Augmentation of provision by I on actual requirement.	Rs. 0.53 lakh throu	gh reappropriat	ion in March 19	89 was based
(viii) Instances where expenditu	re was incurred with	out provision o	f funds are givêr	below:
Head		Total appropriation	Actual	Excess Saving
2049—Interest Payments—			-	Javing.
01—Interest on Internal Debt—		(III 18	khs of rupees)	
200—Interest on Other Internal Debt—	J.	•		٠.
1.09—Interest on Shortfull and over drafts—			•	
o	••	, ···	16 .93	+ 16 .93
05-Interest on Reserve Funds-				
2.105—Interest on General and other Reserve Funds—			•	
Motor Transport Reserve				
(D.R.F.)			-	. 0. 0
<i>o</i>	••	••	0 .97	+0.9
Reasons for not covering the ex 2) have not been intimated (December	rpenditure by provisi 1989).	on in the above	two cases (seria	ilnos. 1 an

Capital:			^
(ix) In view of the final saving Rs. 1,87 lakhs obtained in March 1989		voted grant, th	e supplementary grant of
(x) Saving (partly set off by ex mainly under:—	čess under other heads	mentioned in a	note (xii) below) occurred
Head			ctual Excess+ enditure Saving—
;		(In lakh	s of rupees)
7610—Loans to Government Servants etc.—	•	(III IAAU	, or rupecs)
1.202—Advances for purchase of Motor Conveyances—	•		
O S	2,40.00 65.00	· 3,05 .00	2,69.87 —35.13
Reasons for the final saving of	Rs. 35.13 lakhs have	not been intimat	cd (December 1989).
2.203—Advances for purchase of other conveyances—			
O.	1.00	00. 1	0.07 —0.93
Reasons for the final saving of	Rs: 0.93 lakh have not	been intimated	(December 1989)
(xi) An instance where the ent	Hire provision remained	unutilised is give	en below:— '.
Head	i To , gra		ctual Excess+ penditure Saving-
7615—Miscellaneous Loans—	, .	(In lakhş d	of rupees)
200—Miscellaneous loans—	' ''	-	•
1.02—Loans to M.L.A's./M.L.C's for purchase of Motor Conveyances—	1	•	
. 0	21.00	21 .00	—21.00
Entire provision of Rs. 21 lakhs which have not been intimated (Dec	ëmber 1989). :	ut no amount wa	s surrendered, reasons for
(xii) Excess occurred under :-	- -		•
Head	1		ctual Excess-1- enditure Saving—
7610—Loans to Government Servants etc.—	· •	. (In lakh	s of rupees)
1.201—House Building Advances—			,
0	3,59.00	4,81 .00	4,87.29 +6.29
S	1,22.00 )	•	•

Reasons fo	r the final excess of	Rs. 6.29 lakhs hav	e not been intima	ited (December	1989).
7615—Miscellaneou	s Loans—				
200—Miscellaneous	loans				
2.01—Loans to M.I for constru	.A's./M.L.C's. ection of Houses—	`	1		
o		••	·	, 0.58	+0.58
Reasons fo	r incurring expenditu	re without provisi	on of funds have	not been intima	ted (December
Charged—		-			
(xiii) Surr 1989; the saving t	ender of surplus fun ultimately was Rs.	ds to the extent of 10,15,44.50 lakhs.	Rs. 8,13,29.8	2 lakhs was m	ade in March
(xiv) Savi mainly under :—	ng (partly set off by	excess under other	heads mentioned	d in note (xv) (b	elow) occurred
Head		, -	Total appropriation	Actual expenditure	Excess+ Saving—
1			(1)	n lakhs of rupe	es)
6003—Internal debt Governmen			·	•	•
107—Loans from the India and o	e State Bank of other Banks—	,			ι
1.01—Loans from St `India—	ale Bank of		,		
0	,	6,00,00 .00 ]			
R		<i>−6,00,00 .00</i> }		• • •	••
requirement.	of entire provision	through reapprop	riation in Marc	h 1989 was bas	ed on actual
2.110—Ways and Me from the Re India—	serve Bank of	•			
0		5,00,00 .00		-	
,R	•	1,40,00 .00 }	3,60,00 .00	1,59,70 .63	-2,00,29 .37
	n provision by Rs. 1,	,40,00 lakhs throu	gh reappropriatio	on in March 19	89 was based
Reasons for	the final saving of R	s. 2,00,29 .37 lakh	s have not been i	ntimated (Decer	nber 1989).
3.108—Loans from N Co-operative Corporation	e Development	·		•	•
.0		3,30.00	3,30 .00	3,22 .92	<b>7 .08</b>
Reasons for	the final saving of R	s. 7.08 lakhs have	not been intima	ted (December	1989).

6004—Loans and Advances from the Central Government-01-Non-Plan Loans-800—Other Loans— 4.03—Loans for Agriculture Manure # and Fertilizers-0 23.97.00 23.97.00 RF Reduction in provision by Rs. 43,23 lakhs through reappropriation in March 1989 was based on actual requirement. 06—Ways and Means Advances—Y 5.800—Other Ways and Means Advance— 0 1,05 .13 - 1,00 .01 R 5 Reduction in provision by Rs. 33,24.87 lakhs through reappropriation in March 1989 was based on actual requirement. Reasons for the final saving of Rs. 1,00.01 lakhs have not been intimated (December 1989). 02-Loans for State/Union Territory Plan Schemes-6.102—Loans and Advances—Plan Assistance for relief on account of Natural Calamities-0 : 93.43 93.43 R Reduction in provision by Rs. 1,73.87 lakhs through reappropriation in March 1989 was based on actual requirement. (xv) Excess occurred mainly under the following heads:-Total Excess-Actual Head appropriation expenditure Saying-(In lakhs of rupees) 6004-Loans and Advances from the Central Government— 02—Loans for State/Union Territory Plan Schemes— 1.101—Block Loans **o** .

R 🕏

Augmentation of provision by Rs. based on actual requirement.	. 3,97.27 lakhs	through reappro	priation in Marc	h 1989 was
04—Loans for Centrally Sponsored Plan Schemes—				
800—Other Loans—				
2.02—Loans for Roads of Inter-State Importance—	•			
o · .	. 6.80 J	10 .80	10 .80	
R	4.00 }	10 .00	10.00	••
Augmentation of provision by Rs. actual requirement.	4 lakhs through	reappropriation	n March 1989 w	as based on
3.05—Loans for Soil and Water Conservation Schemes—_			•	
o	8 .63 }	11 .77	11 .77	
R ,	3 .14 }	11.77	11.77	• •
Augmentation of provision by Rs. actual requirement.	3.14 lakhs throug	h reappropriation	in March 1989.w	as based on
4.04—Loans for District Industries  Centre—  Village and Small Industries—				
o	3 .50	5 <b>.</b> 15	<i>5 .15</i>	
<i>R</i>	1.65	J .1J	رړ. ر	••
Augmentation of provision by Rs. on actual requirement.	1.65 lakhs throu	igh reappropriati	on in March 198	9 was based
01-Non-Plan Loans-				
800—Other Loans—				
5.01—Loans for Modernisation of Police Forces—		. •		
<b>o</b> : '	4.19	5 .42	5 · 42	••
R	1.23	J •72	J 72	••
Augmentation of provision by Rs on actual requirement.	. 1.23 lakhs thro	ugh reappropriati	on in March 198	9 was based
04—Loans for Centrally Sponsored Plan Schemes—				
800—Other Loans—			-	
6.03—Loans for Handloom Industries—	•			
o	6.73 2	7.53	7.53	••
R	0.80 ∫	. 100		•••

Augmentation of provision by Rs. 0.80 lakh through reappropriation in March 1989 was based on actual requirement.

01-Non-Plan Loans-

201-House Building Advances-

7.01—Loans for House Building to officers of all India Services—

0

R

4.61

5 .18

5 .18

Augmentation of provision by Rs. 0.57 lakh through reappropriation in March 1989 was based on actual requirement.

6003—Internal debt of the State Government—

8.101-Market Loans-

0

7,51.42 ) } | 83.03 |

8,34.45

7,56 .31

—78 .*14* 

Augmentation of provision by Rs. 83.03 lakhs through reappropriation in March 1989 was based on actual requirement.

Reasons for the final saving of Rs. 78.17 lakhs have not been intimated (December 1989).

(xvi) Government has constituted a Sinking Fund for loans raised by it in the open market. This Fund consists of two components i.e. Sinking Fund (Depreciation) and Sinking Fund (Amortisation). This Fund is created by contributions from Revenue under the major head '2048—Appropriation for reduction or avoidance of debt'. During the year 1988-89, no contributions were made.

The balance at the credit of these Funds on 31st March 1989 were as shown below :-

(In lakhs of rupees)

Depreciation Fund

Nil

Sinking Fund

1,42,30

For details please see Annexure to statement no. 19 of Finance Accounts 1988-89.

# Grant No. 9

	Giant 140'	,		
Gran	t No. 9—Fööd and	Supplies	, '	,
•		Total grant/ appropriation	Actual expenditure	Excess+ Saving—
Revenue:	·	· Rs.	Rs.	· Rs.
Major head:			. '	
3456—Civil Supplies—				
Original	2 12 21 000 2			
Supplementary .	3,12,31,000	3,12,31,000	2,78,20,261	-34,10,739
Amount surrendered during the year (March 1989)	,			, 33,000
Capital:				
Major heads:	1	•	4	
4408—Capital Outlay on food Storage and Warehousing and			1	
6408-Loans for food Storage and Warehousing	•			
Voted-				
Original	5,15,44,26,000 ך	- 1- 11 0- 000 1	04 40 44 141	2 20 25 (0 920
Supplementary	}	5,15,44,26,000 1	94,68,56,171	-3,20,75,69,829
Amount surrendered during the year (March 1989)	•			3,10,37,29,000
Charged—		•		
Original	1,80,000 }	1 <b>,80,0</b> 00	2,310	<b>—1,77,690</b>
Supplementary	∫.	1,60,000	2,510	1,(1,050
Amount surrendered during the year				••
Notes and comments—				
Revenue:		_		
(i) Surrender of surplus funds to saving ultimately was Rs. 34.11 lakhs.	o the extent of l	Rs. 0.33 lakh w	as made in M	arch 1989, the
(ii) Saving (partly set off by excunder the following heads:	ess under the head	l mentioned in n	ote (iii) below)	occurred mainly
Head		Total grant	Actual expenditure	Excess-+ Saving
3456—Civil Supplies		Ģ	In lakhs of rupe	ees)
001—Direction and Administration—		•		•
1,02—District Establishment—				•
ο ·	2,80.31 ]		,	An 61
R	9.60	2,89. 91	2,61.00	28.91

Augmentation of provision by Rs. 9 due to revision of pay scales and grant of ac	9-60 lakhs throu iditional dearnes	gh reappropris	ation in March	1989 was mainl
Reasons for the final saving of Rs.				
196—Assistance to Consumers' Co- operatives in Urban Areas—			, ,	
2.02—Supply of basic necessities at subsidised rates—	į		•	-
o '	15 00 J		٠. ٠.	
R ·,	—14 00 }	1.00	••	<u>-1·0</u>
Reduction in provision by Rs. 14 lair regularisation of scheme Supply of basic nec	khs through reasessities at subsid	ppropriation is	n March 1989 w	as due to non
Reasons for the final saving of Rs.	•		i (December ig	89).
(iii) Excess occurred mainly under			•	,
Head		Total grant	Actual expenditure	Excess-
1	j;	_ (	In lakhs of ruped	esi)
456—Civil Supplies—	; ;	•	•	•
01—Direction and Administration—	•		•	•
.01—Direction—	· - ·	•		
o	16.00 )	•		1
. R	4.07	20-07	17: 20	-2.87
Augmentation of provision by Rs. 4 ue to revision of pay scales and grant of	07 1-1-1- 21	reappropriati ness allowance	on in March 19 to Governmen	89 was mainly t employees
Reasons for the final saving of Rs. 2	2.87 lakhs have r	ot been intim	ated (December	· 1989)_
apital:			(= 135 <u>—</u> 36,	1303)1
Voted—	ļ			
(iv) Surrender of surplus funds in the March 1989, the saving utlimately was	e voted grant to t Rs: 3,20,75.70 1	the extent of akhs.	Rs. 3,10,37,29	lakhs was mad
(v) Saving occurred under :	•	•. •		
Head	Tota gran		Actual expenditure	Excess + 1 Saving
08—Capital Outlay on food Storage and Warehousing—	, ,		khs of rupees)	
— Food—	1	•		
101—Procurement and Supply—	; !			
O \ 5,15,4	4.26	<b>.</b>	•	
R		0,06.97	1,49,68.56	10.38.41

Reduction in provision by Rs. 3,55,37.29 lakhs through reappropriation in March 1989 was mainly due to lesser procurement of wheat on account of damage to standing crops due to excessive rains and purchase of lesser quantity of paddy than anticipated as the major portion of paddy had been purchased by the traders at a rate higher than the support price (Rs. 3,56,39.30 lakhs), partly set off by excess mainly due to (i) revision of pay scales and grant of additional dearness allowance to Government employees (Rs. 86.27 lakhs), (ii) clearance of pending bills (Rs. 13.50 lakhs) and (iii) supply of uniforms to class-IV employees (Rs. 1.57 lakhs).

Reasons for the final saving of Rs. 10,38.41 lakhs have not been intimated (December 1989).

6408-Loans for Food Storage and Warehousing-

01-Food-

190-Loans to public sector and other undertakings-

2.01—Loans to Punjab State Civil Supplies Corporation for procurement and supply of essential commodities—

R. 45,00.00 45,00.00 45,00.00

There was no original budget provision. Funds were provided through reappropriation in March 1989 due to post-budget decision of the Government to grant loan to the Punjab State Civil Supplies Corporation to enable it to repay the loan taken from the State Bank of India.

(vi) Foodgrains Reserve Fund.—The Fund is intended to meet the cost of construction of storage godowns for proper and scientific storage of foodgrains. The Fund was fed by a storage surcharge levied at the rate of Rs. 2 per quintal on exports of broken rice and the receipt of that surcharge were credited under head "0435—Other Agricultural Programmes, Other Receipts, Cess on account of foodgrains exported outside the State". At the close of the year an amount equal to receipts appearing under the above head was transferred to the Fund by per contra debit to "Transfer to Reserve Fund' under the major head "2408—Food Storage and Warehousing". No levies have been credited since 1978-79 to the Fund as the Government of India lifted restrictions on the movement of rice outside the Northern Rice Zone on 1st October 1977.

No amount was debited to the Fund during 1988-89. The balance at the credit of the fund as on 31st March 1989 was Rs. 39.75 lakhs.

An account of transactions relating to the Fund is included in the statement no. 16 of the Finance Accounts 1988-89.

(vii) Excessive provision of Funds leading to large saving occurred in the voted grant both under Revenue and Capital during the years from 1982-83 to 1987-88 also, as detailed below:—

Year ·	Total grant	Actual expenditure	Saving	Precentage of Saving (rounded)
		(In lakhs	of rupees)	(Tourided)
1982—83			•	
Revenue Capital	5,88. 02 3,45,62. 61	2,44. 53 3,31,83. 99	3,43.49 13,78-62	58 4
1983-84				
Revenue Capital	4,25. 12 3,74,60. 70	1,81.73 3,13,18.03	2,43.39 61,42.67	57 16
1984-85				
Revenue Capital	1,78. 66 4,36,14. 20	1,73. 55 4,11,29. 21	5. 11 24,84-99	3 6

# Grant No. 9-concld.

Year		Total grant	Actual expenditure	· Saving	Percentage of saving (rounded)
1985-86— .		<b>1</b> '!'	(In lakhs of r	upres)	
Revenue Capital		2,02. 60 5,92,23. 28	1,93.45 5,73,06.09	. 9. 15 19,17. 19	. 5 . 3
1986-87—	•	i	1		
Revenue Capital		2,54. 63 6,29,97. 20	1,78.36 3,65,43.03	76. 27 2,64,54. 17	30 42
1987-88—		· i <sup>i</sup>		_	•
Revenue Capital	٠,	2,74.91 6,70,77.02	2,35· 26 4,10,91· 22	39: 65 2,59,85: 80	Ì4 39
Charged		1 .			
(viii) Saving occurred un	der :— ·		•		
, Head		Total appropriation	Actual expenditure		Excess + Saving—
1		i	(In lakhs of	rupees)	
4408—Capital Outlay on f Warehousing—	ood Storag	e and		. •	
01—Food		·	<b>′</b> .		. '
1.101—Procurement and St	apply—	• • :	•		•
0	1.80	1.80	0.02	•	<i>1.78</i>

Reasons for the final saving of Rs. 1.78 lakhs have not been intimated (December 1989).

Grant No. 10—General Administration Total grant/ Actual. Excess-+ expenditure appropriation Saving -Rs. Rs. Rs. Revenue: Major heads: 2011—Parliament/State/Union Territory Legislatures, 2012—President, Vice-President/Governor, Administrator of Union Territories. 2013-Council of Ministers, 2052—Secretariat—General Services, 2070-Other Administrative Services. 2075—Miscellaneous General Services. 2235—Social Security and Welfare: 2251-Secretariat-Social Services and 3451—Secretariat—Economic Services Voted---Original 13,27,00,000 16,33,72,000 13,89,07,815 3,06,72,000 Supplementary Amount surrendered during the year Charged--**Original** 1,10,16,040 9,22,960 Supplementary Amount surrendered during the year Notes and comments -(i) In view of the final saving of Rs. 2,44.64 lakhs in voted grant, the supplementary grant of Rs. 3,06.72 lakhs obtained in March 1989 proved excessive. (ii) In the case of charged appropriation also the supplementary grant of Rs. 72.25 lakhs obtained in March 1989 proved excessive as there was a final saving of Rs. 9.23 lakhs. (iii) Saving in the voted grant (partly counterbalanced by excess under other heads as mentioned in note (iv) below) occurred under the following heads:-Total Actual. Excess+ Head Savinggrant expenditure (In lakhs of rupees) 2011—Parliament/State/Union Territory Legislatures-02-State/Union Territory Legislatures-101—Legislative Assembly— 1.01-Legislative Assembly-1,08.40

-86,36

22 .04

18.75

0

ĸ

Reduction in provision by Rs. 86.36 lakhs through reappropriation in March 1989 was due to dissolution of Punjab Vidhan Sabha.

Reasons for the final saving of Rs. 3.29 lakhs have not been intimated (December 1989).

2.02—Discretionery Grants by the Presiding Officers—

0

R

4 .65

4.19

2.34

**—1 .85** 

Reasons for the final saving of Rs. 1.85 lakhs have not been intimated (December 1989).

2235—Social Security and Welfare—

60—Other Social Security and Welfare programmes—

110-Other Insurance Schemes-

3.12—Contribution to the National Workers Relief Fund—

O S P 1,50.00 53.81 2.54

£2,06.35

№1,45.99

--60.36

Augmentation of provision by Rs. 2.54 lakhs through reappropriation in March 1989 was due to increase in the rate of pension of the freedom fighters.

Reasons for the final saving of Rs. 60.36 lakhs have not been intimated (December 1989).

2052—Secretariat—General Services—

090-Secretariat-

4.01—General Services—Secretariat—

O S 5,37.19 1,85.23 31.42

7,53 .84

<u>[</u> 6,66 .79

**—87.05** 

Augmentation of provision by Rs. 31.42 lakhs through reappropriation in March 1989 was mainly due to clearance of pending bills (57.39 lakhs), partly set off by saving due to non-drawal'of arrears of pay in the revised pay scales recommended by Pay Commission (Rs. 26 lakhs).

Reasons for the final saving of Rs. 87.05 lakhs have not been intimated (December 1989).

2013-Council of Ministers-

800—Other Expenditure—

5.02—Miscellaneous—

O R

45<sub>1</sub>.71 —13<sup>1</sup>.21

32.50

4.81

**--27.69** 

Reduction in provision by Rs. 13.21 lakks through reappropriation in March 1989 was due to President's Rule in the State.

Reasons for the final saving of Rs. 27.69 lakhs have not been intimated (December 1989).

		_		
6.104—Entertainment and Hospitality	,		<del>-,</del>	
Expenses— O	12 .00 ๅ		•	•
R	_12.00 }	••		6.9
Surrender of the entire provision due to President's Rule in the State.	n of Rs. 12 lakhs the	ough reappropr	iation in Mar	ch 1989 was
7.108—Tour Expenses—				
0	10.00 γ			
R	<b>9.90</b> }	0.10	0 .09	0.01
Reduction in provision by Rs. President's Rule in the State.	9.90 lakhs through re	eappropriation i	n March 1989	was due to
101— Salary of Ministers and Deputy Ministers—		•		
8.01—Salary of Ministers and Deputy Ministers—.				
0	7 9.60	2.20	0.00	4 10
R	6.40	3 .20	, 0.02	3 .18
Reduction in provision by Rs. President's Rule in the State.	6.40 lakhs through r	eappropriation i	in March 1989	was due to
Reasons for the final saving of l	Rs. 3.18 laklıs have no	t been intimated	(December 198	39).
105-Discretionary grant by Ministers-	<b>-</b>	•	•	
9.02—Petty Discretionary grants—			•	
0	ر 5.30			
R	<b>5.30</b> }	• •	••	• •
Surrender of the entire provision to President's Rule in the State.	n of Rs. 5.30 lakhs thro	ough reappropri	ation in March	1989 was due
2251—Secretariat—Social Services—				
090—Secretariat—	••			
10.01—Secretariat—Social Services—				
0	1 <b>,3</b> 9.43 7			
S	' 51.07 }	2,00 .08	1,73.38	26 .70

Augmentation of provision by Rs. 9.58 lakhs through reappropriation in March 1989 was due to clearance of pending bills.

9.58

S

R

1,73.38

2,00.08

Reasons for the final saving of Rs. 26.70 lakhs have not been intimated (December 1989).

			·	
2075—Miscellaneous General Services—	1			
101—Pension in lieu of resumed Jagirs, Lands. territories etc.—	, ,			
11.01—Allowances to members of families of former Rulers—	·:'			
0	6.53	6.	53 2.9	95 —3,5
Reasons for the final saving of Rs.	3.58 lakhs hav	e not been in	timated (Decemi	nar (086)
800—Other expenditure—		•	(2000211	
12.04—Grant and contributions to various organisations—	- , 	•	•	
o · · · ·	. 0.60 )		•	
R	5.09	<sub>.</sub> 5.	69	_5.6
Augmentation of provision by Rs. mainly for providing grant-in-aid to Rajast	Man Coactuille	are put 110 '	expenditure was	incurred.
Reasons for the non-utilisation of	the entire prov	ision have no	t been intimated	December 1090
3451—Secretariat—Economic Services—				(2004mb), 1362
090—Secretariat—	: <del>-</del>			•
13.01—Secretariat—Economic Services—	1 1 10	.,		•
o	\$4.65 )		•	
. , <b>š</b>	5.54	61 .6	56 .4	6 <u>—</u> 5.23
R	1.50		,	· —J.2;
Augmentation of provision by Rs. 1 to payment of arrears on account of revision Government employees (Rs 2.24 laklis), pa	rtly set off by s	aving due to	CONOMY MESSES	ess allowance t
Reasons for the final saving of Rs.	5.23 lakhs haye	not been int	imated (Decembe	er 1989),
(iv) Excess occurred mainly under	#; <del>:</del>			
Head		Total grant	Actual expenditure	Excess-1- Saving-
		·	(In lakhs.of 1	upees)
2011—Parliament/State/Union Territory Legislatures—			•	•,
02—State/Union Territory Legislatures—	í, 1	-	•	
103—Legislative, Secretariat—		•		
1.01—Legislative Secretariat—	1			•
o	77.44			i
R.	}	1,07.75	98.07	68

### Grant No. 10-contd. 6.07-Vidhan Sabha Civil Secretariat Canteens-0 42 - 90 38.96 **-3 ∙94** R Aug nentation of provision by Rs. 6.59 lakhs through reappropriation in March 1989 was mainly due to payment of arrears on account of revision of pay scales and grant of additional dearness allowance to Government employees. Reasons for the final saving of Rs. 3,94 lakhs have not been intimated (December 1989). 7.60—Other Departmental Canteens-O 11-18 8.33 R Augmentation of provision by Rs. 4.82 lakhs through reappropriation in March 1989 was mainly due to increase in the cost of material and supplies (Rs. 2.40 lakhs) and payment of arrears on account of revision of pay scales and grant of additional dearness allowance to Government employees (Rs. 2.27 laklis). Reasons for the final saving of Rs. 2.85 lakhs have not been intimated (December 1989). 8.02—Legislators' Hostel Canteen— 0 12 .88 . 11.55 **—1 ·33** R Augmentation of provision by Rs. 1.33 lakhs through reappropriation in March 1989 was due to (i) revision of pay scales and grant of additional dearness allowance to Government employees (Rs. 2.32 lakhs), (ii) supply of uniforms to class IV employees (Rs. 0.12 lakh), (iii) increase in wages (Rs. 0.10 lakh) and clearance of medical bills (Rs. 0.04 lakh), partly set off by saving due to economy measures (Rs. 1.25 lakhs). Reasons for the final saving of Rs. 1.33 lakhs have not been intimated (December 1989). 2075—Miscellaneous General Services— 800—Other expenditure— 9.05-Expenditure in connection with Independence Day-0 Augmentation of provision by Rs. 1 increase in prices of material. 1989), Reasons for the final excess of Rs. 1.0-2235—Social Security and Welfare— 60—Other Social Security and Welfare programmes-110-Other Insurance Schemes-10.03 Reinbursement of medical charges to Ex-M.L.A.'s/ M.I.C's-

-0.76

2 24

3.00

O

R

Augmentation of provision by Rs. 30.31 lakhs through reappropriation in March 1989 was mainly due to payment of arrears on account of revision of payscales and grant of additional dearness allowance to Government employees (Rs. 27.59 lakhs) and payment of electricity and telephone bills (Rs. 2.45 lakhs).

Reasons for the final saving of Rs. 9.68 lakhs have not been intimated (December 1989).

2052—Secretariat-General Services—

091-Attached Offices-

2.01-Punjab Bhawan, New Delhi-

0		56.61 <u>]</u>			
S	•	10.50	78 .46 -	78 .09	<b>—</b> 0 .37
R	*	· 11 .35 }			

Augmentation of provision by Rs. 11.35 lakhs through reappropriation in Murch 1989 as mainly due to clearance of pending bills (Rs. 13.64 lakhs), partly set off by saving due to less expenditure on material and supplies (Rs. 2.29 lakhs).

2070-Other Administrative Services-

003-Training-

3.02—Centre for Research in Rural. Industrial Development—

Augmentation of provision by Rs. 8.10 lakes through reappropriation in March 1989 was due to construction of building and maintenance of Development Centre.

115—Guest Houses, Government Hostels etc.— /

37.51

The reappropriation less and grant of ad-

th reappropriation in March 1989 was mainly less and grant of additional dearness allowance in telephone, electricity and water charges

35.39

2.12

O R 15.95 22.30 21.82 -0.48

Augmentation of provision by Rs 6.35 lakhs through reappropriation in March 1989 was mainly due to payment of arrears on account of revision of pay scales and grant of additional dearness allowance (Rs. 1,89 lakhs).

(Rs. 1,89 lakhs).

# Grant No. 10-concld.

clearance of medical bills.	2.04 lakhs throi	ıgh reappropri	ation in Marc	h 1989 was due to
(v) Saving in charged appropriatio	n occurred ma	inly under :	•	
Head		Total propriation	Actual expenditure	Excess-+- Saving
	-	(In	lakhs of rupees)	1
2012—President, Vice-President/ Governor, Administrator of Union Territories—				
03—Governor/Administrator of Union Territories—	,			
107—Expenditure from contract Allowance—	·			
1.01—Contract Allowance—				
О .	<i>5 ·72</i>			
S	9.50	15 -22	10 •0 1	<i>5 ⋅21</i>
Reasons for the final saving of Rs.	5.21 lakhs hav	e not been in	ntimated (Decer	nber 1989).
2.102—Discretionary Grants—				,
o	3·00 ∫			
S -	15·00 }	18 -00	<i>15 -84</i>	<i>—2 · 16</i>
Reasons for the final saving of Rs.	2.16 lakhs hav	e not been inti	mated (Decemb	r 1989).
2011—Parliament/State/Union Territory Legislatures—				
02—State/Union Territory Legislatures—		•	•	
101—Legislative Assembly—				
01—Legislative Assembly—		•		
0	1-65 ]	_		
R .	_0·74 }	0 · 91	0 · 67	0 ·24

Reduction in provision by Rs. 0.74 lakh through reappropriation in March 1989 was mainly due to dissolution of Punjab Vidhan Sabha.

	Ţ			·	<u>-                                      </u>	<u> </u>	<del></del>
	Grant .	i No.	. 11 <del>'H</del>	ealth an	Family Welf	ore	
		t !	•	 	Total grant appropriation		Excess + Saving—
· ·		l: :	•	   <u> </u>	· Rs,	Rs.	Rs.
Revenue :	<b>s</b>	:		''    -		**	
Major heads:	,	:	-			. •	
2210-Medical and Publi	c Health		İ		·		•
2211-Family Welfare,			<b>".</b>	i !	•	•	
2235—Social Security and	Welfare	and 1		i :	•	•	•
2245—Relief on account of Calamities—		i					,
Voted		)* E		! -		ı	•
· Original		E .	Ï,32,87	80 000		ı	أسرام
Supplementary		;	13,71,3	i	1,46,59,27,00	0 1,24,85,60,96	7 —21,73,66,033
Amount surrendered during (March 1989)	the year	:	v I				<b>2,74,51,000</b>
Charged—		·i		1		•	
Original .	•	:	42,0	! <i>0,000</i> ገ			
Supplementary	•	ŀ		(,000 )	44,00,000	40,96,374	3,03,626
Amount surrendered during th	te year	:		ļ		-	
Notes and comments—	, ,	:	•	!	-		# W
(i) In view of the Rs. 13,71.38 lakhs obtained	final savi in March	ng of 1, 1989	Rs. 21, 9 provec	73.66 la excess	ikhs in voted g	rant, the supplen	nentary grant of
(ii) Rupees 2,74.51 Rs. 21,73.66 lakhs.	lakhs w	éré si	arrende	ed in M	larch 1989; uli	imate "saving in	voted grant was
			7 1 1	0110001	1146.	appropriation, th	_
(iv) Saving (partly below) occurred mainly und	set off by ler the fo	exce llowi	ss und ng head	r certai s :—	n other heads a	s mentioned in r	otes (v) and (vi)
Head `	٠.٠	· :	.=	<u>[</u>	Total grant	Actual expenditure	Excess + Saving—
•	•	:		i	(In i	akhs of rupees)	J
2211—Family Welfare—		k. ∤ :	• •		-	,	•
1.800—Other Expenditure—				j		1	
(Centrally Sponsored Scheme	)		1	) }	•	•	
Ö	•	:	5,00	-00	<b>- 5,00</b> ·00	55 -11	. 444.00
Reasons for the final	eavine e	d Da	A 44 00		,	11. 65	` <i>—</i> 4,44 ·89

Reasons for the final saving of Rs. 4,44.89 lakhs have not been intimated (December 1989).

101-Rural Family Welfare Services-2.01—Rural Family Welfare Services— (Centrally Sponsored Scheme) 0 6,03 -01 3.95 -20 -2,07.81R Reduction in prevision by Rs. 61.99 lakhs through reappropriation in March 1989 was due to (i) abolition of temporary posts (Rs. 30.99 lakhs), (ii) economy measures (Rs. 28.30 lakhs) and (iii) posts remaining vacant (Rs. 2,70 lakhs). Reasons for the final saving of Rs. 2,07.81 lakhs have not been intimated ( December 1989 ). 108-Selected area Programmes-(Including India population project) 301-Health Guide Scheme-(Centrally Sponsored Scheme) O 2.28 - 50 **---1,30⋅54** Reduction in provision by Rs. 6.11 lakhs through reappropriation in March 1989 was due to economy measures. Reasons for the final saving of Rs. 1,30,54 lakhs have not been intimated (December 1989). 105—Compensation— 4.01—Compensation— (Centrally Sponsored Scheme) 0 3.50 .00 3.50 -00 2,65 .53 -84-47 Reasons for the final saving of Rs. 84.47 lakbs have not been intimated (December 1989). 105—Compensation— 5.01—Compensation— 0 62 .00 -62 •00 Reduction in provision by Rs. 3 lakhs through reappropriation in March 1989 was due to economy measures. The entire provision remained unutilised, reasons for which have not been intimated (December 1989). 200—Other Services and Supplies— 6,01—Other Services and Supplies— (Centrally Sponsored Scheme) 0 1,41 .45 1,05 28 R

Reduction in provision by Rs. 18.55 lakhs through reappropriation in March 1989 was due to economy measures (Rs. 21.55 lakhs), partly set off by excess due to revision of pay scales of Government employees (Rs. 3 lakhs).

Reasons for the final saving of Rs. 36 17 lakhs have not been intimated ( December 1989 ).

001-Direction and Administration-

7.01-Direction and Administration-

(Centrally Sponsored Scheme)

O 
$$91.00$$
  $1.07$   $92.07$   $65.48$   $-26.59$ 

Augmentation of provision by Rs. 1 07 lakhs through reappropriation in March 1989 was due measures (Rs. 2.27 lakhs).

(Rs. 3 34 lakhs), partly set off by saving due to economy

Reasons for the final saving of Rs. 26.59 lakhs have not been intimated ( December 1989 ). 003—Training—

8.01—Training—

(Centrally Sponsored Scheme)

O 
$$47.28$$
  $-4.86$   $-4$ 

Reduction in provision by Rs. 4.86 lakhs through reappropriation in March 1989 was due to economy measures.

Reasons for the final saving of Rs. 14.10 lakhs have not been intimated ( December 1989 ).

106-Mass Education-

9.01—Mass Education—

(Centrally Sponsored Scheme)

O 
$$25.00$$
 R  $-16.40$   $8.60$   $8.90$   $+0.30$ 

Reduction in provision by Rs. 16.40 lakhs through reappropriation in March 1989 was due to

Reasons for the final excess of Rs. 0.30 lakh have not been intimated ( December 1989 ).

103-Maternity and Child Hea	lth—	,			
10.01-Maternity and Child He	alth—				
(Centrally Sponsored	Scheme) -		•	•	-
0		17∙00 }	14 · 54	5 · 18	<b></b> 9 ·36
R	-	<u>2·46</u> }	14.24	2.10	9-30
Reduction in provision partial sanction of the scheme (Rs. 0.72 lakh).	by Rs. 2-46 laby the Government	khs through rea ent of India (Rs	ppropriation in N i. 1 ·74 lakhs) and	March 1989 was 1 economy no	s due to asures
Reasons , for the final sa	ving of Rs. 9-3	6 lakhs haye not	been intimated	( December	1989 ).
104—Transport—		•			
11.01—Transport—				•	
(Centrally Sponsored S	scheme)				
<b>o</b> ·		35 -00	35.00	25 -04	<b>9∙9</b> 6
· Reasons for the final sa	ving of Rs. 9.96	lakhs haye not	been intimated	( December	1989 ).
101—Rural Family Welfare Services—	•				
12-01—Rural Family Welfare Services—					
<b>.</b> 0		1,06 -41	1,64 ·43	1,62 ·39	<b>—2</b> ·04
S		58 ·02 <b>∫</b>			
Reasons for the final s	aving of Rs. 2.0	4 lakhs have not	been intimated	( December 19	989 ).
004—Research and Evaluation—					
13 ·01—Research—					
(Centrally Sponsored	Scheme)			·	
. 0	•	4 - 12	4-12	2 · 59	<b>—1 ·53</b>
Reasons for the final sa	aving of Rs. 1 ·53	lakhs have not	been intimated	( December	1989 ).
2210-Medical and Public Heal	lth—				
03—Rural Health Services— Allopathy—	•		•		
14.102—Subsidiary Health Cer O	-	17,66 ·47	•		
<b>s</b> ]	21	2,98 ·25	20,53 .67	17,20 -02	<b>—3,33·65</b>
R 🖁		—11 ∙05 ∫	•		
Reduction in provision economy measures.	by Rs. 11-05 la	akhs through r	eappropriation is	n March 1989 -	was due to

Reasons for the final saving of Rs. 3,33.65 lakhs have not been intimated ( December 1989 ).

Dispensaries—  18.13—Contribution to Union Territory Chandigarh for the maintenance of General Hospital, Chandigarh—  O 60.00 60.00 The entire provision remained unutilised, reasons for which have not been intimated (Decem 03—Rural Health Services—Allopathy—  103—Primary Health Centres—	
diseases—  15.01—National Malaria Eradication Programme—  O 9,57.97  S -1,14.88  Reasons for the final saving of Rs. 2,64.03 lakhs have not been intimated (December OI—Urban Health Services— Allopathy—  110—Hospital and Dispensaries— 16.08—Medical Relief to Other Hospitals and Dispensaries—  O 19,00.54  R 22.98  Augmentation of provision by Rs. 22.98 lakhs through reappropriation in March 1989 provision of X-Ray Plants of higher capacity.  Reasons for the final saving of Rs. 1,38.65 lakhs have not been intimated (December 1989)  102—Employees State Insurance Scheme— 17.01—Employees State Insurance Scheme— (Centrally Sponsored Scheme)  O 77.00 77.00  The entire provision remained unutilised, reasons for which have not been intimated (December 110—Hospital and Dispensaries—  18.13—Contribution to Union Territory Chandigarh for the maintenance of General Hospital, Chandigarh—  O 60.00 60.00  The entire provision remained unutilised, reasons for which have not been intimated (December 103—Rural Health Services— Allopathy—  103—Primary Health Centre— 19.01—Primary Health	
Programme—  O 9,57-97 S -1,14-88 10,72-85 8,08-82  Reasons for the final saving of Rs. 2,64.03 lakhs have not been intimated (December 01—Urban Health Services—Allopathy—  110—Hospital and Dispensaries—16.08—Medical Relief to Other Hospitals and Dispensaries—  O 19,00-54 22-98 19,23-52 17,84-87  Augmentation of provision by Rs. 22.98 lakhs through reappropriation in March 1989 provision of X-Ray Plants of higher capacity.  Reasons for the final saving of Rs. 1,38.65 lakhs have not been intimated (December 1989) 102—Employees State Insurance Scheme—  17.01—Employees State Insurance Scheme—  (Centrally Sponsored Scheme)  O 77-00 77-00  The entire provision remained unutilised, reasons for which have not been intimated (December 100—Hospital and Dispensaries—  18.13—Contribution to Union Territory Chandigarh for the maintenance of General Hospital, Chandigarh—  O 60-00 60-00  The entire provision remained unutilised, reasons for which have not been intimated (December 103—Rural Health Services—Allopathy—  103—Primary Health Centres—  19-01—Primary Health	
Reasons for the final saving of Rs. 2,64.03 lakhs have not been intimated (December 01—Urban Health Services—Allopathy—  110—Hospital and Dispensaries— 16.08—Medical Relief to Other Hospitals and Dispensaries—  O 19,00.54	•
Reasons for the final saving of Rs. 2,64.03 lakhs have not been intimated (December 01—Urban Health Services—Allopathy— 110—Hospital and Dispensaries— 16.08—Medical Relief to Other, Hospitals and Dispensaries—  O 19,00.54  R 22.98  Augmentation of provision by Rs. 22.98 lakhs through reappropriation in March 1989 provision of X-Ray Plants of higher capacity.  Reasons for the final saving of Rs. 1,38.65 lakhs have not been intimated (December 1989) 102—Employees State Insurance Scheme— 17.01—Employees State Insurance Scheme— (Centrally Sponsored Scheme)  O 77.00 77.00  The entire provision remained unutilised, reasons for which have not been intimated (December 100—Hospital and Dispensaries—  18.13—Contribution to Union Territory Chandigarh for the maintenance of General Hospital, Chandigarh—  O 60.00 60.00  The entire provision remained unutilised, reasons for which have not been intimated (December 100—Primary Health Centres—  19.01—Primary Health	
O 19,00 54 19,00 54 19,00 54 19,23 52 17,84 87  Augmentation of provision by Rs. 22.98 lakhs through reappropriation in March 1989 provision of X-Ray Plants of higher capacity.  Reasons for the final saving of Rs. 1,38.65 lakhs have not been intimated (December 1989) 102—Hmployees State Insurance Scheme—  17.01—Employees State Insurance Scheme—  (Centrally Sponsored Scheme)  O 77.00 77.00  The entire provision remained unutilised, reasons for which have not been intimated (December 110—Hospital and Dispensaries—  18.13—Contribution to Union Territory Chandigarh for the maintenance of General Hospital, Chandigarh—  O 60.00 60.00  The entire provision remained unutilised, reasons for which have not been intimated (December 110—Health Services—  Allopathy—  103—Primary Health Centres—  19.01—Primary Health	<b>—2,64 ·03</b>
O 19,00 54 19,00 54 19,00 54 19,23 52 17,84 87  Augmentation of provision by Rs. 22.98 lakhs through reappropriation in March 1989 provision of X-Ray Plants of higher capacity.  Reasons for the final saving of Rs. 1,38.65 lakhs have not been intimated (December 1989) 102—Hmployees State Insurance Scheme—  17.01—Employees State Insurance Scheme—  (Centrally Sponsored Scheme)  O 77.00 77.00  The entire provision remained unutilised, reasons for which have not been intimated (December 110—Hospital and Dispensaries—  18.13—Contribution to Union Territory Chandigarh for the maintenance of General Hospital, Chandigarh—  O 60.00 60.00  The entire provision remained unutilised, reasons for which have not been intimated (December 110—Health Services—  Allopathy—  103—Primary Health Centres—  19.01—Primary Health	1989).
16.08—Medical Relief to Other Hospitals and Dispensaries—  O 19,00.54   19,23.52 17,84.87  R 22.98   19,23.52 17,84.87  Augmentation of provision by Rs. 22.98 lakhs through reappropriation in March 1989 provision of X-Ray Plants of higher capacity.  Reasons for the final saving of Rs. 1,38.65 lakhs have not been intimated (December 1989)  102—Employees State Insurance Scheme— (Centrally Sponsored Scheme)  O 77.00 77.00  The entire provision remained unutilised, reasons for which have not been intimated (December 100)  110—Hospital and Dispensaries—  18.13—Contribution to Union Territory Chandigarh for the maintenance of General Hospital, Chandigarh—  O 60.00 60.00  The entire provision remained unutilised, reasons for which have not been intimated (December 100)—Rural Health Services— Allopathy—  103—Primary Health Centres—  19.01—Primary Health	-
Augmentation of provision by Rs. 22.98 lakhs through reappropriation in March 1989 provision of X-Ray Plants of higher capacity.  Reasons for the final saving of Rs. 1,38.65 lakhs have not been intimated (December 1989)  102—Employees State Insurance Scheme—  (Centrally Sponsored Scheme)  O 77.00 77.00  The entire provision remained unutilised, reasons for which have not been intimated (December 1989)  18.13—Contribution to Union Territory Chandigarh for the maintenance of General Hospital, Chandigarh—  O 60.00 60.00  The entire provision remained unutilised, reasons for which have not been intimated (December 1989)  103—Rural Health Services—  Allopathy—  103—Primary Health	
Augmentation of provision by Rs. 22.98 lakhs through reappropriation in March 1989 provision of X-Ray Plants of higher capacity.  Reasons for the final saving of Rs. 1,38.65 lakhs have not been intimated (December 1989)  102—Hmployees State Insurance Scheme—  17.01—Employees State Insurance Scheme—  (Centrally Sponsored Scheme)  O 77.00 77.00  The entire provision remained unutilised, reasons for which have not been intimated (December 100—Hospital and Dispensaries—  18.13—Contribution to Union Territory Chandigarh for the maintenance of General Hospital, Chandigarh—  O 60.00 60.00  The entire provision remained unutilised, reasons for which have not been intimated (December 100—Rural Health Services— Allopathy—  103—Primary Health Centres—  19.01—Primary Health	
Reasons for the final saving of Rs. 1,38.65 lakhs have not been intimated (December 1989)  102—Employees State Insurance Scheme—  17.01—Employees State Insurance Scheme—  (Centrally Sponsored Scheme)  O 77.00 77.00  The entire provision remained unutilised, reasons for which have not been intimated (December 110—Hospital and Dispensaries—  18.13—Contribution to Union Territory Chandigarh for the maintenance of General Hospital, Chandigarh—  O 60.00 60.00  The entire provision remained unutilised, reasons for which have not been intimated (December 19.01—Rural Health Services—  Allopathy—  103—Primary Health  Centres—  19.01—Primary Health	—1,38·65
102—Employees State Insurance Scheme—  17.01—Employees State Insurance Scheme— (Centrally Sponsored Scheme)  O 77.00 77.00  The entire provision remained unutilised, reasons for which have not been intimated (Dece 110—Hospital and Dispensaries—  18.13—Contribution to Union Territory Chandigarh for the maintenance of General Hospital, Chandigarh—  O 60.00 60.00  The entire provision remained unutilised, reasons for which have not been intimated (Decen 03—Rural Health Services— Allopathy—  103—Primary Health Centres—  19.01—Primary Health	was due to
102—Employees State Insurance Scheme—  17.01—Employees State Insurance Scheme— (Centrally Sponsored Scheme)  O 77.00 77.00  The entire provision remained unutilised, reasons for which have not been intimated (Dece 110—Hospital and Dispensaries—  18.13—Contribution to Union Territory Chandigarh for the maintenance of General Hospital, Chandigarh—  O 60.00 60.00  The entire provision remained unutilised, reasons for which have not been intimated (Decen 03—Rural Health Services— Allopathy—  103—Primary Health Centres—  19.01—Primary Health	), ·
Insurance Scheme— (Centrally Sponsored Scheme)  O 77.00 77.00  The entire provision remained unutilised, reasons for which have not been intimated (Dece: 110—Hospital and Dispensaries—  18.13—Contribution to Union Territory Chandigarh for the maintenance of General Hospital, Chandigarh—  O 60.00 60.00  The entire provision remained unutilised, reasons for which have not been intimated (Decem 03—Rural Health Services— Allopathy—  103—Primary Health Centres—  19.01—Primary Health	<b>,</b> -
The entire provision remained unutilised, reasons for which have not been intimated (Dece. 110—Hospital and Dispensaries—  18.13—Contribution to Union Territory Chandigarh for the maintenance of General Hospital, Chandigarh—  O 60.00 60.00  The entire provision remained unutilised, reasons for which have not been intimated (Decen 03—Rural Health Services—Allopathy—  103—Primary Health Centres—  19.01—Primary Health	,
The entire provision remained unutilised, reasons for which have not been intimated (Dece. 110—Hospital and Dispensaries—  18.13—Contribution to Union Territory Chandigarh for the maintenance of General Hospital, Chandigarh—  O 60.00 60.00 The entire provision remained unutilised, reasons for which have not been intimated (Decem 03—Rural Health Services—Allopathy—  103—Primary Health Centres—  19.01—Primary Health	
18.13—Contribution to Union Territory Chandigarh for the maintenance of General Hospital, Chandigarh—  O  The entire provision remained unutilised, reasons for which have not been intimated (Decem O3—Rural Health Services—Allopathy—  103—Primary Health Centres—  19.01—Primary Health	<b>—77 ∙00</b>
18.13—Contribution to Union Territory Chandigarh for the maintenance of General Hospital, Chandigarh—  O  The entire provision remained unutilised, reasons for which have not been intimated (Decem O3—Rural Health Services—Allopathy—  103—Primary Health Centres—  19.01—Primary Health	ember 1989).
Territory Chandigarh for the maintenance of General Hospital, Chandigarh—  O 60.00 60.00  The entire provision remained unutilised, reasons for which have not been intimated (Decem 03—Rural Health Services—Allopathy—  103—Primary Health Centres—  19.01—Primary Health	· ·
The entire provision remained unutilised, reasons for which have not been intimated (Decem 03—Rural Health Services—Allopathy—  103—Primary Health Centres—  19.01—Primary Health	
The entire provision remained unutilised, reasons for which have not been intimated (Decem 03—Rural Health Services— Allopathy—  103—Primary Health Centres—  19.01—Primary Health	
OS—Rural Health Services— Allopathy—  103—Primary Health Centres—  19.01—Primary Health	60·00
Centres—  19·01—Primary Health	
19.01—Primary Health Centres—	
	•
O .[[10,00 -92 ]	•
S 1 69 01 1	
R 11,19.56 11,10.65	8 -91

Reduction in provision by Rs. 49.57 lakhs through reappropriation in March 1989 was due to posts remaining vacant (Rs. 26 lakhs) and economy measures (Rs. 23.57 lakhs).

Reasons for the final saving of Rs. 8.91 lakhs have not been intimated (December 1989).

05-Medical Education,

Training and Research-

105-Allopatiny-

20.06-Shri Juru Gobind Singh College, Faridkot-

 $1.81 \cdot 16$ 72 33  $1.78 \cdot 83$ 2.51 -16 50.00 S R

Augmentation of provision by Rs. 20 lakhs through reappropriation in March 1989 vas mainly due to revision of pay scales.

Reasons for the final saving of Rs. 72.33 lakhs have not been intimated (December 1989).

06-Public Health-

101-Prevention and Control of diseases-

21.03-Anti-Larval Operation in Urban areas-

(Centrally Sponsored Scheme)

50 .00 50.00

-50 -00

The entire provision remained unutilised, reasons for which have not been intimated (December 1989).

01-Urban Health-

110-Hospital and Dispensaries-

22 02-Medical Relief 'to

Rajindra Hospital, Patiala-

3,43 -69 0 -15 -33 3,42 -40 47.10 S -33 -06 R

Reduction in provision by Rs. 33.06 lakhs through reappropriation in March 1989 was due to (i) non-payment of arrears of pay to the Government employees (Rs. 30 lakhs), (ii) non-creation of posts (Rs. 5 lakh:) and (iii) economy measures (Rs. 3.28 lakhs), partly set off by excess due to payment of pending bills of medical reimbursement and electricity charges (Rs. 5.22 lakhs).

Reasons for the final saving of Rs. 15.33 lakbs have not been intimated (December 1989).

23.05-Medical Relief to

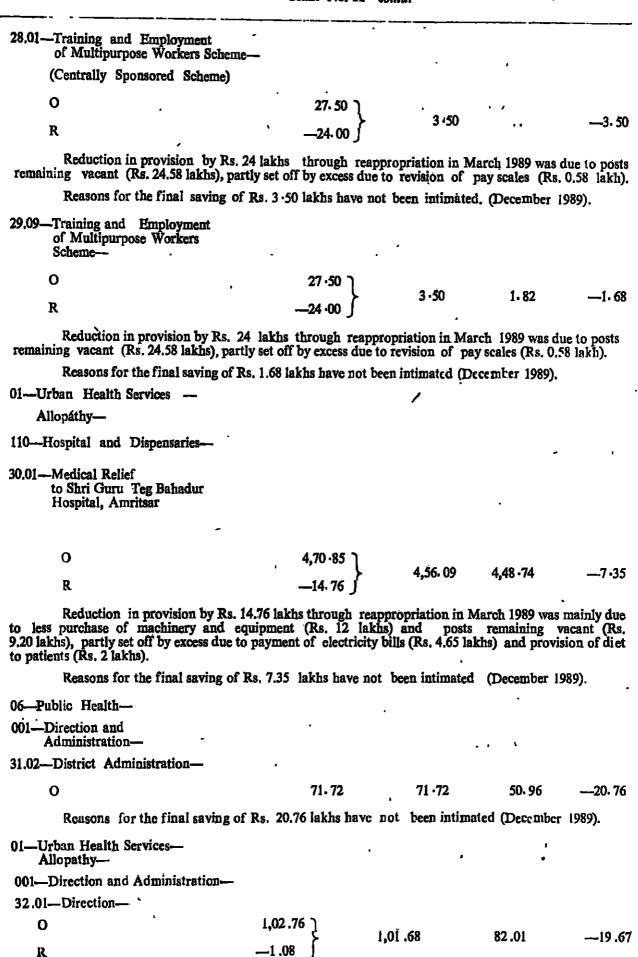
- T.B. Clinics and Sanitoria \_38·52 68 -22 1,06.74 1,06.74

Research for the final saving of Rs. 38,52 lakhs have not been intimated (December 1989).

					_
- 24.01—National T.B. Control Programme—	β ;				
(Centrally Sponsored Scheme)	· }				•
0	į.	37 ∙00	37 -00	••	37-00
The entire provision remained	unutilised, reaso	ns for which h	ave not been in	timated (Decer	nber 1989).
04-Rural Health Services-	. :			•	
Other Systems of medicine-			•		Þ
101—Ayurveda—					
25.01—Rural Dispensaries—	į		•	_	•
0	2,	93 ∙55 ๅ		-	
S	!	83 -00 }	3,70 -55	3,43.47	27, 08
R	! : -	-6·00 } <sub>.</sub>		•	21100
	  -		•		
Reduction in provision by Raimplementation of the scheme.	s. 6 lakhs throug	h reappropriat	ion in March	1989 was due 1	to partial
Reasons for the final saving	of Rs. 27.08 lak	hs have not b	een intimated (	December 198	9).
05—Medical Education, Training and Research—		•	_	1	• •
105—Allopathy—	1				•
26.08—Training of Nursing Para Medical Staff—	). 1 <sub>0</sub> -	ı			
, , , , , , , , , , , , , , , , , , ,	\	0.21 5		•	
R	· .	0·31 } [4·49 ]	54.80	8.49	-46.31
Augmentation of provision by due to payment of stipend to students	r Do 14 40 lokbo	Almanat	propriation in of pay scales (	March 1989 w Rs. 1.17 lakhs)	as mainly
Reasons for the final saving of				•	
27.01—Glancy Medical College, Amritsar—			-		
Ο .	3,0	5∙98 ך °			`.
S .	: 2	4.30 } 3,	37 • 53	2,98. <i>76</i>	<b>38 ·77</b>
R	7	.25		<u> </u>	—30·//
Augmentation of provision by	Rs. 7.25 lakhe	through room	nyonnioties !-	`	

Augmentation of provision by Rs. 7.25 lakhs through reappropriation in March 1989 was due to payment of stipend to students (Rs. 12.25 lakhs) and revision of pay scales (Rs. 8.25 lakhs), rartly set off by saving due to economy measures (Rs. 8.25 lakhs) and posts remaining vacant (Rs. 5 lakhs).

Reasons for the final saving of Rs. 38.77 lakhs have not been intimated (December 1989).



			1.08 lakhs through				
posts	remaining vacant	(Rs. 6.75 lakhs)	and non-paymer	it of arrear to	the Govern	ment er	nployees
(Rs.: 0.	95 lakh), partly set	off by excess due	to clearance of per	iding bills (Rs.	5.62 lakhs)	and e	nhanced.
Office	expenses (Rs. 1	iakn).	ie -				

Reasons for the final saving of Rs. 19.67 lakhs have not been intimated (December 1989).

05—Medical Education, Training and Research—

105-Allopathy-

33:05—Assistance to Non-Government Institutions—

O

Reduction in provision by Rs. 18.33 lakks through reappropriation in March 1989 was due to less grant-in-aid to Daya Nand Medical College, Ludhiana.

5.07

29.98

5.07

13.58

-16.40

23.40

18.33

06-Public Health-

003-Training-

34.01—Training of Para Health Staff—

0

Reasons for the final saving of Rs. 16.40 lakhs have not been intimated (December 1989).

101—Prevention and Control of diseases—

35.04—Additional Laboratory
Technician at each P.H.C.

(Centrally Sponsored Scheme)

Reduction in provision by Rs. 4.90 lakhs through reappropriation in March 1989 was due to posts remaining vacant (Rs. 4.10 lakhs) and economy measures (Rs. 0.80 lakh).

Reasons for the final saving of Rs. 10-10 lakhs have not been intimated (December 1989).

05—Medical Education, Training and Research—

105-Allopathy-

36.11—Expansion and Improvement of Library in Medical/Dental College—

O - 15.00 R 28.11 ... -28.11

Augmentation of provision by Rs. 13.11 lakhs through reappropriation in March 1989 was due to provision of additional books and journals in the library of Medical/Dental College.

Reasons for the final saving of Rs. 28.11 lakhs have not been intimated (December 1989).

<del> </del>				
06—Public Health—	•	· ·	,	<del></del>
107—Public Health— Laboratories—				
37.04—Strengthening of Excise Laboratories—	•			
0	. 14.00 ๅ	in the		
R.	<b>8 .30</b>	5.70	. 0.81	4.89
Reduction in provision by Rs. economy measures (Rs. 5.95 lakhs) and	8.30 lakhs throu posts remaining	gh reappropriation vacant (Rs. 2.35 la	n in March 1989 v khs).	was due to
Reasons for the final saving of F	Rs. 4.89 lakhs have	not been intimated	( December 19	89 ).
02-Urban Health Services-		-		
Other Systems of Medicine—	-	•		
101—Ayurveda—		•		
38.01—Upgradation of 5 more Teaching Departments to the level of Post Graduate Department besides continuance of two already upgraded Departments—			,·	
(Centrally Sponsored Scheme)				
0	9 - 60	9 •60		<b>—9 ·60</b>
The entire provision remained un (December 1989).	nutilised, réasons fo	or which have not b	een intimated	
06—Public Health—			i	
101—Prevention and Control of diseases—	•	•		
39 ·02—National Programme for the Control of Blindness—				
0	22.50	22 • 50	·13 <b>·3</b> 2	9 ·18
Reasons for the final saving of R	s. 9.18 lakhs have	not been intimated	( December 198	9 ).1
40.02—National Small Pox Eradication Programme—			. ,	
0	71 <b>·2</b> 5	71 -25	. 62 -47	<b>8 ·78</b>
Reasons for the final saving of R	ks. 8.78 lakhs have	not been intimated	( December 19	89 ).
001—Direction and Administration—		,	,	•
•	•	,		•
41 01—Direction and Administration—	16.64	10.01	· 0.nn	_7.62
0	16.61	16-61	8 99	
Reasons for the final saving of l	Rs. 7.62 lakhs have	not been intimated	( December 19	89 ).

	9-	<u>'' • • • • • • • • • • • • • • • • • • </u>			
05—Medical Education, Training and Research—					
105—Allopathy—	i i,	_			
42-04—Continuing Education of PHC/Rural Health Staff—	:	; 			•
(Centrally Sponsored Scheme)	f	F			
0	7 • 50	1	1.06	ı	
R	.· =-6·45	}	1 -05		—1 ·05
Reduction in provision by Rs. economy measures (Rs. 3.95 lakhs) and Government of India (Rs. 2.50 lakhs)	and non-san	through reaction of purel	ppropriation i lase of machi	n March 1989 v nery and equip	vas due to ment by the
Reasons for the final saving o	F Rs. 1.05 1	akhs have no	been intimat	ed (December 19	89).
06—Public Health— 107—Public Health Laboratories—	i, r i		•		
43.01—Punjab Public Health Laboratories—					
0	† 15 -43	֡֟֝֓֓֓֓֓֓֓֓֓֓֓֓֓֓֓֓֓֓֓֓֓֓֓֓֓֓֓֓֡֓֓֓֓֓֓֡֓֡֓֡	40.40		
R	-2.00	) 	13 •43	7.96	5 •47
Reduction in provision by R sanction of the scheme Strengthening	s. 2 lakhs of State He	hrough reapp alth and Distr	ropriation in lict Laborator	March 1989 was	due to non-
. Reasons for the final saving of	Rs. 5.47 la	khs have not b	een intimated	(December 1989	) <b>.</b>
01—Urban Health Services— Allopathy—	; ; ;	•	•		
110-Hospital and Dispensaries-		· [			
44-03—Medical Relief to Mental Hospital, Amritsar—					
0	[] 1,04 -97	្រ , មួ1	,04 -97	97 • 53	7.44
Reasons for the final saving of	Rs. 7.44 lal	hs have not b	cen intimated	December 1989	9).
05—Medical Education, Training and Research—		, 	,	•	
105—Allopathy—	<u>-</u>		•		
45-03—Opening of 5 new Multi- purpose workers Scheme— (Male) Training Schools—	:				
(Centrally Sponsored Scheme)		-			
0	11 -00	)  -	_		
R	<b>—5 00</b>	}	6-00	3.70	<b>2 -3</b> 0
Reduction in provision by Rs.	5 lakhs thro	igh reappropr	iation in Ma	arch 1980 was d	lie to posts

remaining vacant.

Reasons for the final saving of Rs. 2.30 lakhs have not been intimated (December 1989).

Grant No. 11—contd. 01-Urban Health Services-Allopathy-110-Hospital and Dispensaries-46.22—National Programme for the Control of Blindness—Opening of District Eye Mobile Units-0 **\_3 ⋅ 14** 9.86 13.00. R Reduction in provision by Rs. 4 lakhs through reappropriation in March 1989 was due to economy measures Reasons for the final saving of Rs. 3.14 lakhs have not been intimated (December 1989) 47.18—Opening of new Dispensaries in Slum area/suitable urban places--1.75 0 9.55 R Reduction in provision by Rs. 4.95 lakhs through reappropriation in March 1989 was due to measures. economy Reasons for the final saving of Rs. 1.75 lakhs have not been intimated (December 1989) 48-19—Provincialisation of Local Bodies, Hospital/Dispensaries--4 ·67 0 3.33 8.00 R Reduction in provision by Rs. 2 lakhs through reappropriation in March 1989 was due to posts remaining vacant. Reasons for the final saving of Rs. 4.67 lakhs have not been intimated (December 1989). 49 ·15—Guru Gobind Singh Hospital, Faridkot-14 · 7-43 -86 0 51 -00 R Augmentation of provision by Rs. 1 lakh through reappropriation in March 1989 was for making payment of pending bills of electricity (Rs. 1.50 lakhs) and clearance of pending liabilities (Rs. 1 lakh), partly set off by saving mainly due to economy measures (Rs. 1.50 lakhs). Reasons for the final saving of Rs. 7.14 lakhs have not been intimated ( December 1989). 06-Public Health-104-Drug Control-50.01-Drug Control--8 -89 27 - 79 18 -90 0

-15.00

R

Reduction in provision by Rs. 15 lakhs through reappropriation in March 1989 was due to non-sanction of the scheme 'Strengthening of Drugs Control Food Standard Control Organisation'. Reasons for the final excess of Rs. 8.89 lakhs have not been intimated (December 1989). 001-Direction and Administration-51 03-Creation of Food Cell in the Directorate— 0 R Withdrawal of entire provision through reappropriation in March 1989 was due to non-sanction 05-Medical Education, Training and Research-105—Allopathy— 52 02-Training of Male Multipurpose Workers Scheme, Kharar-(Centrally Sponsored Scheme) O 5.25 5 - 38 R 0.13 5 - 38 The entire provision remained unutilised, reasons for which have not been intimated (December 1989). 01-Urban Health Services-Allopathy-110-Hospital and Dispensaries-53 ·26 → Providing Independent Feeder to provide continuous light to Hospitals-0 5.00 The entire provision remained unutilised, reasons for which have not been intimated (December 1989). 05—Medical Education, Training and Research-105-Allopathy-54-13—Continuing Education of PHC/ Rural Health Staff-5.00 1.05 0.12 -3 -95 -0-93 Reduction in provision by Rs. 3.95 lakhs through reappropriation in March 1989 was due to economy measures. Reasons for the final saving of Rs. 0.93 lakh have not been intimated (December 1989). 55-07-Re-orientation of Medical Education-0 13 - 13 R 8 .47. -4 -97

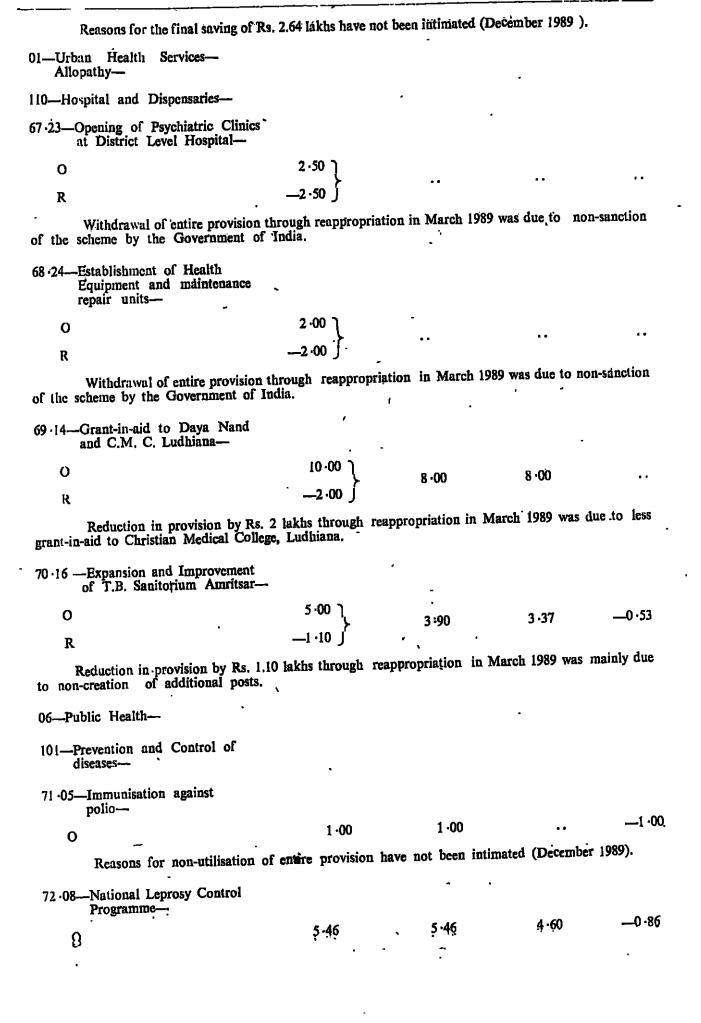
Reasons for the final saving of Rs. 4.97 lakhs have not been intimated ( December 1989).

	<del></del>	<del></del>		
06—Public Health— .	•			•
101—Prevention and Control of diseases—		•		
56 ·06—National Leprosy Eradication Programme—				
(Centrally Sponsored Scheme)	17 -50	17 - 50	12 •87	<b>4·63</b>
Reasons for the final saving of	Rs. 4.63 lakhs have	not been intimated	( December 1	989).
01-Urban Health Services-Allopathy-		•	•	•
110-Hospital and Dispensaries-				
57 · 29—Strengthening of School Health Clinics—				•
ο ,	19 •00	19 -00	14 66	<b>4</b> ⋅34
Reasons for the final saving of	Rs. 4.34 lakhs hav	e not been intimate	d (December 198	1 <b>9).</b>
06—Public Health—				- •-
101—Prevention and Control of diseases—	•			•
58 ·12—Expansion of Immunisation Programme—				
o	4 ∙00 ე			1
R	4-00		••	
Withdrawal of entire provision of the scheme.	through reappropr	iation in March 198	9 was due to no	n-sanction
02—Urban Health Services— Other Systems of Medicine—			•	
101—Ayurveda—				
59 ·02—Establishment of I.S.M. Pharmacies including Herbal Farms on Modern Lines—		•		
(Centrally Sponsored Scheme)	•			
o	3 -60 ე			
. <b>R</b>	<u> </u>	••	• •	-
Withdrawal of entire provi	sion through reapp ndia.	ropriation in March	1989 was due to	non-sanctio
06—Public Health—				
112—Public Health Education—				
60.01—Public Health Education—				•
0	9 -45 کې	6.95	. 6.20	<b>_0.75</b>
Ŕ	, <i>-</i>	0-93	. 0.20	0-15

Reduction in provision by Rs. 2.50 lakhs through reappropriation in March 1989 was due to non-sanction of the scheme 'Strengthening of State Health Education Bureau'.

Reasons for the final saving of Rs. 0.75 lakh have not been intimated (December 1989).

		<del></del>		<del></del>	
101—Prevention and Control of diseases—	, : 	} }			•
61.07—Opening of two Laborate Technician Training scho	ory ools—			•	
, 0	· !	3 <sup>1</sup> 00 ๅ		•	
R · ·	! –	3,00	••	•• •	• •
Withdrawal of entire pro of the scheme by the Governmen	vision throu nț of India.	gh reappropria	tion in March 1	989 was due to 1	non-sanction
04—Rural Health Services—Oth Systems of Medicine—	her	B	•		
101—Ayurveda— 62 02—Ayurvedic Hospital—	; '¦	· · · · · · · · · · · · · · · · · · ·	•		
Rural Health, Services—	1	4 <sup>1</sup> ·53	4 - 53	1 -61	<u>2·92</u>
. Reasons for the final savi	i .		ot been intimated	l ( December_1989	n.
. 06—Public Health—	† !	4	•	1	
101—Prevention and Control of diseases—	j :	l <sub>i</sub>			•
63.05—Intensive Pilots Projects in School Health Schemes—	' '	ļ	. ,		•
0	1 .	3 -22	3 - 22	0.31	<b>—2·91</b> ,
Reasons for the final savi	ng of Rs. 2.9	l lakhs have no	t been intimated	(December 1989	)). ·
01—Urban Health Services— Allopathy—	:	 d			
110—Hospital and Dispensaries—	i	<i>r</i> '.		_	
64.17—Expansion and improvement of T.B. Centre, Patiala—	ņt 				•
0 ,		ູ່5∙00 ໄ	E 70	. ,	2.47
· R -		0.70	3.10	2.23	3·4/·
Augmentation of provision due to revision of pay scales of	n by: Rs. 0. Governmen	70 lakh through it employees.	reappropriation	in March 1989 wa	as mainly
Reasons for the final saving	ng of Rs. 3.4	7 lakhs have not	been intimated	(December 1989)	).
06—Public Health— 800—Other expenditure— 165-02—Other expenditure—	:	· · ·			
0	: : -	:  2·75	2 .75	• •	<b>—2·75</b>
The entire provision rema	ined unutili	ed, reasons for	which have not b	een intimated(Dec	ember 1989)
101—Prevention and Control of diseases—	Ι.	, , ,   		, ·	
66:11—Hospital Treatment of Diarrhoea Diseases by Rehydration Therapy—	oral.		•		
. •	1	3.00	3 .00	0.36	-2 ·64



Reasons for the final savin	g of Rs. 0.86	lakh have	not been intir	nated (December	1989)
05—Medical Education, Training and Research—	. !		•		
105—Allopathy—	1 11				, !
73.03—Dental College, Amritsar—	ļ,	•			
<b>o</b>	55,∙3	16 <u>]</u>			
R	2.6	55 }	58 -01	54 -64	<b>3 ⋅3</b> 7
Augmentation of provision revision of pay scales of Governme (Rs. 4.74 lakhs), partly set off by set of machinery and equipments.		(	gh reapproprion in the state of additions	iation in March 1 rant of stipend to al posts (Rs. 4.65	1989 was due to more students lakhs) and less
Reasons for the final saving	of Rs. 3.37 la	khs have no	ot been intimat	ed (December 19	K0)
Health and Family Welfare Training Centre		•	•	13	
at Knarar—					
0		25 .	1 -25	0.70	<b>0·55</b>
Reasons for the final saving	of Rs. 0.55	akh have n	ot been intima	ted (December 19	189 ).
2245—Relief on account of Natural Calamities—	i. 			1	
02—Floods, Cyclones etc.—	; ` <b>;</b>	, 	•		
75 · 107—Repairs and Restoration of damaged roads and bridges—				,	,
S	50	! -00	50 -00	30.00	80.00
Reasons for the final saving-	of Rs. 20 lak	 lis have not			—20·00
(v) Excess occurred mainly under the	following he	alde :-	occu intimate	a (December 19	89 ).
Head	i	, ,			
	, 	Total		Actual expenditure	Excess+ Saving—
2210—Medical and Public Health—		!	(In	lakhs of-rupees)	
06—Public Health—	1	ין וו			
101—Prevention and Control of diseases—		], 		•	,
1 01—National Malaria Eradica- tion Programme—		) 	٠		· .
(Centrally Sponsored Scheme)				•	
0.	3,50 -00	<b>∱</b> . :	3,50 00	4.00	_
Reasons for the final excess of	-	' lakhs have		4,87.59 nated (December	- <u>+</u> 1,37·59

_	Grant No. 11-	—conia.		
01—Urban Health Services— Allopathy—				
102—Employees State Insurance				
Scheme— 2.01—Employees State Insurance Scheme—			,	
0	4,58 -50 ك	604.64	~ ~ ~ 1 =	۱ م
S	1,46-14	6,04 -64	6,66 ·45	+61 ⋅81
Reasons for the final excess of	of Rs. 61.81 lakhs ha	ve not been intima	ted (December 198	9).
110—Hospital and Dispensaries—		'		
3.06—Medical Relief to T.B. Clinics and Sanitoria, Amritsar and Patiala—		•		•
0	66 ⋅43 <b>⋅</b> ๅ	04 74	4 4 9 9 9	
R	15.31	81 -74	1,13 -08	+31 •34
Augmentation of provision by (i) revision of pay scales of Governm 0.95 lakh) and (iii) providing diet to pat (Rs. 0.80 lakh).	ent employees (Rs.	14.66 lakhs), (ii) c	learance of pending	g bills (Rs.
Reasons for the final excess o	f Rs. 31.34 lakhs hav	e not been intimat	ed (December 1989	)).
001—Direction and Administra- tion—				
4.02—District Administration—				
O	55-12	- 73 ·45	77 -07	+3.62
R	18 -33	,,,,,,	,, ,,	10 0
Augmentation of provision by to enhancement in expenditure on	y Rs. 18.33 lakhs the anti-flood measure.	rough reappropri	ation in March 198	39 was due
Reasons for the final excess of	of Rs. 3.62 lakhs ha	ive not been intim	ated (December 19	89).
110—Hospital and Dispensaries—				
5-20—Upgradation of existing Hospitals—		-		
0	24 ⋅33	42,∙83	41 • 57	1 -26
R	18.50 ∫	42,°03	41 -01	112
Augmentation of provision by revision of pay scales (Rs. 13.50 lakks	y Rs. 18.50 lakhs thr s) and clearance of	ough reappropriat pending bills (Rs.	ion in March 1989 5 lakhs).	was due to
Reasons for the final saving of	Rs. 1.26 lakhs have	not been intimate	d (December 1989)	).
03—Rural Health Services— Allopathy—	<u>ت</u>			-
6.104—Community Health Centre—	•	•		•
o	14 -56	14.56	. 30 -60	+16.04

Reasons for the final excess of Rs. 16.04 lakhs have not been intimated (December 1989).

'05—Medical Education, Training and Research—	1.			
101—Ayurveda—			•	
7.02—Ayurveda College, Patiala—	;; ;;		, .	
0	26 56	26-56	41 -26	+14.70
Reasons for the final excess of	Rs. 14.70 lakhs hav	e not been intimat	ted (December 1989	9).
03—Rural Health Services— Allopathy—		•	<u> </u>	
110—Hospitals and Dispensaries—	i i , , , , , , , , , , , , , , , , , ,			_
8 ·01—Medical Relief to Hospitals and Dispensaries—	· · · · · · · · · · · · · · · · · · ·	•		
O S R	5,80 ·67 () 2,01 ·48 () —10 ·69 ()	7,71 -46	7,96 •21	+24 •75
Reduction in provision by Reconomy measures.	s. 10.69 lakhs throu	igh reappropriati	on in March 1989	was due to
Reasons for the final excess of	f Rs. 24.75 lakhs h	ive not been intim	ated (December 19	89).
02—Urban Health Services—	n 1 •	•	,	72
Other systems of medicine—		•		
101—Ayurveda—		•	•	-
9.01—Direction—	, I	•	•	
0,	25 22 )			-
, <b>R</b>	0.80	24 • 42	35-20	÷10·78
Reduction in provision by Rs. sanction of the schemes 'Strengthening Staff' (Rs. 0.80 lakh).	0.80 lakh through of Head-quarter.St	reappropriation in aff and Strength	March 1989 was ening of District H	due to non- lead-quarter
Reasons for the final excess o	f Rs. 10.78 lakhs ha	ve not been intima	ated (December 198	89).
10-02-Ayurveda Hospital, Patiala-		•	· .	•
0	20 • 29	20·29	30 - 27	-1-9 -98
Reasons for the final excess of	Rs. 9.98 lakhs have	not been intimate	ted (December 198	9).
02-Urban Health Services		`	. (- 000-000 0,0	-).
Other Systems of Medicine-				-
101—Ayurveda—			•	
11 ·03—Other Hospitals and Dispensaries—			-	-
(Aushadhalayas)				
<i>ti</i> <b>o</b>	48 • 09	48 • 09	56 - 17	-j-8-0

Reasons for the final excess of Rs. 8.08 lakhs have not been intimated ( December 1989).

102-Homoeopathy-12.02—Other Hospitals and Dispensaries— 29.07 0 .37-07 +13.2323 -84 R Reduction in provision by Rs. 5.23 lakhs through reappropriation in March 1989 was mainly due to partial implementation of the scheme 'Opening of Homceopathic Dispensaries in the State'. Reasons for the final excess of Rs. 13.23 lakhs have not been intimated (December 1989). 13 ·01 -- Direction --0 8-16 10.24 +2.08 R Augmentation of provision by Rs. 3.85 lakhs through reappropriation in March 1989 was due to remaining vacant (Rs. 5.10 lakhs), partly set off by saving due to economy measures (Rs. 1.25 lakhs). Reasons for the final excess of Rs. 2.08 lakhs have not been intimated (December 1989). 80-General-004-Health Statistics and Evaluation-14-01 - Health Statistics -0 +9.2647.11 37 85 . R Reduction in provision by Rs. 3.50 lakhs through reappropriation in March 1989 was due to non-sanction of the scheme 'Management Information System'. Reasons for the final excess of Rs. 9.26 lakhs have not been intimated (December 1989). 15.27—Providing of generator sets at District and other important, Hospitals--+4·97 9.97 5.00 5 -00 0 Reasons for the final excess of Rs. 4.97 lakhs have not been intimated (December 1989). 06-Public Health-102-Prevention of food adulteration-16.02-Food Laboratory-

Reasons for the final excess of Rs. 4.05 lakhs have not been intimated (December 1989).

16.38

0

16.38

20 .43

+4.05

<del></del>	Grant 140.	11—conta.		
03—Rural Health Services— Allopathy—		,		<del>,</del>
101—Health Sub-Centres—	), ;	•		•
17.01—Health Sub-Centres—				1
0	85 <b>9</b> 2	85.92	89 - 59	4.3.67
Reasons for the final exces	ss of Rs. 3.67 lakhs ha	ve not been intimat	ed Masamher 1001	,
02—Urban Health Services— Other Systems of Medicine—	1	,	er (necomort 1203	<i>y</i> .
101—Ayurveda—	- 1		,	•
18 04—Drug Manufactures—			1 1	•
0	. : 26-20	' 16 10		•
Reasons for the final excess	`	´ 26 -20	29 - 21	+3 01
Reasons for the final exces  06—Public Health—	s of ks. 3.01 lakns na	ve not been intimate	ed (December 1989	)). }
101—Prevention and Control of diseases—	1 3			1
19 09—National Programme for Control of Blindness—			•	,
R	13 ·14	13 -14`	2.60	10 - 54
Provision of Rs. 13.14 lakh actual requirements.  Reasons for the final saving 01—Urban Health Services—	- 1			-
Allopathy—			1 (2000-170)	<i>).</i>
110—Hospital and Dispensaries—			•	
20.04—Medical Relief to T.B. Hospital Hermitage, Sangrur—		•		•
0		,		
•	14-74	14 - 74	16-94	+2.20
Reasons for the final excess of	of Rs. 2 20 lakhs have	not been intimated	(December 1989).	•
21 · 21—Establishment of Intensive Care Units in District Level Hospitals—	; !!		•	
. O			*	
	8 · 75	8 · 75	10-91	+2.16
Reasons for the final excess of D6—Public Health—	f Rs. 2.16 lakhs have n	ot been intimated (	December 1989).	•
101—Prevention and Control of diseases—	•		1	
22·10—Provision of Additional Laboratory Technicians at each P.H.C.—			•	
0 ,	15.00		•	•
<b>7</b>	15∻00 ე			• •
R	۶٠	10 - 10	16 · 78	

No. 11-contd. Reduction in provision by Rs. 4.90 lakhs through reappropriation in March 1989 was due to posts remaining vacant (Rs. 4.10 lakhs) and economy measures (Rs. 0.80 lakh). Reasons for the final excess of Rs. 6.68 lakhs have not been intimated (December 1989). 05-Medical Education, Training and Research-105—Allopathy— 23-02—Government Medical College, Patiala-0 S 3.55 - 03 +24 -24 R Reduction in provision by Rs. 23.06 lakhs through reappropriation in March 1989 was due to non-payment of arrears to Government employees (Rs. 40.49 lakhs), partly set off by excess mainly due to (i) payment of stipend to students (Rs. 14 lakhs), (ii) revision of pay scales of Government employees (Rs. 2 lakhs) and (iii) clearance of pending bills (Rs. 1.43 lakhs). Reasons for the final excess of Rs. 24.24 lakhs have not been intimated (December 1989). 24-04-Dental College, Patiala-0 40 - 37 37 -41 -2 -96 R Augmentation of provision by Rs.3.83 lakhs through reappropriation in March 1989 was mainly due to (i) revision of pay scales (Rs. 1. 96 lakhs), (ii) purchase of hospital material (Rs. 1.18 lakhs) and (iii) purchase of medicine (Rs. 0.50 lakh). Reasons for the final saving of Rs. 2.96 lakhs have not been intimated (December 1989). 06-Public Health -107-Public Health Laboratories-25-02—Chemical Laboratories-0 15.83 15.83 16 - 67 +0.84Reasons for the final excess of Rs. 0.84 lakh have not been intimated (December 1989). 101-Prevention and Control of diseases-26.03—Mass Vaccination in Tuberculosis Programme 28 - 53 28 .53 29 -13 +0.60Reasons for the final excess of Rs. 0.60 lakh have not been intimated (December 1989). 27.04—Other Preventive Measures-0 2.37 2.37 2.87 -j-0 ·50 Reasons for the final excess of Rs. 0.50 lakh have not been intimated (December 1989). 01-Urban Health Services-Allopathy-110-Hospital and Dispensaries-

0 3.00 3.50 -**⊢**0 ·50 3 .00

28 -28-Providing Solar Water l-leating-

Reasons for the final excess of Rs. 0.50 lakh have not been intimated (Dec.mber 1989). 04-Rural Health Services-Other Systems of Medicine-102--Homoeopathy-29. 01—Rural Dispensaries— 28 - 85 29 - 33 +3.69 25.64 R -3 ·21 Reduction in provision by Rs. 3.21 lakhs through reappropriation in March 1989 partial implementation of the scheme 'Opening of Homocopathic dispensaries in the State'. Reasons for the final excess of Rs. 3.69 lakhs have not been intimated (December 1989). 06—Public Health— 101—Prevention and Control of diseases-30-07-National T.B. Control Programme-O 3.92 +0.42 Reasons for the final excess of Rs. 0.42 lakh have not been intimated (December 1989). 01—Urban Health Services— Allopathy-110-Hospital and Dispensaries 31 -25—Blood Transfusion Services— R 1.25 3.84 Reduction in provision by Rs. 2.50 lakhs through reappropriation in March 1989 was due to economy measures. Reasons for the final excess of Rs. 2.59 lakhs have not been intimated (December 1989). 2245—Relief on account of Natural Calamities-02-Floods, Cyclones etc.-32 · 282—Public Health-S 80 -00 80 -00 Reasons for the final excess of Rs. 63.77 lakhs have not been intimated (December 1989). 2235-Social Security and Welfare-60-Other Social Security and Welfare— 110—Other Insurance Schemes-33 ·01—Reimbursement of Medical expenses to Punjab Government Pensioners-0 9.60 8 .80 61.48**-**+52 ⋅68;

--0 ·80 ÷

R

measu	Reduction in provision by Rs. 0.80 less.	akh through reap	propriation in Mar	ch 1989 was due to	economy
	Reasons for the final excess of Rs	s. 52.68 lakhs have	not been intimate	ed (December 198	9). ,
2211-	-Family Welfare— ,			(= 0.1.1.1.1.1.1.1.1.1.1.1.1.1.1.1.1.1.1.1	-,.
001I	Direction and Administra- ion—		• .		
34 ·01-	Direction and Administration—		•		
0		25 -85	25.85	56-10	+30 •25
	Reasons for the final excess of Rs	. 30.25 lakhs hav	e not been intimate	ed (December 198	9).
	Other Services and upplies—				
3 5:01-	—Other Services and Supplies—	,	, ,		
. 0	•	5.81	5 · 81	8 -66	- <b>⊦-2</b> ·85
	Reasons for the final excess of Rs	s. 2 .85 lakhs have	not been intimate		• • •
102—t	Urban Family Welfare		,	a (Deschieer 1989	)• -
S	ervices—				
36 -01-	-Urban Family Welfare Services		•		
0		4-31	4 - 31	6 •31	+2 .00
	Reasons for the final excess of Rs.	. 2 lakhs have not	been intimated ( I	ecember 1989).	
37 •01—	-Urban Family Welfare Services			•	
•	(Centrally Sponsored Scheme)				
Ο		70 -00 Ղ			
R	_	5-00	75 <b>-</b> 00	71 -93	<b>—3 ⋅07</b>
revision (Rs. 2	Augmentation of provision by R of pay scales of Government emp lakhs).	ks. 5 lakhs through loyees (Rs. 3 lakh	reappropriation 's) and clearance	in March 1989 was	as due to ' gent bills
	Reasons for the final saving of Rs.	3.07 lakhs have n	ot been intimated (	December 1989).	
004—R	esearch and Evaluation—	•	•		
38 ·01—	-Research-				
. О		5 -00	5 -00	6 -37	+1 -37
	Reasons for the final excess of Rs.	. 1.37 lakhs have n	ot been intimated (	December 1989).	

(vi) Instances where expenditure was	incurred v	vithout provisio	on of funds are giv	en below:
Head .		Total grant	Actual expenditure	Excess i- Saving—
	Λ.	(	In lakhs of rupees	)
2210—Medical and Public Health—			•	,
01—Urban Health Services— -Allopathy—	•			
110—Hospital and Dispensaries—		•		1
1.31—National T.B. Control Programme—				•
o		••	29 -31	ı+29·31
06—Public Health—				
101—Prevention and Control of diseases—				
2.13—Prevention and Control of Rabbies—				<b>\</b>
o			4 -98	+4-98
80—General—				
3.800—Other expenditure—	•			
o	••	••	3 •66	+3.66
4.30—Grant to Health and Family Welfare—				
o		••	. 0.62	+0.62
Reasons for not covering the expend (serial nos. 1 to 4) have not been intimated	iture with ted.	the provision	of funds in the	above four cases
(vii) Saving in the charged appropria	ition oc	curred under	<b>:</b> -	•
Head		otal propriation	Actual expenditure	Excess+ Saving-
1		(In laki	as of rupees)	
2210—Medical and Public Health—	<b>\</b>			•
01—Urban Health Services— Allopathy—		•	•	,
001-Direction and Administration-			•	
1.01—Direction— O	2.00 ]	44 -00	40 -96	<i>—3 ⋅04</i>
· <b>S</b>	<b>2</b> ·00 ∫	7.7 00	30 JV	₩ VT
Reasons for the final saving of Rs.	3.04 lakhs	have not been	n intimated (Decen	nber 1989).

#### Grant No. 12

Excess+ Saving-

Rs.

Grant No.	12—Home	Affairs	and	Justice	
			l gran opria Rs.		Actual expenditure

Revenue:

Major heads:

2014-Administration of Justice.

2053—District Administration,

2055-Police.

2056-Jails,

2070-Other Administrative Services,

2075—Miscellaneous General Services,

2235—Social Security and Welfare

and

2252—Other Social Services

Voted-

Original 59.94.81.000 Supplementary

Amount surrendered during the year

Charged-

**Original** 1,71,31,000 3,38,85,000 2,01,75,587 -1,37.09,413 1,67,54,000 Supplementary

Amount surrendered during the year

## Capital:

Major heads:

4059—Capital Outlay on Public Works

and

4216—Capital Outlay on Housing

3,50,00,000 Original 3,80,00,000 1,17,00,000 -2,63,00,000 30.00.000 Supplementary

Amount surrendered during the year

Notes and comments-

#### Revenue:

- (i) In view of the final saving of Rs. 3,24.26 lakhs in voted grant, the supplementary grant of Rs. 48,54.50 lakhs obtained in March 1989 proved excessive.
- (ii) In the case of charged appropriation also the supplementary grant of Rs. 1,67.54 lakhs obtained in March 1989 proved excessive as there was a final saving of Rs. 1,37.09 lakhs.

(iii) Saving in the voted grant (partly counter-balanced by excess under other heads as mentioned in note (iv) below) occurred under the following heads:-Head Total Actual Excessexpenditure grant. Saving— (In lakhs of rupees) 2055—Police— 109—District Police— 1.01-District Police (Proper) 26,83 -10 79,36.57 78,65 ·66 -70 ·91 Reduction in provision by Rs. 1,01.89 lakhs through reappropriation in March 1989 was due to (i) non-drawal of arrears of police personnel due to non-fixation of pay (Rs. 2,70.23 lakhs), (ii) posts remaining vacant (Rs. 13.20 lakhs), (iii) economy measures (Rs. 2.58 lakhs) and less claims of medical reimbursement (Rs. 0.63 lakh), partly set off by excess due to clearance of pending contingent bills (Rs. 1,84.75 lakhs). Reasons for the final saving of Rs. 70.91 lakhs have not been intimated (December 1989). 104--Special Police-2.01—Special Police-14.24 -62 31 -86 17.61 -37 17,13 22 48 - 15 Augmentation of provision by Rs. 4.89 lakhs through reappropriation in March 1989 was due to clearance of pending bills (Rs. 8.45 lakhs), partly set off by saving mainly due to posts remaining. vacant (Rs. 3.56 lakhs). Reasons for the final saving of Rs. 48.15 lakhs have not been intimated (December 1989). 101—Criminal Investigation and Vigilance— 3.01—Criminal Investigation Department— 6,53.83 55.02 7,22.17 6,69.40 52.77 Augmentation of provision by Rs. 13.32 lakhs through reappropriation in March 1989 was for the clearance of pending bills (Rs. 18.93 lakhs) and unavoidable expenditure in connection with the checking of security measures provided to higher authorities (Rs. 2 lakhs), partly set off by saving due to economy measures (Rs. 7.61 lakhs). Reasons for the final saving of Rs. 52.77 lakhs have not been intimated (December 1989). 109-District Police-4.03—Police Traffic Staff-0 23.41 -21 .47

Reasons for the final saving of Rs. 21.47 lakhs have not been intimated (December 1989).

101—	Criminal Investigation and Vigila	nce—	!	3	
5.02—	-Agency Police-		,		
.,	. EO	62.21	72.69	54 .59	. <u></u> 18 .10
	<b>S</b> .	10.48	£		10.10
	Reasons for the final saving	of Rs. 18.10 lakhs he	ive not been int	imated (Decemb	er 1989).
113—	Welfare of Police Personnel			•	
6.01—	-Police Hospitals—	•			· 1.6
» <u>.</u>	О <u>Б</u>	7.87	` <sup>?</sup> 41 .22	34 .05	<del>`</del> _7.17
	Reasons [for the final saving	_	-	imated (Decemb	er 1989).
115	Modernisation of Police Force—			•	
7.01-	-Modernisation of Police Force-	<del>-</del>			
	O	62.68	62.68	60.32	-2.36
	Reasons for the final saving	of Rs. 2.36 lakhs hav	e not been intir	nated (Decembe	г 1989).
001	Direction and Administration—				
8.01—	-Direction and Administration-	τ, ~			
	O S R	58 .58 27 .36 6 .19	92 .13	84 .08	8 .05
cleara (Rs. 1	Augmentation of provision by ance of (i) pending telephone ar I lakh) and (iii) travelling allows	ad electricity bills (Re	s. 4.95 lakhs), (i	tion in March i) medical reimb	1989 was foursement bill
	Reasons for the final saving	g of Rs. 8.05 lakhs h	ave not bëen in	timated (Decemb	er 1989).
116—	-Forensic Science—	•			•
9.01-	-Forensic Science-		1		•
	0	14.95	16.73	15 <b>.</b> 51	1 22
	S	· 1.78	10.73	15.51	—1.22 ' i i '
	Reasons for the final saving	of Rs. 1.22 lakhs hav	e not been intin	nated (December	1989), ،(,
2014					
	—Administration of Justice—		•	-	
105	—Administration of Justice—  -Civil and Session Courts—	,	· .	-	.•
			· :		÷
	-Civil and Session Courts—	3,17.44 67.92	. 2 25 26	. 3 45 01	40 .35

114—Legal Advisers and Counsels 11.04—District Attorney Reasons for the final saving of Rs. 17.27 lakhs have not been intimated (December 1989). 105-Civil and Session Courts-12.01-District and Session Courts 2.82 .43 Reasons for the final saving of Rs. 13.78 lakhs have not been intimated (December 1989) 13.04—Process Serving Establishment (Sub-Judges Courts)-1,52.89 1,63.53 -10.64 Reasons for the final saving of Rs. 10.64 lakh's have not been intimated (December 1989). 114—Legal Advisers and Counsels— 14.02—Advocate General-38 .2Ś Final saving was mainly due to non-drawal of arrear on account of revision of pay scales of Government employees (Rs. 1.97 lakhs) and non-receipt of claims of counsel fee (Rs. 1.10 lakhs). 15.03—Directorate of Prosecution— 17.60 -2 .04 Reasons for the final saving of Rs. 2.04 lakhs have not been intimated (December 1989). 2070—Other Administrative Services 107—Home Guards— 16.01—Home Guards Urban and Rural Wing-

Augmentation of provision by Rs. 7.46 lakhs through reappropriation in March 1989 was for the clearance of pending bills (Rs. 44.27 lakhs), partly set off by saving mainly due to non-fixation of pay and non-drawal of arrear bills of a large number of Home Guard personnel (Rs. 34.09 lakhs) and non-completion of certain essential formalities for the purchase of machinery and equipment (Rs. 2.47 lakhs).

14.56.75

Reasons for the final saving of Rs. 47.02 lakks have not been intimated (December 1989).

106-Civil Defence-

17-01-Civil Defence-

Reduction in provision by Rs. 10.02 lakhs through reappropriation in March 1989 was due to non-fixation of pay and non-drawal of arrear bills of Home Guards personnel (Rs. 6.55 lakhs) and non-completion of certain essential formalities for the purchase of machinery and equipment (Rs. 4.67 lakhs), partly set off by excess due to clearance of pending bills of rent, rates and taxes (Rs. 1.05 lakhs) and deployment of Home Guards volunteers (Rs. 0.15 lakh).

2056--Jails---

101-Jails-

18.02—District Jails—

Augmentation of provision by Rs. 2.99 lakhs through reappropriation in March 1989 was for clearance of pending bills of electricity, water and telephone charges (Rs. 3.59 lakhs) and clearance of pending bills of medical reimbursement (Rs. 0.12 lakh), partly set off by saving due to economy measures (Rs. 0.72 lakh).

Reasons for the final saving of Rs. 14.29 lakhs have not been intimated (December 1989).

·001—Direction and Administration—

19.01-Direction-

Reduction in provision by Rs. 1.71 lakhs through reappropriation in March 1989 was due to non-drawal of arrear of pay on account of revision of pay scales (Rs. 5.85 lakhs), partly set off by excess due to clearance of pending liability of medical reimbursement claims (Rs. 3.80 lakhs) and payment of pending bills of electricity, water and telephone charges (Rs. 0.34 flakh).

Reasons for the final saving of Rs. 1.63 lakhs have not been intimated (December 1989).

101-Jails-

20.03-Lock-ups-

Reasons for the final saving of Rs. 1.07 lakhs have not been intimated (December 1989).

2053—District Administration—

094—Other Establishments—

21.04—Remuneration to Chowkidars—

Reasons for the final saving of Rs. 3.38 lakhs have not been intimated (December 1989).

'2235-Social Security and Welfare-

2235—500lai 505011.5		•	_	61
60—Other Social Security and Wel	iare		·	
110—Other Insurance Schemes—		•		л Э.
22.05—Legal aid to poor-				
O S R	11.89 1.65 0.21	13.75	10.71	<b>—3,04</b>
Reasons for the final saving	g of Rs. 3.04 lakhs hav	e not been inti	mated (Decemb	er 1989).
(ix) Excess occurred mainly				
Head	Total grant		Actual penditure	Excess+ Saving-
	4	(In lakhs	of rupees)	-
2055—Poli••—		•		
114—Wireless and Computers—				_
1.01—Police Wireless and Computer	Staff—			•
O · S R	4,73.86 \ 73.89 \ 59.37 \	6,07.12	5,90.23	<b>—16.89</b> ·
Augmentation of provision to purchase of Wireless Equipment 1.26 lakhs), partly set off by saving police personnel (Rs. 7.52 lakhs).  Reasons for the final saving the saving th	g mainly due to non-x	nation of pay		
2070—Other Administrative Service				
107—Home Guards—				
2.02—Home Guards— Border Wing—	· · ·	•		٠
O S R	2,31.38 1,58.89 2.56	_ ; <b>3,92.83</b>	4,30.78 ·	+37.95
Augmentation of provision clearance of pending bills (Rs. 8. (Rs. 3.10 lakhs) and (iii) deployment due to non-fixation of pay and re-	68 lakhs), (11) purchas	e of urgent n	nachinery and Partiviset off	by saving mainly
Reasons for the final ex	scess of Rs. 37.95 lakh	s have not bee	n intimated	(December 1989).
2053—District Administration—		•	•	•
093—District Establishment—				
3.01—District Establishment—				• "
S	10.60	10.60	38.14	+27.54
Reasons for the final exce	ss of Rs. 27.54 lakhs h	ave not been in	timated (Dece	mber 1989).

2055---Police--111-Railway Police-4.01-Railway Police-1.51.98 O 2,13 -16 2,15 -11 Augmentation of provision by Rs. 17.62 lakhs through reappropriation in March 1989 was mainly due to (i) clearance of pending bills for the purchase of machinery and equipment (Rs. 10.91 lakhs), (ii) travelling allowance bills of the force (Rs. 5.30 lakhs) and (iii) payment of telephone and electricity charges (Rs. 1.60 lakhs), partly set off by saving due to economy measures (Rs. 0.53 lakh). Reasons for the final saving of Rs. 1.95 lakhs have not been intimated (December 1989). 2056-Jails-101-Jails-5.01—Central Jails— 0 4.73.89 Ŕ Reduction in provision by Rs. 1.15 lakhs through reappropriation in March 1989 was due to non-drawal of arrears of pay in the revised pay scales (Rs. 4.50 lakhs) and economy measures (Rs. 0.29 lakh), partly set off by excess mainly due to payment of (i) pending bills of electricity, water and telephone charges (Rs. 2.26 lakhs), (ii) revision of pay scales (Rs. 1.14 lakhs) and (iii) medical reimbursement bills (Rs. 0.20 lakh). Reasons for the final excess of Rs. 15.61 lakhs have not been intimated (December 1989). 102-Jail Manufactures-6.01—Central Jails— 0 1,52.99 1.55.14 S Reasons for the final excess of Rs. 2.15 lakhs have not been intimated (December 1989). (v) Saving in charged appropriation occurred mainly under :-Excess-Actual Total Head expenditure Savingappropriation -

1.01-High Courts-3,23 .65 -1.28.24 S

2014-Administration of Justice-

102-High Courts-

Reasons for the final saving of Rs. 1,28.24 lakhs have not been intimated (December 1989).

(In lakhs of rupees)

	<del></del>			
2055—Police—			1	
109—District Police—	,	-	ı	•
2.01—District Police— (Proper)	•	•		
O S R	4.00 4.91 0.10	9.01	4 .90	-4.11
Reasons for the final saving	of Rs. 4.11 lakhs h	ave not been i	atimated (Decen	nber 1989).
104—Special Police—			•	•
3.01—Special Police—		•		
<i>o</i>	2.00	3 <b>.2</b> 6	1 -21	—2 .05
S	· 1.26 ∫			
Reasons for the final saving	of Rs. 2.05 lakhs h	ave not been i	ntimated (Decen	nber 1989).
2070—Other Administrative Services—	•			
107—Home Guards—	•	•	•	
4.02—Home Guards— Border Wing—		,		
. S	1 .50	1 .50		—I .50
The entire provision remained 1989).	unutilised, reasons f	for which have	not been intima	ited (December
Capital:		_		
(vi) In view of the final savin Rs. 30 lakhs obtained in March 19	ng of Rs. 2,63 lakhs 89 proved excessive	in voted grant	, the supplemen	tary grant of.
(vii) Saving occurred mainly under:—			•	
Head (	Tot gras		Actual expenditure	Excess-i- Saving—
		· (In	lakhs of rupees	)
i0\$9—Capital Outlay on Public Works-	<del>_</del>	•	• .	
9—Other Buildings—		•		
SI—Construction—				
.01—Police Stations—	•		•	
	1,70`.00 ๅ	,		
O S R	30.00 48.00	2,48 .00	•••	-2,48.00

Augmentation of provision by Rs. 48 lakhs through reappropriation in March 1989 was for construction of police stations. This reappropriation was injudicious as the entire provision remained unutilised, reasons for which have not been intimated (December 1989).

4216—Capital Outlay on Housing—

01-Government Residential Buildings-

2.107—Police Housing—

O 1,80.00

1,32.00

图1,17.00

-15.00

RJ

Reduction in provision by Rs. 43 lakhs through reappropriation in March 1939 was due to economy measures.

Reasons for the final saving of Rs. 15 lakhs have not been intimated (December 1989).

# (viii) Police Clothing and Equipment Fund-

Expenditure under the voted grant includes Rs. 1,95.23 lakes fransfered to this Fund which is meant for purchase and renewals of clothing and equipment for non-gazetted Police personnel. Government have prescribed different scales of clothing and equipment for various categories of district police force. The amount of annual contribution to the Fund is determined on the basis of total sanctioned strength and the scales applicable to each category of district police force. Receipts from the sale of old stock and recoveries from the members of the force, who lose or cause undue damages to the articles in their possession, are also credited to the Fund.

Rs. 1,80.47 lakhs were spent out of the Fund in 1988-89. The balance at the credit of the Fund at the end of March 1989 was Rs. 60.40 lakhs.

An account of the transactions of the Fund is included in statement no. 16 of the Finance Accounts 1988-89.

	Frant No. 13	Industries		
·	;	Total grant/ appropriation	Actual expenditure	Excess + Saving-
• .		Rs.	Rs.	Rs. ·
			•	-
Revenue :				~
fajor heads:		) }	'	
057—Supplies and Disposals,	•	i		-
230—Labour and Employment,		·		•
851—Village and Small Industries,		1	-	
2852—Industries,	-	, -		
2853—Non ferrous Mining and metallurgical Industries and				
3475—Other General Economic Services	-	1		•
· Voted-		<u>'</u>		
Original`	12,64,86,000	<b>&gt;</b> 10,44,42,00	00 16,52,76,248	+8,34,2
Supplementary	3,79,56,00	, ניט	•	
Amount surrendered during the year				
Charged—		_		
Original	1,10,000	1,10,00	<i>0</i> :··	—1,10,
Supplementary	•	. J	1	
Amount surrendered during the year	•	7		
Capital:			,	
Major heads:	•	•	•	1
4851—Capital Outlay on Village and Small Industries,				
4859—Capital Outlay on Tele- communication and Hec- tonic Industries,				
4885—Other Capital Outlay on Industries and Minerals and	· ·	<u>,</u>	•	•
.6851—Loans for Village and Small Industries	-			
Voted-				
Original ,	15,84,65,00	24,22,93,00	24,57,92,20	0 +34,99
Supplementary	8,38,28,0	oo' j		

		<del></del>		<del></del>
Amount surrendered during the year		•	•	*•
Charged—		•		
Origina <u>l</u>	۲ ۰۰	29,27,000	. 4	29,27,000
. Supplementary	و 29,27,000	25,27,3000		
Amount surrendered during the year		_		
Notes and comments—		•	-	•
Revenue:	_	•		
(i) Excess expenditure of Rs.	8,34,248 over the v	oted grant requires	regularisation.	
(ii) In view of final excess of obtained in March 1989 proved inac	f Rs. 8.34 lakhs,			79.56 lakhs
(iii) Entire charged appropri		tilised.		
(iv) Excess (partly set off by soccurred mainly under the following	aving under other	heads mentioned	in note (v) and	(vi) below)
Head		grant exp	Actual enditure s of rupees)	Excess-I- Saving—
2852—Industries—		,		
80-General-		<i>1.</i>		
800—Other expenditure—				
1.02—Reimbursement of octroi—			•	
0	70 .00	70.00	.1,77 .13	-1,07.13
Reasons for the final excess of Re	s. 1,07.13 lakhs hav	e not been intimated	l (December 19	989). -
2.01—Grant for subsidy for purchase of Land—				
Set offere of Toron		••	0.38	-⊦0.38
Reasons for incurring expen (December 1989).	diture without prov	ision in the above o	ase have not be	n intimated
2851—Village and Small Industries—			•	
3 .102—Small Scale Industries— (Centrally Sponsored Scheme	e)		,	•
,0	5,24,10	4,16.49	4,93 .59	- <i>⊢77</i> .10
S 4.102—Small Scale Industries—	92.39 )			
, O	3,52.60	3,84 .39	3,97.06	-+12.67
S	31 .79	<b>-,-</b>		
5.101—Industrial Estate—	<b>.</b> .			
0 .	1.78	2.32	2 .65	-⊢0 .3
S	0.54 ∫		•	•

<del></del>				
2853—Non-ferrous Mining and metallurgical Industries—	r	;	. <u>i</u>	
02-Regulation and Development of	Mines—	-	•	_
102—Mineral Exploration—	, •	· · · · · · · · · · · · · · · · · · ·	•	•
6.01—Development of Mines and Minerals in Punjab—				
	29.13	29.13	34.69	+5.56
3475—Other General Economic Services—	•		į	•
106—Regulation of Weights and Measures—	٠.	•	; , -	, -
7.01—Administration of Weights and Measures Act—				
0	. 33.97	33.97	35.82	+1.85
Reasons for the final excess (December 1989).	in the above cases (	serial nos. 1 to 7)	have not been int	imated
(v) Saving occurred mainly	under the following I	ieads:— :	*	
Head		Total	Actual	Excess-
	•		kpenditure :	Saving—
		(In la	khs of rupees)	
2851—Village and Small Industries—				
1.103—Handloom Industries—	-		. :	
О .	21 .34	21.34	3 .90	<b>—17.44</b>
2.001—Direction and Administration—			· 'î	,
•	․ 1,87.06 ๅ		1	•
. <b>s</b>	46.23	2,33,29	2,16.05	<b>—17.24</b>
3.104—Handicraft Industries—	1			
ο '·	<i>5</i> 6.18 γ			
S 4.105—Khadi and Village Industries—	5.82	62.00	<b>53.12</b> ;	8.88
4.105—Khadi and Village	•	62.00	53.12	
4.105—Khadi and Village Industries—	. 40.58	62 .00 84 .17	53.12	8 .88 8 .50 ,
4.105—Khadi and Village Industries— O S	•	•	1	
4.105—Khadi and Village Industries—  O  S  5.103—Handloom Industries—	40.58 43.59	•	1	
4.105—Khadi and Village Industries— O S	40.58 43.59	•	1	

				•
3475—Other General Economic Services—				
200—Regulation of other Business Undertakings—				
6.01—Administration of Indian Partnership Act—	•			
o	ן 0.77			
S	2.73	3 .50	1 .04	-2.46
Reasons for the final saving in (December 1989).	the above cases	(serial nos. 1	to 6) have not bee	n intimated
(vi) In the following cases the e	ntire provision r	emained unutilis	sed :—	
Head	,	Total grant	Actual expenditure	Excess +- Saving
		. a	ı lakhs of rupees)	
2852—Industries—		(-		
(Centrally Sponsored Scheme)	•			
80—General—				
001—Direction and Adminis- tration—			;	
1.01—Strengthening of Large and Medium Industries—				
0	1,33 .23	1,33.23	••	—1,33.23
2851—Village and Small Industries—				
2·104—Handicraft Industries— (Centrally Sponsored Scheme)	·	_',		
S	4.31	4.31	••	<b>-4.31</b>
2853—Non-ferrous Mining and metallurgical Industries—		•	ď	
02—Regulation and Development of Mines—	- ,			
102—Mineral Exploration—	•			,
3.01—Development of Mines and Minerals in Punjab—				
o	0.69	0.69		0 <b>.69</b>
Reasons for the non-utilisation (December 1989). Capital:	of.provision (ser	rial nos. 1 to	3) have not been	n intimated
(vii) Excess of Rs. 34,99,200 o	ver the voted gra	nt requires regu	larisation.	
(viii) Entire charged provision	remained unuti	lised.		

(ix) In view of the final excess of Rs. 34.99 lakhs, the supplementary grant of Rs. 8,38.28 lakhs obtained in March 1989 proved inadequate.

(x) Excess (partly set off by saving red mainly under:	ng under other he	rds mentioned	in note (xii) and (xi	ii) below) occur
Head .		iota l grant	Actual expenditure	Excess+ Saving—
3		; (	In lakhs of rupees)	•
4885—Other Capital Outlay on Industries and Minerals—	•	٠.	•	
01—Investment in Industrial , Financial Institutions—	•		120	,
190-Investment in Public Sector and other Under- takings—				
1 ·05—Industrial Estate— Acquisition of Land— (a) Focal Growth Point—			} *	• .
· · · · · · · · · · · · · · · · · · ·	25 50	25 -50	8,26 99	-+8,0149
2.01—Investment in Punjab Financial Corporation—		••		
0	2,40 .00	2,40 .00	3,25 -00	+ 85 ⋅00
6851—Loans for Village and Small Industries—	•			•
102—Small Scale Industries—				·
3 ·07—Loans to new Industries in lieu of refund of sales tax, purchase tax and Inter-State Sales tax—		·	· · ·	-
O .	3,50 .00	3,50 .00	5.98 89	- -+-2,48 ·89
Reasons for the final excess in the (December 1989).	ne above three cas	es (serial nos,	1 to 3) have not b	• ,
(xi) Instances where expenditure	was incurred with	nout provision	of funds are given	below :—
Head	·	Total grant	Actual expenditure	Excess+ Saving—
4007 04 0 4 0		. (I	n lakhs of rupees)	J
4885—Other Capital Outlay on Industries and Minerals—	•		,	
01—Investment in Industrial Financial Institutions—	-		1	•
190—Investments in Public Sector and other Undertakings—			ei	•
1.06—Expansion of Relief unit—	-		•	
(a) Generating set subsidy—	``, 	•	3:66	+3 ·66
2(b)—Acquisition of land—		:.	0 50	-j-0 ·50;

Reasons for incurring expenditure without provision in the above two cases have not been intimated (December 1989).

(xii) Saving occurred under the following heads ;-

Head		Total grant	Actual expenditure	Excess +- Saving—
•	i	(In la	khs of rupees)	•
4885—Capital Outlay on Industries and Minerals—				
190—Investments in Public Sector and other Under- takings—			-	
1.03—Punjab Film and News Corporation—		,	•	
O	5 -00	5 -00	3 -00	2 -00
4851—Capital Outlay on Village and Small Industries—				ı
2 -800—Other expenditure—				1
0	4,13 ·65	4,38-25	4,15.63	22 ·62
<b>S</b> .	24 ⋅60 ∫	7,30 23	4,15 05	22 02
6851—Loans for Village and Small Industries—	•			
102—Small Scale Industries— .				
3-11—Seed/Marginal money Assistance to entre- prencurs under the DIC Programme—	,			
0	41 -00	41 -00	32 <b>&amp;</b> 7	<b>8 ·13</b>
4-11—Seed/Marginal money Assistance to entre- preneurs under the DIC Programme—			-	
(Centrally Sponsored Scheme)	•		-	
0	41 .00	41 -00	32-87	·8·13

Reasons for the final saving in the above cases (serial nos. 1 to 4) have not been intimated (December 1989).

# Grant No. 13—concld.

(xiii) Instances where entire	provision remained	unutilised are g	iven below :—	,
Head	,	Total grant	Actual expenditure	Excess+ Sàving—
	•	(In lakhs	of rupees)	-
4885—Other Capital Outlay on Industries and Miner- als—				
01—Investments in Industrial Financial Institutions—	•	., ,		•
200—Other Investments—			•	ı
1 ·01—Investment in Industrial Financial Institutions—		:		,
s .	. 5,55.23	5,55 ·23	,	<b></b> 5,55 ·23
2 ·02—Punjab State Industrial Corporation—			, .	-
· o	3,00 00	3,00 -00	••	3,00 ·0Ò
6851—Loans for Village and Small Industries—		•	' i	
101—Industrial Estates—		;	1	
3.01 Loans to Industrial Estates—			· ·	
s	2,08 -45	2,08 -45		2,08 -45

which have not been intimated (December 1989).

## Grant No. 14

	14—Information	and Public Relat	ions	_
•		Total grant/ appropriation Rs.	Actual expenditure Rs.	Excess+- Saving Rs.
Revenue:		-	<b></b> -	
Major head:			-	
2220—Information and Publicity		-	•	
Voted—	_			-
Original	3,03,70,000	3,86,32,000	4,08,52,052	. 22 20 05
Supplementary	82,62,000	- 5,00,32,000	4,00;32,032	+22,20,052
Amount surrendered during the year				
Charged—				-
Original	15,000 )		•	
Supplementa <b>r</b> y	}	15,000	•	—15,000
Amount surrendered during the year	•	-	•	1
Notes and conments-		, .		
(i) Excess of Rs. 22,20,052	over the voted	grant requires reg	ularisation.	,
(ii) In view of the final excessobtained in March 1989 proved in		ikhs, the supplen	nentary grant of l	Rs. 82.62 lakhs
Antiqued in Marton 1303 broads in	idequate.	•	,	-
(iii) The entire charged appr This is the 3rd year in succession in w	opriation of Rs.	0.15 lakh remaine larged provision re	d unutilised and wa mained unutilised	s not surrendere and was not
(iii) The entire charged appr This is the 3rd year in succession in w	opriation of Rs. hich the entire ch	arged provision re	mained unutilised	and was not
(iii) The entire charged appr This is the 3rd year in succession in w surrendered.  (iv) Excess (partly set off by	opriation of Rs. hich the entire ch	arged provision re ain other heads n Total grant	mained unutilised	and was not
(iii) The entire charged appr This is the 3rd year in succession in w surrendered.  (iv) Excess (partly set off by s red mainly under:  Head	opriation of Rs. hich the entire ch	arged provision re ain other heads n Total grant	mained unutilised  nentioned in note (  Actual expenditure	and was not  (v) below) occur  Excess+
(iii) The entire charged appr This is the 3rd year in succession in w surrendered.  (iv) Excess (partly set off by s red mainly under:  Head  60—Others—	opriation of Rs. hich the entire ch	arged provision re ain other heads n Total grant	mained unutilised  nentioned in note (  Actual expenditure	and was not  (v) below) occu  Excess+
(iii) The entire charged appr This is the 3rd year in succession in w surrendered.  (iv) Excess (partly set off by s red mainly under:—  Head  60—Others—  001—Direction and Administra-	opriation of Rs. hich the entire ch	arged provision re ain other heads n Total grant	mained unutilised  nentioned in note (  Actual expenditure	and was not  (v) below) occur  Excess+
(iii) The entire charged appr This is the 3rd year in succession in w surrendered.  (iv) Excess (partly set off by s red mainly under:—  Head  60—Others—  001—Direction and Administration—	opriation of Rs. hich the entire ch	arged provision re ain other heads n Total grant	mained unutilised  nentioned in note (  Actual expenditure	and was not  (v) below) occu  Excess+ Saving—
(iii) The entire charged appr This is the 3rd year in succession in w surrendered.  (iv) Excess (partly set off by s red mainly under :—  Head  60—Others—  001—Direction and Administration—  1.01—Direction—  O S	opriation of Rs. hich the entire che saving under cert  1,00.51 17.80 0.01	arged provision reads nother heads nother he	mained unutilised  nentioned in note (  Actual expenditure lakhs of rupees)	and was not  (v) below) occur  Excess+ Saving-
(iii) The entire charged appr This is the 3rd year in succession in w surrendered.  (iv) Excess (partly set off by s red mainly under :—  Head  60—Others—  001—Direction and Administration—  1.01—Direction—  O S R  Reasons for the final excess of	opriation of Rs. hich the entire che saving under cert  1,00.51 17.80 0.01	arged provision reads nother heads nother he	mained unutilised  nentioned in note (  Actual expenditure lakhs of rupees)	and was not  (v) below) occur  Excess+ Saving-  -1-1,09.02
(iii) The entire charged appr This is the 3rd year in succession in w surrendered.  (iv) Excess (partly set off by s red mainly under :—  Head  60—Others—  001—Direction and Administra- tion—  1.01—Direction—  O S R  Reasons for the final excess of	opriation of Rs. hich the entire chesaving under cert  1,00.51 17.80 0.01  of Rs. 1,09.02 lak	arged provision reads nother heads nother he	mained unutilised  nentioned in note (  Actual expenditure lakhs of rupees)	and was not  (v) below) occu  Excess+ Saving-
(iii) The entire charged appr This is the 3rd year in succession in w surrendered.  (iv) Excess (partly set off by s red mainly under :—  Head  60—Others—  001—Direction and Administration—  1.01—Direction—  O S R  Reasons for the final excess of	opriation of Rs. hich the entire chesaving under cert  1,00.51 17.80 0.01  of Rs. 1,09.02 lak	arged provision reads nother heads nother he	mained unutilised  nentioned in note (  Actual expenditure lakhs of rupees)	and was not  (v) below) occu  Excess+ Saving-
(iii) The entire charged appr This is the 3rd year in succession in w surrendered.  (iv) Excess (partly set off by s red mainly under :—  Head  60—Others—  001—Direction and Administration—  1.01—Direction—  O S R  Reasons for the final excess of	opriation of Rs. hich the entire chesaving under cert  1,00.51 17.80 0.01  of Rs. 1,09.02 lak	arged provision reads nother heads nother he	mained unutilised nentioned in note ( Actual expenditure lakhs of rupees)  2,27.34  ntimated (December)	and was not  (v) below) occur  Excess+ Saving-

Reasons for the final excess of R	s. 78.73 lakhs have	not been intimated	(December	1989).
60-Others-	•	•		
101—Advertising and Visual Publicity—		•		
3.01—Community Listening—		,	-	
o <u>.</u>	0.10	0.10	14 .50	+14.40
Reasons for the final excess of R	s. 14.40 lakhs have	not been intimated	d (December	1989).
4.04—Wall Paintings—	,		•	
o .	0.20	0.20	0.70	+0.50
Reasons for the final excess of R	ks. 0.50 lakh have n	ot been intimated	(December	1989).
001—Direction and Administra- tion—			•	
5.03—Strengthening of the Department of Public Relations—			* ? !*	
o	0.10	0.10	1 .70	+1.60
Reasons for the final excess of F	Rs. 1.60 lakhs, have	not been intimated	l (December	r 198 <b>9).</b> ·
6.05—Feed Back studies—				
0	0.10	. 0 - 10	0.63	+0.53·
Reasons for the final excess of R	s. 0.53 lakh have not	been intimated (I	December 198	9).
(v) Saving occurred mainly un	nder: —			
Head	Total grant			Excess + Saving —
		(In la	khs of rupe	es)
60—Others—				
001—Direction and Administration—				
1.02—District Administration—			·	•
O S R	1,06 .70 \\ 17 .68 \\ -0 .01 \\	1,24.37	34 .86	—89 <sup>.</sup> .511
Reasons for the final saving of	Rs. 89.51 lakhs have	e not been intimate	ed (Decemb	e: 1989).
101—Advertising and Visual Publicity—		•	- (Duomo	· .
2.02—Exhibitions—				
, O	ר 20.00			
S	30.00	50.00	••	50 .00-
Reasons for non-utilisation of th	<b>.</b> .	ave not been intim	ated (Decer	nber 1989).

# Grant No. 14—concld.

3.03—Display Advertisement—		<del></del>	<del></del>	
O Š R	14.00 6.00 0.36	20 .36	, <b>4.6</b> 6	15.70
Reasons for the final saving of	Rs. 15.70 lakhs l	nave not been intima	ted ( Decemi	er 1988).
102—Information Centres—		<u>.</u>	-1,	1.000
4.02—Teleprinter lines—				
0	11 .30	` 11.30	3.14	9.16
Reasons for the final saving of	Rs. 8.16 lakhs ha	ve not been intimate	d (Desember 1	98 <b>9</b> ).
106-Field Publicity-				
5.01—Field Publicity—				
0	ך 30. 31	-	<b>.</b>	
S	8.64	39 • 64	31 .55	-8.09
Reasons for the final saving of	Re 8.119 lakhs hav	e not been intimated	i (December 19	89 ).
107—Song and Drama Services—				
.6.01—Song and Drama Services—		,		
0	4.00 ງ	6.50	A 80	
S	2.50	6 · 50	0.39	-6.11
Reasons for the final saving of	Rs. 6.11 lakhs hay	ve not been intimated	d (December 19	)89) <b>.</b>
106—Field Publicity—	ł		-	
7.03—Purchase and Production of Publicity Literature—	•			
<b>o</b> ·	3 .00	3.00	0.54	<b>—2.46</b>
Reasons for the final saving of	Rs. 2.46 lakhs ha	ve not been intimated	d (December 19	(89).
8.02—Television Scheme—				
0 .	2.00	2.00	1.04	0.96
Reasons for the final saving of	Rs. 0.96 lakh hav	ve not been intimate	d (December 19	989).
107-Song and Drama Services-		,	•	
9.02—Light and Sound including sound Broadcasting—				
, 0	3.50	3.50	1 .66	1 .84
Reasons for the final saving of	Rs. 1.84 lakhs ha	ve not been intimate	d (December	1989).

	Grant No. 1		Ромег	
• •			Actual' expenditure	Excess +- Saving
Revenue :	ie -	: Rs.	Rs.	Rs.
Major heads :: :   win	1	· • 3		. lo
2045—Other Taxes and Duties on Commodities and Services,	-		-	- 1
2070—Other Administrative Services	· •		•	• •
2245—Relief on account of Natural Calamities, 2701—Major and Medium Irrigation				•
2702—Minor Irrigation,				•
'2711—Flood Control and Drainage and 2801—Power			·	
Voled—	,			•
Original	1,13,07,28,000	1,79,10,82,000	1,81,45,16,715	+2,34,34,715
Supplementary .	66,03,54,000 J	•		
Amount surrendered during the year (March 1989)	•	,		15,91,000
Charged .	•			
Original	٠٠ رُ	5,83,000		5,83,000
Suppl ementary	5,83,000 ງ		••	
Amount surrendered during the year		,		••
Capital:				
Major heads:		•	•	
4701—Capital Outlay on Major and Medium Irrigation,			• •	
4702—Capital Outlay on Minor Irrigation,				
4711—Capital Outlay on Flood Control Projects,	a <sup>e</sup>			•
4801—Capital Outlay on Power Projects,		•		-
6402—Loans for Soil and Water Conservation,	•			'
6705—Loans for Command Area Development and			,	
6801—Loans for Power Projects				
Original	7,62,94,48,000	# <b>50</b> 04 40 000		
Supplementary	}	7,62,94,48,000	7,82,14,28,699	+19,19,80,6,99
Amount surrendered during the year (March 1989)	•	•	-	42,36,33,000

#### Notes and comments-

#### Revenue:

- (i) Excess of Rs. 2,34,34,715 over the voted grant requires regularisation.
- (ii) In view of the final excess of Rs. 2,34.35 lakhs, the supplementary grant of Rs. 66,03.54 lakhs obtained in March 1989 proved inadequate.
  - (iii) The entire charged provision remained unutilised.
- (iv) Excess (partly set off by saving under other heads mentioned in note (vi) and (vii) below) occurred mainly under the following heads:—

Head			Total grant	Actual expenditure	Excess + Saving—
2245—Relief on account of Natural Calamities— 02—Floods. Cyclones etc.—		•		(In lakhs of rupees)	
122—Repairs and restoration of damaged Irrigation and flood control works—  1.01—Repairs and restoration of	·.		•	,	
damaged Irrigation Works—	-	,			
S	20,00.00		20,00.00	34,45.38	+14,45.38
2.07—Repairs and restoration of damaged Government Office Buildings—					
S	27.00		27.00	1,06 .97	+79.97
<ul> <li>2701—Major and Medium Irrigation—</li> <li>01—Major Irrigation —</li></ul>	-			•	
o	2,80 .00		2,80 .00	6,29 .57	+3,49.57
141—Sutlej Yamuna Link Canal Project—				•	•
4.07—Other expenditure including interest—					
o	1,11.44.7		• • • • •		
S	1,19.81		2,31 .25	4,95 .54	+2,64.29
101—Sirhind Canal System— 5.06—Suspense—	•				
0	19.00	4	19.00	1,26.64	+1,07.64
102—Upper Bari Doab Canal System— 6.06—Suspense—				1	
R	7.00		<b>§7.00</b>	<b>96 .</b> 96	4.89.96
. Funds were provided through reap	propriation	in Marc	h 1989 for cl	earance of outstanding	g liabilities.

104-Harike Proj		•		•	152 W. C.
	ect—	,	•		, 9)
7.06—Suspense—			ન	•	•
0	•	10:00	20.00	99.67	+79.67
J. R	•	10.00 5	et M		73 77 (1)
Augmentati	ion of provision by tanding liabilities.	ts. 10 lakhs thro	ugh reappropriation	n in March 19	89 was due to
1125 Lining of			•	•	)
8.07—Other ex interest—	penditure including	•			
Ò	A STATE OF THE PARTY OF THE PAR	<sup>™</sup> 10,81 .92 <b>\</b>	11,97.01	12,78 .93	-+84.92
S		1,15.09	· van c det	AUSAR A	3. L. 41. get
111—Sidhwan C	Canal System-	•			' * " '
9.03—Execution-					•
'S		14.72	14.72	88.06	+73.34
	llev Brojests'		•	. , ,	
103—Sutlej Va					
_	expenditure—	47.38	47 .38	1,14.82	+67.44
0	. ,	47.36		व्यवसम्बद्धाः	
114—Beas Proje	ect	,	-		
11. Unit-II—	•			•	-
Unit-II—		1,74.16 ]	1 65 00	2 32 68	- -4-66.78
O· R		<b>—8.26</b> }	1,65.90	2,32.68	-+-66.7 <u>8</u>
O · R Reduct	ion in provision by Rs. t (Rs. 10.36 lakhs), part ince to Government	—8.26 }  8.26 lakhs throughly set off by excess	h reappropriation i	in March 1989 v	was due to-post
R Reduct remaining vacan dearness allows	t (Rs. 10.36 lakhs), part ince to Government Iain Line Canal	—8.26 }  8.26 lakhs throughly set off by excess	h reappropriation i	in March 1989 v	was due to-post
R Reductive remaining vacan dearness allower	t (Rs. 10.36 lakhs), part ince to Government Iain Line Canal	—8.26 }  8.26 lakhs throughly set off by excess	h reappropriation i	in March 1989 v	was due to-post:
R Reductive remaining vacandearness allowers  112—Bhakra M System—	t (Rs. 10.36 lakhs), part ince to Government Iain Line Canal	—8.26 }  8.26 lakhs throughly set off by excess	h reappropriation i	in March 1989 v	was due to-post
R Reductive remaining vacandearness allows  112—Bhakra M System— 12.06—Suspense  O 115—Bhakra I B.B.M.B.	t (Rs. 10.36 lakhs), part ince to Government  Iain Line Canal  —  Dam Administration	—8.26 } . 8.26 lakhs throughly set off by excess employees (Rs. 2.	h reappropriation i due to revision of pa 10 lakhs).	in March 1989 vay scales and gr	was due to-postant of additiona
R Reductive remaining vacandearness allows  112—Bhakra M System— 12.06—Suspense  O 115—Bhakra I B.B.M.B. 13. Unit-I.	t (Rs. 10.36 lakhs), part ince to Government  Iain Line Canal  —  Dam Administration	-8.26 }  8.26 lakhs throughly set off by excess employees (Rs. 2.)	h reappropriation i due to revision of pa 10 lakhs).	in March 1989 vay scales and gr	was due to postant of additional
R Reductive remaining vacandearness allows  112—Bhakra M System— 12.06—Suspense  O 115—Bhakra I B.B.M.B.	t (Rs. 10.36 lakhs), part ince to Government  Iain Line Canal  —  Dam Administration	-8.26 } . 8.26 lakhs throughly set off by excess employees (Rs. 2.)	h reappropriation i due to revision of pa 10 lakhs).	in March 1989 vay scales and gr	was due to-post ant of additiona
R Reductive remaining vacand dearness allows  112—Bhakra M System— 12.06—Suspense  O 115—Bhakra I B.B.M.B. 13. Unit-I. O 80—General—	t (Rs. 10.36 lakhs), part ince to Government Iain Line Canal e— Dam Administration	-8.26 }  8.26 lakhs throughly set off by excess employees (Rs. 2.)	h reappropriation i due to revision of pa 10 lakhs).	in March 1989 vay scales and gr	was due to postant of additional
R Reductive remaining vacand dearness allows  112—Bhakra M System— 12.06—Suspense  O 115—Bhakra I B.B.M.B. 13. Unit-I. O 80—General—	t (Rs. 10.36 lakhs), partince to Government  Iain, Line Canal  —  Dam Administration  —  and Investigation—	-8.26 }  8.26 lakhs throughly set off by excess employees (Rs. 2.)	h reappropriation i due to revision of pa 10 lakhs).	in March 1989 vay scales and gr	was due to post ant of additiona +53.22
R Reductive remaining vacandearness allows  112—Bhakra M System— 12.06—Suspense  O 115—Bhakra I B.B.M.B. 13. Unit-I.  O 80—General— 005—Survey and	t (Rs. 10.36 lakhs), partince to Government  Iain, Line Canal  —  Dam Administration  —  and Investigation—	-8.26 }  8.26 lakhs throughly set off by excess employees (Rs. 2.)	h reappropriation i due to revision of pa 10 lakhs).  16.25	in March 1989 ay scales and gra	was due to postant of additional +53.22
R Reductive remaining vacand dearness allows  112—Bhakra M System— 12.06—Suspense  O 115—Bhakra I B.B.M.B. 13. Unit-I.  O 80—General— 005—Survey and 14.01—Direction	t (Rs. 10.36 lakhs), partince to Government  Iain, Line Canal  —  Dam Administration  —  and Investigation—	-8.26 }  8.26 lakhs throughly set off by excess employees (Rs. 2.)  16.25	h reappropriation i due to revision of pa 10 lakhs).	in March 1989 vay scales and gr	was due to poste ant of additiona +53.22

004Research-		,		······································
15.02—Research—				
o ' .	56 .41	56.41	83.01	+26.60
01—Major Irrigation— Commercial—	•			
103-Sutlej Valley Project-				
16 .06Suspense		٠. ١.		
O	9.00	°9.00	. 31.62	- <b>⊢22</b> .62
118-Shah Nahar Feeder Project-		•		
17.08—Works expenditure—	•	•		
0 .	24.00	<b>24.00</b> 1	1 39.70	- <u>+</u> 15.70
109—Shah Nahar Canal System—	1		,	
18.08—Works expenditure—	·	•		
C .	8 .92	8.92	22.15	- <b>⊢13 .23</b>
115—Bhakra Dam Administration B.B.M.B.—		,	•	
19. Unit-III.				•
ο ,	18.71	18.71	. 27.82	+9.11
04—Medium Irrigation—		_	•	
Non-Commercial—		•	•	
101—Checking of Nullahas and Rivers-	_			
20.04—Store Procurement— (Execution)			,	
, <b>o</b> .	' 13.47		ào o4	. 0 20
<b>S</b> .	7.18	20,65	29.04 	+8.39
01—Major Irrigation— Commercial—				
110-Bist Doab Canal System-	-			-
121.06—Suspense—			•	
0	2.00	2.00	9.86	<b>-</b> ⊢7.86
121—Utilisation of surplus Ravi Beas V	Water—			
22.07—Other expenditure including into	erest—	•		
<b>o</b> ,	53.01 ڳ	58.99	66.15	+7.16
S	خ.98 <sup>٠</sup> کا	J0.77	UU.13	7/10

<del></del>	- <del> </del>			
103—Sutlej Valley Projects—				
23,02—Supervision—	i		i.	
. 0	, 3.03 J		,	
S	0.56	3.59	6 -92	+3.33
101—Sirhind Canal System—	<b>!</b>	•		
24.07—Other expenditure including in	nterest—			
o · `	72.00 J.			
· <b>S</b> -	0.09	, 72,09	73.75	+1.66
109—Shah Nahar Canal System—	'	•		
25.03—Execution—	· i·	•	. •	
o r	27.28 ]			1
`s .	1.73	29 -01	30.40	+1.39
101—Sirhind Canal System—	!	•		
26.02—Supervision—	!			
0	18.19			,
' S	1.53	19.72	20.87	+1.15
118—Shah Nahar Feeder Project—		•	•	
27 ·03—Execution—	. ]	4		
.0	13.94	ť	,	•
R	—0.08 J	1 <b>3.86</b>	14.95	$+1.09^{\prime}$
109—Shah Nahar Canal System—	<u>,</u>	•	• ·	
28.02—Supervision—	١.	•		_
•	13	•		•
. 0	1,12 j			
Š	0.20 }	1.32	2.10	+0.78
Reasons for the final excess (December 1989). 2711—Flood Control and Drainage	in the above cas	ses (serial nos. 1 to	28) have not b	een intimated
03-Drainage-	' '	1	• .	-
103—Civil Works—	-			
29.08—Works expenditure—	.1		,	
O expenditure—	1 21 00 3		· · · · · · · · · · · · · · · · · · ·	
S	.2,31.00 } 50.00 }	2,81.00	5,11.78	+2,30.78
	-	1 Innua m=4 E = = =		_
Reasons for the final excess of	, 479, 473V./O IRK <u>N</u> 8	nave not been intig	nated (Decembe	r 1989).

		•			
270	2—Minor Irrigation—			<del></del>	<del> </del>
02-	-Ground water-				
005	i—Investigation—			•	
30.0	01—Direction—				
	<b>o</b> '	ر 3.00			
	R ,	1.03	4.03	1,54.01	+1,49.98
revi	Augmentation of provision by ision of pay scales.	Rs. 1.03 lakhs thr	ough reappropri	ation in March l	989 was due to
	Reasons for the final excess of	Rs. 1,49.98 lakhs	have not been in	timated (Decem	ber 1989).
103	—Tube wells—		•		•
31.0	OI—Installation of Tubewells under Co-operation Assistance Scheme	Technical			
	R	47.98	47.98	47.98	••
	Funds were provided through r	eappropriation in	March 1989 due	to revision of pa	aý scales.
06–	Installation of 150 Tubewells alor branch to augment irrigation supp Upper Bari Doab Canal Tracts—	ng main plies from		·	•
32.	Interest-			•	
	R	18.84	18.84	21.70	-1-2.86
	Funds were provided through a	reappropriation in	March 1989 to	cover interest lia	ıbi litics. ı
	Reasons for the final excess of	Rs. 2.86 lakhs hav	e not been intim	ated (December	1989).
33.0	04—Installation of Deep Tubewells i Block, Hoshiarpur—	n Mahalpur		,	
	R	21.40	21.40	21.40	•••
	Funds were provided through r	eappropriation in	March 1989 due	to revision of p	ay scales.
05–	-Installation of 96 Tubewells in Sh District Jalandhar	ahkot Block,			
34.	Interest-			,	
	R	4.58	4.58	4.57	0.01
	Funds were provided through	reappropriation i	n March 1989 to	o meet interest l	iabilities.
01-	-Surface Water-		•		
102	Lift Irrigation Scheme—				
01-	-Ravi and Sakki Nalah Area-	-	<b>,</b> ·		
35.0	01—Direction—				
	0	11.17 كى	12.46	13.24	0.78
	R	1.29	14.40	13.24	

Augmentation of provision by Rs. 1.29 lakhs through reappropriation in March 1989 was due to revision of pay scales.

Reasons for the final e	xcess of Rs. 0.78	lakh have	not been	intimated (Decemb	er 1989).
2045—Other Taxes and Duties and Services—	on Commodities	İ			•
103—Collection Charges— Electricity Duty—			,		
36.01—Electricity Duty—	•			•	ı
0	1.70	j	. ,	•	
S	0.33	.}	2.03	. , 2,91	+0.88
Reasons for the final	excess of Rs. 0.88	lakh have n	ot been	intimated (Decembe	r 1989).
(v) Instances where exper	diture was incurre	d without p	rovision (	of funds are given b	elow:—
Head	•	٠.	Total	Actual	Excess+
	•		grant	expenditure	Saving—
2701—Major and Medium Irri	gation—√	•	•	(In lakhs of rupees)	
01—Major Irrigation— Commercial—					
114—Beas Project—	i		Ì		
1. Other expenditure—	• •	•	•		
, 0	• .			2,55.24	-+2,55.24
122—Sirhind Feeder Project—		, ,		_,	( 2,55,21
2.03—Execution—	i 1	•			
<b>o</b> .		•	. •	2,02,36	+2,02.36
03—Medium Irrigation — Commercial—		•			
112—Providing Irrigation facilit únder S.Y.L. Project—	ies to Punjab area	S	:		۴
3. Interest—	•				
. 0				1,99.28	+1,99.28
01—Major Irrigation— Commercial—		•	••	1,77-20	<del>-1</del> -1,79,20
115 Bhakra Dam Administration Unit-I—	B.B.M.B.	,	•		
4.06—Suspense—		-			
0			٠	1,77.09	+1,77.09
03—Medium Irrigation— Commercial—		•	- •		71,11103
103-Extension a d Improvement	of Shah Nahar—				
5. Interest—	,				
•			10.0	'59.63	J 50 63
	. '1	•	4.	47100	+59,63

——————————————————————————————————————			1	
01—Major Irrigation— Commercial—	-			
109—Shah Nahar Canal System—				
6.06—Suspense—				
0	••	••	56.92	+56.92
114—Beas Project— Unit-II-				
7.06—Suspense—	-		•	
0	<u> </u>		50,73	-i-50.73
111—Sidhwan Canal System—				
8.08—Works expenditure— ,				
0		•••	48.83	+48.83
800—Other expenditure— 9.07—Interest charges—		•		
О .			26.90	-1-26.90
80—General— 004—Research— 10.06—Suspense—	·			
0.	11		26.35	+26.35
04—Medium Irrigation— Non-Commercial—		**	20.20	
101—Checking of Nullahas and Rivers-		•		ι
11.07—Maintenance—	•	1		
О ,		••	22.59	<b>-</b> ⊦22,59
01—Major Irrigation— Commercial—				:
113-Makhu Canal System-	•			
12.08—Works expenditure—		•	•	
.0	••	<i>•</i>	21.00	-j-21. <mark>0</mark> 0
114—Beas Project— Unit-I		•		
·13.06—Suspense—			_	
0	••	, .	20.56	-⊦20 ·56
03—Medium Irrigation— Commercial—		·	1 '	•
116—Construction of acquaduct-cum-V RD 29500 of Dhudal Branch, Cro	'R Bridge at ossing Ghaggar Rive	er—		
14. Interest—		٠	·	
O .	**	, .	13,09	- <del></del> 13.09
	•			

<del></del>				
105—Construction of New Distributries Min	or—			
15. Interest—	, 1,			
, 0 ,	•••	••	11,00	- <u>-</u> -11,00
01—Major Irrigation— Commercial—				
101—Sirhind Canal System—			•	
16.13—Pensionary charges—	-			•
o	••	•••	10.92	+10.92
03—Medium Irrigation— Commercial—			•	
108—Directorate of Water Resources Kandi shed and Area Development Project—	Water-	-		
17. Interest—				
0	`.		10.23	+10,23
01—Major Irrigation— Commercial—	•			
102—Upper Bari Doab Canal System— .	. '	a v		
18.13—Pensionary charges—		•		
0	;		6.94	<b>-</b> ∔6.94
111—Sidhwan Canal System—		•		1-0.54
19.06—Suspense—			•	•
o '	,		5.10	+5′.10
115—Bhakra Dam Administration B.B.M.B.— Unit-III—	<b>-</b> ;		5110	, .
20.06—Suspense—	i	•		•
0	,	•	- 4.07	. 4 05
03—Medium Irrigation— Commercial—		••	· <b>4.9</b> 7	4.97
101-Extension of Non-perennial Irrigation to Areas in U.B.D.C.	;		•	•
21. Interest—	5., j.		:	
<b>o</b> .	  -		A 50	. 4.50
01—Major Irrigation— Commercial—	, ,	•• •	4.58 <sub>.</sub>	<b>+4.58</b>
122—Sirhind Feeder Project—				•
22.13.—Pensionary charges—	<b>).</b>			
Ω		•	4.15	
•	••	• • • • • • • • • • • • • • • • • • • •	4.10	+4-10

23.02—Supervision—		,	<del></del>	1
0	••		2 -41	+2-41
110—Bist Doab Canal System—			, - 12	T4-41
24.13—Pensionary charges—			• •	
o <sub>.</sub> .	••	••	2.19	· +2·19
103—Sutlej Valley Projects			<del></del>	
25.13—Pensionary charges—				
0	• •	••	2.02	+2.02
04—Medium Irrigation— Non-Commercial—				1
101—Checking of Nullahas and River—				
26.06—Suspense—				
0		4.	1 •94	<b>+1</b> •94
111—Sidhwan Canal System—				
27.13—Pensionary charges—				
o '	• •	**	1 • 76	+1.76
03—Medium Irrigation— Commercial—		•		
109—Raising Lining of Bhakra Main Canal for providing free Board—	•			
28. Interest—		•		•
o ·	••	••	1 -12	+1.12
117—Providing Irrigation facilities to erstwhile State of Malerkotla—				
29. Interest—		,	•	
O	• •	••	ī ·06	<b>+1 ⋅06</b>
115—Running of Basantpur Canal—		••	1 00	71,00
30. Interest—				
. 0		••	1 -03	+1.03
01—Major Irrigation— Commercial—		••		, <del>+</del> 1.03
112—Bhakra Main Line Canal System—				
31.13—Pensionary charges—		,		
0	••	1	0 -68.	+0.168
109—Shah Nahar Canal System—	••	<i>:</i> •	U-001	₹-0.100
32.13—Pensionay charges—		` . ` `		
O			0.65	' +0·65
_	• •	**	C0.03	כסי ט-וָּי

·		<u> </u>	
03—Medium Irrigation— Commercial—	"	<u>.</u>	
106-Modernisation of existing Canals-		•	
33. Interest—	,		•
o		0 -62	+0.62
114—Canalisation of Navin and Mughali K	ulhs— ,		•
34—Interest—			
0		0.60	+0.60
01—Major Irrigation— Commercial—			
111—Sidhwan Canal System—			,
35.05—Machinery and Equipment—	· .		
0		0.58	+0.58
118—Shah Nahar Feeder Project—		•	
36.07—Other expenditure including interest—		•	,
0		0 • 56	÷0·56
2245—Relief on account of Natural Calamit	ies—		1000
02—Floods, Cyclones etc.—			
37.800—Other expenditure—	:	1	
o .,		89 <u>:</u> 26	.+89 -26
2711—Flood Control and Drainage—	\ \ \ \ \ \ \ \ \ \ \ \ \ \ \ \ \ \ \	÷ (==	1,1105 20
03—Drainage—	•		
103—Civil Works—			
38.07—Maintenance—			
<b>o</b> .	in the second se	55 -82	+55.82
39.01—Direction—			
О ,		11 -13	+11 -13
2801—Power—		<b>.</b>	,
80—General—	i it		
40.800—Other expenditure—	11		•
· 0	- 4.	 3 •85	. · -+3∙85
Reasons for incurring expenditu have, not been intimated (December 1989).	without provision in the al		nos. 1 to 40)

١,

	- 1/ 6			
(vi) Saving occurred	mainly under the follow	ving heads:	<del>_</del>	
Head	-	Total grant	Actual expenditure	Excess + Saving—
		. (	In lakhs of rupees)	
2245—Relief on account of Nat	tural Calamities—	-		•
02—Floods, Cyclones etc.—				
122—Repairs and restoration of and flood control works	damaged Irrigation			
1.02—Repair and restoration of protection works—	damaged flood			
s ·	15,00 ·00	15,00 -00	4 -99	14,95-01
Reasons for the final	saving of Rs. 14,95.01 lal	khs have not	been intimated (De	cember 1989).
2701—Major and Medium Irr	rigation—			
02—Major Irrigation— Non-Commercial—				
101—Sutlej Yamuna Link Can	al Project—			·
2.03—Execution—			• .	
0	3,03.90	4.00.0	9 - 0.71	-4,78 .08
S R	1,68.00 } 6.89 }	4,78 -7	9 - 0.71	<del></del>
revision of pay scales (Rs. 7.89	sion by Rs. 6.89 lakhs the lakhs), partly set off by	A 2status gree	то ссополну тесяч	160 (XE) 1 101-2).
Reasons for the final	saving of Rs. 4,78.08 la	akhs have r	not been intimated	(December 1989).
01—Major Irrigation— Commercial—				ı
104-Harike Project-				
3.02—Execution—				
O	1,97.36 ٦ ر	2,34 -0	2 6:08	<b>2,27</b> ·94
S	<b>36.6</b> 6 )	<i>L</i> <sub>9</sub> J∓ '0.	2	
Reasons for the fina	l saving of Rs. 2,27.94	lakhs have	not been intimated	l (December 1989).
119—Rajasthan Feeder— (Punjab Portion)				
4.08—Works expenditure—			•	
0	ر 98-00 ک	1,78 (	n 0.	20 —1,77 ·80
9	80.00			
Bossons for the final	saving of Rs. 1,77.80 lak	hs have not	been intimated (De	cember 1989).
112—Bhakra Main Line Cana. System—				
5.03—Execution—	3,61.62			
0	93 - 51	4,55	13 3,03	.81 —1,51 ·32
~	77.06			

	Reasons for the final saving of	Re 1 51 32 lakhe	have that been inti-	mated ( Decembe	= 1020\
	•	173, 1,511.52 10ALIS	upac inor occur turn	mateu ( Decembe	1 1909).
	ajor Irrigation— on-Commercial—		•	•	
	utlej Yamuna Link Canal roject— ,	٠,			
6.01—I	Direction—	• •	•		-
0	,	<b>76</b> ⋅14 )			
S R		7·31 3·07	86 ·52 ∕	0 -02	86 ⋅5
revision	Augmentation of provision by of pay scales (Rs. 6 lakhs), par	Rs. 3.07 lakhs throatly set off by savin	ough reappropriations due to economy	on in March 198 measures (Rs. 2	39 was dué t 2.93 lakhs).
80Ger	Reasons for the final saving of neral—	Rs. 86.50 lakhs hav	e not been intimat	ed (December 19	989). (
005—Su	rvey and Investigation—	•	••		
7.02—E	Execution	,			
o o	, •	72 -49. <u>]</u>		à	
S R		14·41 } 0·81 }	. 86-09	6.06	<b>—80 ⋅0</b> 3
nomy n	Reduction in provision by Rs. (neasures (Rs. 0.96 lakh), partly	0.81 lakh through r set off by excess d	eappropriation in ue to revision of p	March 1989 was ay scales (Rs. 0.	s due to eco 15 lakh).
	Reasons for the final saving of	Rs. 80.03 lakhs hav	e not been intimate	ed (December 1	989).
	jor Irrigation— nmercial—		. '	•	·
112—Bh Sys	akra Main Line Canal stem—		•		•
8.08—W	Vorks expenditure—	•	•	<b>'</b> •	
0	ı	2,21 -42 )	_		
S		37.58	2,59 -00	1,89 06	<b>—</b> 69 ∙94
	Reasons for the final saving of	Rs. 69.94 lakhs ha	ve not been intim	ated (December	1989).
	ng Canal System—	,			
	orks Expenditure—	٠,		•	•
0		47 •25 ٦	*		• •
S		20 · 19	67 -44	0 - 10	67 •34
<u>:</u>	Reasons for the final saving of R	, ,	not been intimate	d Occember 16	10A)
0—Gene		,		a (Decetimer 1)	709 <i>)</i> .
	ection and Administration—			•	
0.01—D	irection— Common Establishment)		•	,	
0	·	1 99 .10 \			
<b>S</b> .		1,99 ·10 }	2,05 · 69	1,64 -57	<b>41 ⋅12</b>
R	Reasons for the final saving of D	J 55 J			

01—Major Irrigation— Commercial—				
114—Beas Project—		-		•
11-Unit-I				•
O S R	39 ·90 41 ·18 8 ·26	89 •34	47 - 14	—42 · <b>20</b>
Augmentation of provision by revision of pay scales and grant of ad lakhs), partly set off by saving due				was due to es (Rs. 8.99
Reasons for the final saving of			<del>-</del>	89).
101-Sirhind Canal System-			•	
12-03—Execution—		,	:	
0	4,46.12 ]		•	
<b>S</b>	1,06·13	[]′5,52 ⋅25	<u>.]</u> 5,25 ·05	<b>27 -20</b>
Reasons for the final saving of	Rs. 27.20 lakhs hav	ve not been intima	ted (December 198	9). ,
04—Medium Irrigation— Non-Commercial—			•	
101—Checking of Nullahas and Rive	ers—			* (
13.05—Machinery and Equipment—				
0 .	23 -68	· -23 •68	0.04	23 · 64
Reasons for the final saving of	Rs. 23.64 lakhs hav	e not been intima	ted (December 19	89).
80—General—.				•
005—Survey and Investigation—		•		
14.08—Works Expenditure—				
0	28.01 )			
R	.—20.87	7.14	6.54	0 ,60
Reduction in provision by Rs. eduction in establishment.	. 20.87 lakhs throu	gh reappropriation	n in March 1989	was due to
01—Major Irrigation— Commercial—			•	•
115—Bhakra Dam Administration B.B.M.B.—				
15. Unit-II	•			
0	ح 3.77	<b>22 .88</b>	2.52	20 .36
. <b>S</b>	19.11	. 44.00	4.34	20.30

Reasons for the final saving of Rs. 20.36 lakhs have not been intimated (December 1989).

		<del></del> -		
102—Upper Bari Doab Canal System—	,		-	
16.03—Execution—		í		
<b>o</b> `	3,42.71	3,54 .66	3,38 .36	<b>—16.3</b> 0
S	11 .95	5,54.00	: :	-10.50
Reasons for the final saving	of <b>Rs. 16.3</b> 0 lakhs ha	ve not been intima	ated (December 1	989).
110-Bist Doab Canal System-				
17.03—Execution—				
0	86 .43 <b>7</b>	1,22 .98	1,09.56	<b>—13.42</b>
S	. 36.55 ∫	1,22,30	1,07.50	—15 ·72
Reasons for the final saving o	of Rs. 13.42 lakhs ha	ve not been intima	ated (December 19	89).
102—Upper Bari Doab Canal System—	,			•
18.08—Works expenditure—.				
o . '	89 .29	89 .29	<i>77</i> .96	—11.33
Reasons for the final saving	of Rs. 11.33 lakhs ha	ve not been intima	ated (December 19	989). '
113—Makhu Canal System—	•		•	-
19.03—Execution—	•	•		
S	15.80	15.80	10 <b>.09</b>	<b>—5.7</b> 1
Reasons for the final saving	of Rs. 5.71 lakhs ha	ve not been intima	ted (December 19	989).
104—Harike Project—				
20 .02—Supervision—	•			
0	4 .59 کی۔	4.64	0.09	A 55
S	0.05	710-7	0.07	— <b>4 .</b> 55
Reasons for the final saving of	Rs. 4.55 lakhs have	not been intimate	d (December 1989	)).
102—Upper Bari Doab Canal System—			•	
21.05—Machinery and Equipment—	,	•		
0	4.00	, 4.00	1 .60	<b>—2.4</b> 0
· Reasons for the final saving of	Rs. 2.40 lakhs have	not been intimated	(December 1989)	-
80—General—	•			
005—Survey and Investigation— ,				
22.03—Supervision—	•			
· 0	9 .30 }	. ' 10 .42	7.88	
R .	1.12 5			4.34

Augmentation of provision by Rs. 1.12 lakhs through reappropriation in March 1989 was due to revision of pay scales (Rs. 1.68 lakhs), partly set off by saving due to reduction in establishment (Rs. 0.56 lakh).

<del></del>				
Reasons for the final saving of	of Rs. 2.54 lakhs ha	ve not béen intime	ated (December	1989).
2711—Flood Control and Drainage— 01—Flood Control— 23 .103—Civil Works—				
0	1,27.92	16,27 .92	13,24 .35	3,03.57
\$	15,00.00 5		. 1/25 - 1	- 1000)
Reasons for the final saving o	of Rs. 3,03.57 lakhs	have not been inti	nated (Decembe	er 1989).
03—Drainage—				
103—Civil Works—	-			•
24.03—Execution—		•		
0	3,13.55	4,45 . <b>33</b>	3,98.38	-46.95 <sup>-</sup>
S	1,31.78 ∫,	.,,,,	- <b>4</b> - 1 - 1	
Reasons for the final saving	of Rs. 46.95 lakhs h	ave not been intin	nated (Decembe	r 19 <b>8</b> 9).
25.02—Supervision—				-
0	8.54	8.54	0.57	-7.97
Reasons for the final saving	of Rs. 7.97 lakhs h	eve not been intima	ited (December	1989).
2702-Minor Irrigation-				
02—Ground water—				
103—Tube wells—				
26.03—Running and Maintenance of Tubewells by Punjab State Tubewell Corporation—				
0 , _	6,50.00	6,17.00	4,71 .52	1,45.48
R	<b>—33.00</b> ∫	0,17.00	7,71 152	
Reduction in provision by Reconomy measures.	. 33 lakhs through	reappropriation in	March 1989	was due to
Reasons for the final saving of	of Rs. 1,45.48 lakhs	have not been inti-	mated (Decemb	er 1989).
27.07—Other charges— Interest—Interest on Tubewell Schemes—				
0	ې 92 .80			
R `	<b>—92.80</b> ∫	.*	'?	••
. Withdrawal of the entire processor way measures.	ovision through r	eappropriation in	March 1989	was due to
28.02—Reclamation of Rakkar and Thur Area—				
0	11.17	8.77	4.46	4.31
R	<b>2.40</b> ∫	<b>.</b> (11)	•	

Reduction in provision by Rs. 2.40 lakhs through reappropriation in March 1989 was due to

economy measures. Reasons for the final saving of Rs. 4.31 lakhs have not been intimated (December 1989). (vii) In the following cases, the entire provision remained unutilised :--Head Total Excessgrant expenditure Saving-(In lakhs of rupees) 2701-Major and Medium. Irrigation--General-001-Direction and Administration-1.02—Technical Control and Supervision-(Common establishment) 1,61.49 2,10.98 2,10.98 49.49 02—Major Irrigation— Non-Commercial-101-Sutlej Yamuna Link Canal Project - · 2.02—Supervision— 1,88.63 -1,88..63 Augmentation of provision by Rs. 3.15 lakhs through reappropriation in March 1989 was due to implementation of the recommendation of the Third Pay Commission (Rs. 13.22 lakhs), partly set off by saving due to economy measures (Rs. 10.07 lakhs). 80—General— 800—Other expenditure-3.03—Mukerian Hydel Project— 1,50.78 1,50.78 **—1,50 .78** 01-Major Irrigation Commercial-152—Providing Irrigation facilities to Punjab Area under S.Y.L. Project-4.07—Other expenditure including interest-0 1,06.95 -1,06.95 81.59

			<del></del>	
80—General—			•	•
800—Other expenditure—		, ,	•	_
5.02—Anandpur Sahib Hydel Project—		,		•
0	86 .94	86:94		. —86.94
119—Rajasthan Feeder— (Punjab Portion)	•		•	
6.03—Execution—			• .	
. O S . R	49.13 9.00 2.43	60 .56	•••	—60 .56
Augmentation of provision by Reto revision of pay scales.	s. 2.43 lakhs thro	ugh reappropriatio	on in March 19	989 was due <sub>.</sub>
118-Shah Nahar Feeder Project-				•
7.06—Suspense—			•	
О ,	50.00	50 .00		50 .00
80—General—				
004—Research—				•
Pilot Demonstration—. 8.08—Works expenditure—		,	•	,
0	30.00 γ	•	• ,	٠,
R.	_4.32 }	25.68	· · · · · · · · · · · · · · · · · · ·	<b>—25</b> .68
Reduction in provision by Rs. 4. nomy measures.	32 lakhs through	reappropriation in	ı March 1989 w	as-due to eco-
80-General-				
800 Other expenditure—	ı		-	
9.05—Establishment cost of Hydel Administration recoverable from P.S.E.B.—	•			
· <b>s</b>	21 .70	21 .70	<b></b>	<b>—21 .70</b>
10:01—Investigation of New Schemes—				
o '	14.09 .	14.09		~ —14.09
004—Research— Pilot Demonstration—			•	
11.03—Execution—	•			-
0	۔ خ 8.15	10.95	•	—10.95
R -	2.80	10.73		10.55
				1

Augmentation of provision by Rs. 2.80 lakhs through reappropriation in March 1989 was due to revision of pay scales (Rs. 3.06 lakhs), partly set off by saving due to economy measures (Rs. 0.26 lakh).

<del>, ,</del>	<del></del>	<del></del>	<del></del>	
01—Major Irrigation— . Commercial—		3	,	-
119—Rajasthan Feeder— (Punjab Portion)			•	
12.01—Direction—		_		•
O S R	3.59 1.14 0.62	5.35		5.35·
Augmentation of provision by I revision of pay scales.	Rs. 0.62 lakh thro	ugh reappropriatio	n in March 1989	was due to
101—Sirhind Canal System—	•	,		
13.04—Medical—	. •	`		•
<b>O</b> .	2 .95 }	3 .34	.•	<b>—3</b> .34
S	0.39	3.34	• •	—: .3 <del>4</del>
112—Bhakra Main Line Canal System—		•	•	1
14.04—Medical—		•	•	
· o	2.90 ๅ		•	
<b>s</b> ·	0.13	3.03	••	3.03
80—General—	ا			r
004Research	ı	•	•	•
•	. ;			•
Pilot Demonstration—	• 1	utan Lang		
15.02—Supervision—	,	••	-	
0	. 1 .85 ๅ			,
		3 .37	• ••	<b>—3.37</b>
Ŗ	1.52			
Augmentation of provision by R revision of pay scales.	s. 1.52 lakhs thro	ugh reappropriation	n in March 1989	was due to
01—Major Irrigation— Commercial—	<u>u</u> ;			•
119—Rajasthan Feeder— (Punjab Portion)	· i	•	•	•
16.02—Supervision—				, •
<b>o</b> · ·	י .58 1 .58			;
R ,	0.32	1 .90	••.	<b>—1 .90</b>
103—Sutlej Valley Projects—	1.			·
17.04—Medical—		. •	_	•
0	۱.19 ٦		-	
§	0.13	1.32	•••	-1 .32
÷	\$ < j			•

104—Harike Projects—			-	
18.04—Medical—	1.02.3			
0 `	1.02	1.18	••	-1.18
S	0.16 j ·	•	,	
[10—Bist Doab Canal System—			,	
19 .06—Medical—				
<b>o</b> .	_ 0.87 }	1.06		1.06
s	0.19	2.00	••	
109—Shah Nahar Canal System—	,			•
20.05—Machinery and Equipment—	-1			
o	1 .00	00. 1	••	1.00
119—Rajasthan Feeder (Punjab Portion)			•	
21 .05—Machinery and Equipment—				
0	1 .00	1 .00	••	1 .00
22 ·06—Suspense—				
0	1 -00	1.00	••	1 .00
151—Providing Irrigation facilities to erstwhile State of_ Malerkotla—	•		•	•
23 ·07—Other expenditure including interest—	•			,
O	ر 35∙0	0.88		<b>0 ·88</b>
S	0 ⋅53 }	0.00	••	0 00
150—Basantpur Canal—				
24.07—Other expenditure including interest—			•	
0	0 ∙25	· 0 <i>•</i> 75		<b>0·75</b>
S	0 ⋅50 ∫		••	
120—Madhopur Beas Link Project—				
25 ·02—Supervision—			•	_
0	0 · 70	0 · 70	•••	<b>—0 ·70</b>
800—Other expenditure—				
26.06—Canalisation of Navin and Mughali Kulhs—	•			
ρ	0 -43	0 •60	••	<u> </u>
§	رُ. 1 <sub>.</sub> 17 و		•	-

.)	<del></del>		<del></del>	<del></del>
2711—Flood Control and Drainage—	. • •		• •	
01—Flood Control—	, ,	•		•
001—Direction and Administration—		-	• _	,
27 01—Direction—	-		•	•
<b>S</b> .	1 ·15	1 -15		_1·15
Reasons for non-utilisation of	the entire provisio		grae (rarial tine 1 t	
been intimated (December 1989).	THO CHEET PLOYERS	H W INC ROOM C		o 21) nave, not
Capital:	•		:	
(viii) The expenditure excee which requires regularisation.	ded the grant by	Rs. 19,19,80,69	9 (2.5 per cent of	the provision
(ix) Excess (partly counterbals mainly under the following heads:—	anced by saving as	s mentioned in	note (xi) and (xii) t	elow) occurred
Head	~ (	Total grant	Actual expenditure	Excess +. Saving
4701—Capital outlay on Major and Medium Irrigation—	, '		(In lakhs of rup	ces).
01—Major Irrigation— Commercial—	• • •	• •		•
143—Thein Dam—	: x	, .	·	
1 06—Suspense—		, .		•
0 -	5,00 00	5,00 .00	1,71,22,47	+1,66,22 ·47
Reasons for the final excess o	f Rs. 1,66,22:47 la	khs have not be	en intimated (Dec	ember 1989).
2·141—Sutlej Yamuna Link Project—			•	
o	16,50 -00	16,50 -00	60,00 -07	+43,50 0
Reasons for the final excess		•	•	-
03—Medium Irrigation— Commercial—	, ,	ALLO HOL OCC	in individued (Dec	- -
103—Extension and Improvement of Shah Nahar—			•	-
3·03—Suspense—	, ,	•	••	-
0	- 1,50 -00-	1,50 .00	5,33 -45	- <u>+</u> 3,83 -45
Reasons for the final excess of 01—Major Irrigation— Commercial—	'Rs. 3,83 -45 lakhs	have not been i	ntimated (Decembe	r 1989). `
125—Lining of Channels—		•		
4-08-Works expenditure-		1	•	
	4,33 61 )	1		
R '	81 40	5,15.01	6,25.27	+1,10-26
Allementation of provision by De	91 40 lelste 41			100

Augmentation of provision by Rs. 81.40 lakhs through reappropriation in March clearance of outstanding liabilities (Rs. 2,40.40 lakhs), partly set off by saving due to non-sanction of project 'Lining of Channels, Phase-II' by the Government (Rs. 1,59 lakhs).

Reasons for the final excess of l	Rs. 1,10.26 lakhs	have not been intin	nated (December	1989).
03—Medium Irrigation— Commercial—	•		•	·
5.105—Construction of New Dis- tributeries Minor Works—				•
0	40 ∙00 }		•	•
R .	، کر 16⋅00	56-00 -	2,06 · 79	+1,50 ·79
Augmentation of provision by execution of urgent works.	Rs. 16 lakhs throi	ngh <reappropriation< td=""><td>in March 198</td><td>9 was due to</td></reappropriation<>	in March 198	9 was due to
Reasons for the final excess of I	Rs. 1,50.79 lakhs h	ave not been intima	ted (December	1989).
01—Major Irrigatiou॑∸			•	•
Commercial—	•			•
125—Lining of Channels—				
6.06—Suspense—				
	3,00 .00	3,00 .00	3,59 -22	+ 59 -22
Reasons for the final excess of l	Rs. 59.22 lakhs he	ve not been intima	ted (December 1	989).
7 03—Execution—				
O	2,26 ⋅29 ]			
R	1,49.00	3 <b>,75 ·2</b> 9-	.2,70 -32	<b>1,04</b> ⋅97
Augmentation of provision by to execution of urgent works.	Rs. 1,49 lakhs the	ough reappropriati	ion in March 1	989 'was 'due
Reasons for the final saving of l	Rs. 1,04.97 lakhs h	ave not been intima	ted (December	1 <b>98</b> 9).
8-01—Direction—				
О .	59 ·90 J		•	
R	<b>6</b> ⋅ 20 }	66 · 10 ·	94180	-i-28 ·70
Augmentation of provision by F clearance of outstanding liabilities.	ks. 6.20 lakhs thro	ugh reappropriation	n in March 198	9 was due to
Reasons for the final excess of l	Rs. 28.70 lakhs hav	e not been intimate	ed (December 19	989).
147—Low Dam in Kandi Area—			•	•
9.08—Works expenditure—	•	•		
0	2,21 -85	2,21 -85	2,54 -19	+32-34
Reasons for the final excess of R	ls. 32 ·34 lakhs hay	e not been intimate	d (December 19	989).
03—Medium Irrigation— Commercial—		:	• 3333 33 2	
103—Extension and Improvement of Shah Nahar—				
10.01—Direction—				-
, o	93 -83 ]		, .	•
R	} 19•65 ]	. 1,13 .48	1,20 -73	+7.25

Augmentation of provision by Rs. 19.65 lakhs through reappropriation in March 1989 was due to revision of pay scales (Rs. 3.80 lakhs) and execution of urgent works (Rs. 17.15 lakhs), partly set off by saving due to economy in travelling expenses (Rs. 1.30 lakhs).

Reasons for the final excess of Rs. 7.25 lakhs have not been intimated (December 1989).

01-Major Irrigation-

Commercial-

144-Dholbaha Check Dam-

11.06—Suspense-

, O,

75.00

75 .00

98 - 90

+23.90

Reasons for the final excess of Rs. 23.90 lakks have not been intimated (December 1989).

03—Medium Irrigation— Commercial—

112—Providing Irrigation facilities to Punjab area under S.Y.L. Project—

12.01-Direction-

O| R 75 -65

97.10

98 -81

+1.71

Augmentation of provision by Rs. 21.45 lakhs through reappropriation in March 1989 was due to revision of pay scales (Rs. 24.01 lakhs), partly set off by saving in office expenses (Rs. 2.56 lakhs).

Reasons for the final excess of Rs. 1.71 lakhs have not been intimated (December 1989).

01—Major Irrigation—1
Commercial— 1

147-Low Dam in Kandi Area-

13.01 - Direction -

0

76.15

76 - 15

64.04

+18 71

Reasons for the final excess of Rs. 18.71 lakhs have not been intimated (December 1989).

03—Medium Irrigation— .Commercial— 3

108—Directorate of Water Resources Kandi Watershed and Area Development Project—

S. ...

14.02—Technical Assistance Research and Training—

Rij

30.00 ] 8.00 ]

38 -00

44 - 36

+6.36

Augmentation of provision by Rs. 8 lakhs through reappropriation in March 1989 was due to execution of urgent works.

Reasons for the final excess	of Rs. 6.36 lakhs	have not been in	timated (Decembe	r 1989).
01—Major Irrigation— Commercial—				
125—Lining of Channels—				
15.02—Supervision—				•
o ' ' '	38 ∙20 ე	41 -60	52 • 04	-⊦-10 <b>-44</b>
R	3 ⋅40 ∫		32.04	-670 -44
Augmentation of provision revision of pay scales (Rs. 4.05 lakhs), (Rs. 0.65 lakh).	by Rs. 3.40 lakhs the partly set off by	rough reappropri Saving due to dec	ation in March 198 creases in rent, rat	9 was due to es and taxes
Reasons for the final excess of	of Rs. 10.44 lakhs h	ave not been in	timated (Decembe	r 1989).
144—Dholbaha Check Dam—			,	•
16.01—Direction—	•			,
0 .	32 ∙75	45 -35	42 ·22	<b>—3 ·13</b>
R	12.60	40.00	72.22	—J-1J
Augmentation of provision by revision of pay scales.	Rs. 12-60 lakhs th	rough reappropri	ation in March 198	9 was due to
Reasons for the final saving	of Rs. 3.13 lakhs	have not been in	timated (Decembe	r 1989).
03—Medium Irrigation— Commercial—			•	
103-Extension and Improvement of	Shah Nahar			
17,02-Machinery and Equipment-				
0	2.00	2.00	8 -40	<sub>.</sub> +6·40
Reasons for the final excess	of Rs. 6.40 lakhs	have not been i	ntimated (Decembe	er 1989).
109—Raising Lining of Bhakra Ma providing free Board—	in Canal for			
18.08—Works expenditure—			•	
0	P1,00 ·00	F1,00 ·00	₹1,01 <b>-50</b>	<b>+1·50</b>
Reasons for the final excess	of Rs. 1.50 lakhs ha	eve not been intin	nated (December	1989).
4711—Capital Outlay on Flood Con	trol Projects—			
03—Drainage (Anti-Water Logging I Flood Control)—	Drainage and		•	
103—Civil Works—	•			
19.06—Suspense—				•
0	6,00 ⋅00 ]	7,00 -00	13,75 -24	+6,75.24
R	1,00 00 J	7, <del>00 -00</del>	7031.n m.	,
Augmentation of provision 1	y Rs. 1,00 lakhs th	rough reappropri	ation in March 198	89 was due to

increase in suspense transactions.

Reasons for the final excess of Rs. 6,75.24 lakhs have not been intimated (December 1989).

01-Flood Control-

103—Civil Works—
(Anti-Water logging Drainage and Flood Control)

20.02—Works expenditure—

Augmentation of provision by Rs. 3,50,14 lakhs through reappropriation in March 1989 was due to execution of emergent flood control works.

Reasons for the final excess of Rs. 31.53 lakhs have not been intimated (December 1989).

03—Drainage—
(Anti-Water Logging Drainage and Flood Control)

103-Civil Works-

21.03—Execution—

Augmentation of provision by Rs. Rs. 22.98 lakhs through reappropriation in March 1989 was due to clearance of outstanding liabilities (Rs. 23.50 lakhs), partly set off by saving due to economy measures (Rs. 0.52 lakh).

Reasons for the final excess of Rs. 20.06 lakhs have not been intimated (December 1989).

22.07—Machinery and Equipment—

Augmentation of provision by Rs. 41 lakhs through reappropriation in March 1989 was due to clearance of outstanding liabilities and execution of emergent works.

Reasons for the final saving of Rs. 17.07 lakhs have not been intimated (December 1989).

01-Flood Control-

103—Civil Works—
(Anti-Water Logging Drainage and Flood Control)

23.06—Suspense—

O  $\{4,00.00\}$   $\{3,00.00\}$   $\{4,04.70\}$   $\{4,04.70\}$   $\{4,04.70\}$ 

Reduction in provision by Rs. 1,00 lakhs through reappropriation in March 1989 due to decrease in suspense transactions, proved injudicious in view of the final excess of Rs. 1,04.70 lakhs, reasons for which have not been intimated (December 1989).

03—Drainage— (Anti—Water Logging, D	rainage and Flood	*		
103—Civil Works—			•	
24.02—Supervision—	•		•	
o	24.22 )			•
R	3.20	27 .42	27 .72	+0.30
Augmentation of proclearance of outstanding liabiallowances (Rs. 0.23 lakh).	vision by Rs. 3.20 lakhs th lities (Rs. 3.43 lakhs), part	rough reappropri ly set off by savi	ation in March 19 ing due to econom	89 was due to ly in travelling
6705-Loans for Command	Area Development—	ί,	•	
190-Loans to Public Sector at	nd other undertakings—			
25.01—Loans to Punjab State Corporation—	Tubewell	-	-	
0 .	ر 6,18.00	8.18.00	9 10 00	•
R .	2,00.00	0,10 .00	<b>8,18.00</b> -	••
Augmentation of provon actual requirement.	rision by Rs. 2,00 lakhs the	ough reappropris	ation in March 19	89 was based
4702—Capital Outlay on Mi	nor Irrigation—	,		·
800—O her expenditure—	,			
26.02—Share Capital to Punja Corporation—	ib State Tubewell	•		-
0	82 .00 }	1 10 00	1.53.00	. 40. 00
R .	. 30.00	1,12.00	1,52.00	<del>+</del> 40.00
Augmentation of prov clearance of outstanding liab	rision by Rs.' 30 lakhs throilities.	ough reappropria	tion in March 19	89 was due to
Reasons for the final	excess of Rs. 40 lakhs ha	ave not been inti	mated (December	1989)-
03—Integrated utilisation of	water resources-			
27.3—Execution—				
0 .	13.43 ]	14.93	17 <b>.</b> 35	+2.42
R	1.50	14.53	17.55	72.72
Augmentation of provious clearance of outstanding list	ision by Rs. 1.50 lakhs thabilities.	rough reappropri	ation in March 1	989 was due
Reasons for the final	excess of Rs. 2.42 lakhs ha	ve not been intin	nated (December	1989).
28.2—Supervision—		•		
0	22 .50	24.70	26.24	+1.54
R	2.20	24 · /U	20 .4 <del>4</del>	+1.34

Augmentation of provision by Rs. 2.20 lakhs through reappropriation in March 1989 was due to clearance of outstanding liabilities.

	Grant No. 1	5—contd.		•
Reasons for the final excess of	Rs. 1.54 lakhs	have not l	peen intimated (Decemb	er 1989).
29.1—Direction—	ы ( 1	h.		•
· o	ړ ۹۰ 1	•	30 4.50	,
, <b>R</b> ,	0.30	. 2	20 4.57	+2.37.
Reasons for the final excess of	Rs. 2.37 lakhs	have not	been intimated (Decemb	per 1989).
(x) Instances where expenditure	was incurred	i without p	provision of funds are g	iven below:-
Head ;		Total grant	Actual expenditure	Excess + Saving
4701—Capital Outlay on Flood Control I	irojects—		(In lakhs of rupees)	
01—Major Irrigation— Commercial—				
141—Sutlej Yamuna Link Canal Project—	. <u> </u> !			•
1.06—Suspense—	 	,		
· 0	1,	••	37,99.75	+37,99.75
115—Bhakra Dam Administration—3	; }*	,		•
2. Unit-I	·	•		•
0			11 <b>,4</b> 1 <b>.92</b>	+11,41.92 \
149—Thein Dam—	. ;			,
3.03—Execution—			. ,	F.
<b>o</b>	<b>.</b>	•••	<b>9,5</b> 0. <b>.7</b> 8	+9,50.78
4.05—Machinery and Equipment—				
o :	ļ.	•	8,98 .14	+8,98.14
115—Bhakra Dam Administration—	1	•	•	•
5. Right Bank Power Plant—	   			
<b>Q</b> .	` <u>`</u>	•• ,	7,15.92	+7,15.92
03—Medium Irrigation— Commercial—		11	,	,
112—Providing Irrigation facilities to Punarea under S.Y.L. Project—	jab .	•		
6.06—Suspense—		·	_	-
o · · ·			<b>[ 5,34 .86 </b> ,	+5,34.86
01—Major Irrigation— Commercial—			-	1.5
146—Shahpur Kandi Project—		•		-
7.06—Machinery and Equipment—	· į			

2,96.77

114—Beas Project—		•		•
8. Unit-I				-
0	• •	••	1,70.78	+ 1,70.78
121—Utilisation of Surplus Ravi Beas Water-	<u>.</u>		,	
9.08—Works expenditure—		••		
0		••	1,19.24	<b>∔1,19.24</b>
114—Beas Project—				
10. Other expenditure—				•
o	• •	••	81.55	+81.55
115—Bhakra Dam Administration—	1			
11. Left Bank Power Plant—		•		
0	••	••	68.58	+68.58
119-Rajasthan Feeder			•	
12.06—Suspense—				
0]	••		61 -73	+61 ·73
114—Beas Project—	`			
13. Unit-II			, •	
0]		••	<b>27 -91</b> -	+27.91
118—Shah Nahar Feeder—		•	•	
14.06—Suspense—				•
• 0			19 ·71	+19·71
15.03—Works expenditure—		-		
<b>Q</b>	••		13 • 77.	-1-13 -77
146-Shahpur Kandi Project-	-		•	
16.06—Suspense—				
0)			6.17	+6.17
114—Beas Project—		•		
17. Beas Transmission Project—				
0			4-64	<b>+4·64</b>
121—Utilisation of Surplus Ravi Beas Water-	<b>-</b>		. •	-
18.01—Direction—		-		
0!			r1.77	+1 <i>·7</i> 7
~ · · · · · · · · · · · · · · · · · · ·		• •		• - •

<del></del>	<del> </del>				
03—Medium Irrigation— Commercial—	<b>-</b>				<del>-</del>
19.106—Modernisation of	existing Canals—				,
ο ,		• •		0 • 64	+0 64
4702—Capital Outlay on 1	Minor Irrigation— ·	•	•		70.04
800—Other expenditure—				,	
03—Integrated utilisation 20.6—Works expenditure-		-			•
O ·					
21.5—Suspense—		••	••	. 44 ·14	<del>-+ 44</del> ÷14
0	•		-		
	rring avacaditus.			7 - 77	<b>+7·7</b> 7
not been intimated (Decer	rring expenditure v nber 1989).	vituont [brov	ision in the a	bove cases (sr. nos	. 1 to 21) have
(xi) Saving occur	rred mainly under	:		,	
Head	•		Total	Actual	Excess-
6801—Loans for Power Pi	roiosts		grant (In I	expenditure ' akhs.of rupees)	Saving—
1.201—Hydel Generation-				, , ,	
O O					
,		,94 -00	1,81,94 -00	56,29 -42	—1,25,64·58
2 200 Other Learn to The	final saving of Rs.	1,25,64.58	lakhs have not	been intimated (D	ecember 1989).
2.800—Other Loans to El			,		
		,40 ·00 <sup>°</sup>	1,00,40 00	35,37 -00	65,03.00
Reasons for the I	inal saving of Rs. 6	55,03 lakhs h	ave not been	intimated (Decembe	er 1989).
205—Transmission and Di					
3.01—Loans to Punjab Star Transmission lines—	te Electricity Board f	or			
O	· 9′	7,49 -00	′ ′97 <b>,</b> 49 •00	05.00.00	
Reasons for the i	final saving of Rs.	-	•	95,00 .00	<b>2,49</b> ·00
4.4—Ropar Thermal Proje (Stage-II)	ct—		nave not been	ntimated (Decembe	r 1989).
Ο	80,	00 .00	80,00 .00	79,00 .00	<b>)</b>
Reasons for the fi 6402—Loans for Soil and V	inal saving of Rs. 1, Water Conservation-	00 lakhs ha		mated (December	—`1,00.00 1989).
800—Other Loans—					
5.01-Loans to Punjab State	Tubewell Corporate	tion		•	
O	38,84	<b>4</b> ⋅33			
R	35,94	4-33	2,90 .00	2,90 .00	••

Reduction in provision by R post budget decision to grant less le	ks. 35,94.33 lakhs to oans to Punjab Sta	hrough reappropate Tubewell Cor	riation in March l	1989 was due to
4701—Capital Outlay on Major and Irrigation—	Medium		•	ı
01—Major Irrigation— Commercial—		•		
143—Thein Dam—			•	
6.02—Supervision—			•	
0	15,00 ·00	15,00 .00	. 12 -21	14,87 · 79
Reasons for the final saving	of Rs. 14,87.79 la	khs have not be	en intimated (De	cember 1989).
03—Medium Irrigation— Commercial—		,	·	
112—Providing Irrigation facilities area under S.Y.L. Project—	to Punjab	•		
7.08—Works expenditure—	•			
0	17,24 ·35 ] —10,21 ·45 ]	7.02.00 *	6.00 46	
R	<sup>۲</sup> ر 45 -10,21.	7,02 .90	6,73 ·45	<b>—29 ·45</b>
Reduction in provision by R non-execution of works.	s. 10,21.45 lakhs th	rough reappropr	ation in March 1	989 was due to
Reasons for the final saving of	of R's. 29.45 have	not been intimat	ed (December 19	89).
01—Major Irrigation— Commercial—		_		
143—Thein Dam—		•.		
8.01—Direction—				
0	7,67 -40	7,67 -40	4 · 50	<b>—</b> 7,62 ⋅90
Reasons for the final saving	of Rs. 7,62.90 lak	hs have not been	intimated (Decen	iber 1989).
. 9.07—Other expenditure—				
О .	92,32 · 60	92,32 · 60	86,79 -17	<b>5,53 · 43</b>
Reasons for the final saving	of Rs. 5,53.43 lakh	s have not been	intimated (Decen	bcr 1989).
146-Shahpur Kandi Project-		ı		
10.08-Works expenditure		,		
0	4,67 -42	4,67 •42 .	1,60 -43	<b>—3,06</b> ⋅99
Reasons for the final saving	of Rs. 3,06.99 lakh	s have not been	intimated (Decem	ber 1989).
03—Medium Irrigation— Commercial—	•	•	•	
103-Extension and Improvement of	Shah Nahar—			
11.08—Works expenditure—				
0	11,48 ·17 ]	,	, ,	A 00 44
R	11,48·17 } - —19·65 }	11,28 · 52	8,45 ·88	2,82 ·64
•	-	•		

Reduction in provision by Rs. 19.65 lakhs through reappropriation in March 1989 was due to economy measures (Rs. 19.92 lakhs), partly set off by excess due to execution of urgent works (Rs. 0.27 lakh).

Reasons for the final saving of Rs. 2,82.64 lakhs have not been intimated (December 1989).

01-Major Irrigation-

Commercial-

147-Low Dam in Kandi Area-

12.06-Suspense-

0

1.00.00

1,00.00

67.82

**—32** .18

Reasons for the final saving of Rs. 32.18 lakhs have not been intimated (December 1989).

144—Dholbaha Check Dam—

13.08-Works expenditure-

O R 1,47.25 · —12.60

1,34.65

1,29 .43

-5.22

Reduction in provision by Rs. 12.60 lakhs through reappropriation in March 1989 was due to economy measures.

Reasons for the final saving of Rs. 5.22 lakhs have not been intimated (December 1989).

146-Shahpur Kandi Project-

14.01-Direction-

0

32.58

32.58

29.72

**-2.86** 

Reasons for the final saving of Rs. 2.86 lakhs have not been intimated (December 1989).

4711—Capital Outlay on Flood Control Projects—

110,000

03—Drainage—

(Anti-Water Logging, Drainage and Flood Control)

103-Civil Works-

15.08—Works expenditure—

R

420 14

5,24.86-

5,43.63

+18.77

Reduction in provision by Rs. 4,20.14 lakhs through reappropriation in March 1989 was due to non-execution of Flood Control Works (Rs 4.48 lakhs), partly set off by excess due to execution of emergent Drainage Schemes (Rs. 27.86 lakhs).

Reasons for the final excess of Rs. 18.77 lakhs have not been intimated (December 1989)

01—Flood Control—

Centrally Sponsored Schemes-

16.03-Flood Control-

U

4,08

8.02 ] . 1,68.02

1,23.

\_44 .2:

Reduction in provision by Rs. 2,40 lakhs through reappropriation in March 1989 was due to diversion of funds for execution of emergent Flood Control and Drainage Schemes.

Reasons for the final saving of Rs. 44.23 lakhs have not been intimated (December 1989). 4702—Capital Outlay on Minor Irrigation— 101-Surface Water-17.01—Lift Irrigation Schemes— 0 40.00 R Withdrawal of entire provision through reappropriation in March 1989 was due to cut imposed in Plan Outlay by the Government. (xii) Instances where the entire provision remained unutilised are given below:— Actual Excess --Head Total expenditure Savinggrant (In lakhs of rupees) 6801—Loans for Power Projects— 202—Thermal Power Generation— 1.7—Ricestrane Thermal Plant— 8,00.00 -8,00,00 . 8,00.00 0 2.5—Ropar Thermal Project (Stage III) 1,00.00 1,00.00 3.3—Ropar Thermal Project— (Stage I) \_70.00 70.00 70.00 0 4701-Capital Outlay on Major and Medium Irrigation-03-Medium Irrigation-Commercial— 4.117-- Unit I--Bhakra Dam--7.09.61 7,09.61 7,09 .61 0 5.116—Construction of Acquaduct-cum-V.R. Bridge at R.D. 39,500 of Dhudal Branch Crossing Ghaggar River--1.20.001,20.00 1,20.00 R Funds were provided through reappropriation in March 1989 to meet the requirement of urgent works. 6.102—Utilisation of Surplus Ravi Beas Water-

1,00.00

20.00

1,20.00

1,20.00

0

Ş

		is-conta.		
01—Major Irrigation— Commercial—		· <del></del>		
7.151—Rajasthan Feeder (Punjab Portion)				
0	7.50	7.50 ·		<b>7.5</b> 0
8.150—Beggi Power Plant—				-
. <b>O</b>	2.00	2.00		-2.00
147—Low Dam in Kandi Area—				<b>—2.</b> 00
9 ·05—Machinery and Equipment—				
0	2.00	2 .00		-2.00
4801—Capital Outlay on Power Projects—		,	•	-2.00
01—Hydel Generation— Bhakra Right Bank Power Project—	•	,	٠.	
10.06—Suspense—				
0	4,30 .26 <sup>-</sup>	4,30 .26	•	4,30 .26
Bhakra Left Bank Power Project—	u ·	•	••	-4,30 .20
11.06—Suspense—			•	
0	. 50.57	50.57		, 50 67
4702—Capital Outlay on Minor Irrigation—			•	—50 .57 ,
(Centrally Sponsored Scheme)—				
00—Other Expenditure—		-		
2.02—Share Capital to Punjab State Tubewell Corpora- tion—		•		,
О .	40.00	40 .00	•	<b>4-</b> -
00—Other Expenditure—	•	10 100	••	<b>—40.00</b>
3—Integrated utilisation of water resources—		•	,	
13.7-Machinery and Equip- ment-				•
0	7.17	7.17	••	-7.17

4711—Capital Outlay on Flood
Control Projects—

03—Drainage—
(Anti Water Logging
Drainage and Flood
Control)—

103—Civil Works—

14.01—Direction—

0 8.85
R 2.82

Augmentation of provision by Rs. 2.82 lakhs through reappropriation in March 1989 was for

Augmentation of provision by Rs. 2.82 lakhs through reappropriation in March 1989 was for clearance of outstanding liabilities (Rs. 2.90 lakhs), partly set off by saving due to economy in travelling expenses (Rs. 0.08 lakh).

Reasons for non-utilisation of provision in the above cases (serial nos. 1 to 14) have not been intimated (December 1989).

(xiii) Review of Direction and Administration and Machinery and Equipment charges in the Irrigation Department:—

Major heads '2701—Major and Medium Irrigation and 4701—Capital Outlay on Major and Medium Irrigation—

The following table shows the figures of Direction and Administration and Machinery and Equipment charges and their percentage to works outlay during 1986-87, 1987-88 and 1988-89:—

Head of Account	Year :	Works Outlay	Direc- tion and Adminis-	Machin- ery and	Percentag Outlay	Percentage of Works Outlay	
-		_		Equip- ment Charges	Direc- tion and Adminis- tration Charges	Machin- ery and Equip- ment Charges	
	\ (In	ı lakhs of	rupees)		•		
1	2	3	4	5	6	7	
Bhakra Canal	1986-87 1987-88 1988-89	1,79 .20 1,96 .35 1,89 .05	3,69 .22 3,21 .96 3,16 .17	16.23 2.39 0.94	2,06 .03 1,63 .97 1,67 .28	9.06 -1.22 0.49	
Thein Dan	1986-87 1987-88 1988-89	37,36 .77 37,19 .32 86,57 .51	4,27 .30 6,89 .12 9,67 ·49	30,19.38 22,37.91 8.98.14	11 .44 18 ·53 7 .47	80 .80 60. 17 6 .93	
Dholbaha Check Dam	1986-87 1987-88 1988-89	2,44 .67 1,41 .01 1,29 .43	39 .47 52 .18 42 .21	0 .06 0 .09 0 .06	16.13 37.00 32.72	0 .02 0 .06 0 .04	

1 .	2.	- 3	4	5	. 6	7
Shah Nahar Weir Project	1986-87	· 46.75	. 10.91	2.76	23.34	£ 00
,	1987-88 1988-89	• •	. 10.51	2.70	23.34	5.90
Shahpur Kandi Project	. 1986-87	0.39			••	••
priember traudi 110/60r	. 1900-07 1987-88	0.39	4.91 10.71	0.94	12,58 .97	1 00 00
	1988-89	1,60.43	29.72	<b>2,96</b> .77	21,42 .00 18 .57	1,88.00 1,85.48
Low Dam in Kandi Area	1986-87	3,11 .39	52.90	م <sup>°</sup> 0.09	16.99	0.03
	1987-88 1988-89	1,34.27	54.27	• •	40.42	
	1700-07	2,54.18	94.86	• •	37.34	••
Special repairs to Bhakra Main Line necessitated by Breaches	1986-87 1987-88				1 .47	٠
necessitated by Dienoites	1988-89	7.92 		• •		:.
Harike Project	1986-87	£1 C0	1 01 04	•••		••
110100	1987-88	51 .63 - 51 .64	1,21 .04 1,65 .86	0.08	2,3444 3,21 .18	۰ ::
•	. 1988-89	55.15	6.29	80.0	11.43	0.16 0.14
Lift Irrigation Scheme	1986-87	,				
	1987-88	•	٠.,	•••	• •	
	1988-89	• •	•••		,	
Sutlej Yamuna Link Project	1986-87	71,34.55	4,41 .63	0.24	6.19	0.01
	1987-88 1988-89	1,21,75.58	6,07.66	0.09	4.99	0.01
-	1900-09	53,46 .09	6,54 .38	-0.41	12.24	• • • • • • • • • • • • • • • • • • • •
Other expenditure Technical Assitt.	1986-87	8.28	26.94		3,25.36	
Research and Training	1987-88 1988-89	2.79	32.14.	• •	11,51.97	••
		· :	• •	• •	• •	• •
Open Canals	1986-87	· 27,44.91	12,60.86	16.70	45.93	0 .61
•	1987-88 1988-89	13,35.38 6,54.09	14,70 .91 14,97 .47	4.00	1,10.15	
		V) - F (U)	17,7/.4/	3.65	2,28 .97	0.55

Suspense transactions—(i) The expenditure under this grant includes Rs. 2,70,05:55 lakhs booked under the minor head, 'Suspense'. The minor head 'Suspense' is not a final head of account. It accommodates interim transactions where further payments or adjustments of value are necessary before the transactions can be considered complete and finally accounted for. Accordingly the transactions under this head, if not adjusted to the final head of account, are carried forward from year to year. The 'Suspense' head has three sub-divisions viz., (i) Stock, (2) Miscellaneous Works Advances and (3) Workshop

The nature and accounting of the transactions under each of these sub-divisions are explained below:—

<sup>(1)</sup> Stock.—This head is debited with the value of materials acquired not for any particular work but for the general use of the division. It is credited with the value of the materials issued or transferred to other divisions or otherwise disposed of. This sub-head will, therefore, show a debit balance representing the value of materials held in stock plus unadjusted charges connected with manufacture, if any.

<sup>(2)</sup> Miscellaneous Works Advances.—The sub-head accommodates de bits for the value of stores sold on credit, expenditure incurred on deposit works in excess of deposits received, losses of cash or stores recoverable amount.

<sup>(3)</sup> Workshop Suspense.—The charges for jobs executed or other operations in Public Works Department Workshops are debited to this sub-head pending their recovery or adjustment.

Head , .	Opening balance +Debit -Credit	Debit	Credit	Closing balance + Debit
	-	(In lakhs o	f rupees).	
2701—Major and Medium Irrigation—	•		-	
Stock including Purchases—	+2,56.23	5 <b>,97 ·5</b> 0	6,30 ·90 <sub>-</sub>	+2,49 •83
Miscellaneous Works Advances	+5,65-42	1,80 93	1,28 -47	+6,17.88
Total	+8,21 .65	7,78 -43	7,32 -37	+8,67.71
2702—Minor Irrigation—				<del>-</del>
Stock including Purchases	* +8.19	••		+8 ·19
Miscellaneous Works Advances	- +5·93	••	• •	
Total	+14·12	·	•••••	+14.12
2711—Flood Control and Drainage—		-		
Stock including Purchases		٠.	•	
Miscellaneous Works Advances	-0.07			_0·07*
Total	_0.07	••		<b>0·07</b>
4701—Capital Outlay on Major and Medium Irrigation—		,	•	
Stock including Purchases	+36,08 -31	1 <b>,33,23 -04</b>	1 <b>,45,6</b> 0 -Ï6	+23,71 ·19
Miscellaneous Works Advances	+1,19,85 ·67	1,07,84 -42	95,34 35	+1,32,35.74
Workshop Suspense	+11 -43	3,31 •96	3,31 96	+-11 <b>·43</b>
Total	-+1,56,05 -41	2,44,39 ·42	2,44,26 -47	+1,56,18·36

<sup>&</sup>quot;Minus balance is due to change of classification with effect from 1st April, 1987. The matter is under correspondence with the Department.

4701—Capital Outlay on Minor Irrigation—	:	•	,	
Stock including Purchases	+17 -32	7 •23	5-11	+19 -44
Miscellaneous Works Advances	+7.07	0 •53	0·67 ·	+ 6 •93
Total	+24.39	7 - 76	5 • 78	+ 26 •37
4711—Capital Outlay on Flood Control Projects—				
Stock including Purchases	+1,57.76	r 17,51 •62	[17,58-24	+1,51 -14
Miscellaneous Works Advances	+3,81 •17	28 •32	24 - 69	<b>+3,84·80</b>
Total	+5,38 ·93	17,79 -94	17,82 -93	+5,35·94

	Grant No. 16-La	bour and Employment		
		Total grant/ appropriation	Actual expenditure	Excess+- Saving
Revenue :	•	Rs.	Rs.	Rs.
Major head:				
2230—Labour and Employm	ent			
Voted—	NO.IIC			•
Original	3,72,19,000		•	
Supplementary	32,59,000	4,04,78,000	4,00,92,379	3,85,621
Amount surrendered during				
Charged—				
Original	1,00,000			
_	1,00,000 }	1,00,000	••	I,00 <b>,</b> 000
Supplementary				
Amount surrendered during the Notes and comments—	ie year			••
	saving of Rs. 3.86	lakhs in voted grant, excessive.	, the supplementary	provision of
	appropriation rema			
• • • • • • • • • • • • • • • • • • • •		nder, other heads as me	(v) stone di benoite	halow) occur-
red mainly under the followi	ng heads :—	Impi: Arifor HARAL #1 (M)		
Head		Total grant 💆	Actual Expenditure (in lakhs of rupees	Excess+ Saving—
01-Labour-			(-22 Addition of Ampoor	,
101—Industrial Relations—				
1.0(—Conciliation and Arbitration—	•			-
0	21.54	34. 65	25. 55	<b>9.10</b>
S	13- 11∫	54.05	25- 55	<i>,</i> , <b>,</b> ,
Reasons for the fina	lsaving of Rs. 9.10	lakhs have not been in	timated (December	1989).
102-Working Conditions a	nd Safety—			•
2.01—Factory Inspectorate—			•	
0	30- 92	20.15	22 23	<b>—4</b> . 82.
S	7. 23 }	, 38 <b>-</b> 15	33.33	— <del>1</del> . 02
Reasons for the fina	l saving of Rs. 4.82	lakhs have not been in	timated (December	1989).
02—Employment—				
800—Other expenditure—				
3.02—Unemployment allowa to Educated Unemploy persons—	nce yed	,		
0	73.00	73-00	69-24	3 · 76

Reasons for the final (iv) Instances where	-			ntimated (December 19	989):
_ Head	the entite by		Total ' grant	Actual expenditure	Excess+
				In lakhs of rupees)	
01Labour-	•	•		, , ,	
101—Industrial Relations—			•	<u>-</u>	
1.04—Strengthening up of Enforcement of Machinery for Minimum wages					
Act, 1948—		þ	•		
. <b>O</b>	1 •50	., *	1.50	••	·I · 50
2.05—Setting up of Enforcement Machinery for the Welfare of Agriculture Labour—	-			· - ,	•
0	1 •50	:	1.50		1·50
102—Working Conditions and Safety—	•	i'	•		
3.03—Scheme for Increasing the strength of Medical Inspectors of Factories—	· · .	:· }			. :
o `	1-20		l · 20	. *	1.20
02—Employment—	•				
101—Employment Services—					
4.03—Setting up of Town Employment Exchange at Balachour and Fazilka—	<del>-</del>			·	
<b>O</b> .	0- 80		0- 80		0. 80
5.05—Setting up of Town Em Exchange at Samana a Amloh—	ployment nd		-	Ÿ.	
0	0 80	•	0.80		-0.80
- Reasons for non-utilis been intimated (December 19	sation of pro	vision in the		ses (sr. nos. 1 to 5)	
(v) Excess occurred	mainly unde	r:— ,	ı	٠	•
Head	-	3	Total	A nature 1	
			grant	<ul> <li>Actual expenditure</li> </ul>	Excess-1- Saving
01—Labour—		'.	`	In lakhs of rupees)	
101—Industrial Relations—	•				
1-02—Enforcement of Labour Laws—	- ` _		•		,
•	A1 .70 (	•	44 ===		•
U	41 -78		41 • 78	50 - 41	+8.63

# Grant No. 16-concld.

	<del></del>	<del></del>	_	
2-03—Industrial Tri Labour cou				<del></del>
O	17 - 32	17-32	25 -43	- <u>+</u> 8 •11
02—Employment—	•			(
101—Employment Se	ervices			
3·10—Employment	Exchange—			
O	79 ⋅22 اٍ			
S 01—Laboui —	5.41	84 •63	87·95	-+3 ·32
001—Direction and Administration	n			
4.01—Direction and Administration	1			
O	28 -01			
S	3 ⋅51 }	31 · 52	32.60	- <del>i-</del> 1 -08
02—Employment—				
101—Employment Se	rvices—			
5 ·02—Employment E for physically	xchange handicapped—	•	1	
0	1 -44	1 -44	1 -90	+0.46
Reasons for intimated (December	the final excess in 1989).	the above five cases (sr.	nos. 1 to 5) ha	ve not been

### Grant No. 17

# Grant No. 17-Local Government, Housing and Urban Development

. !		_	-
	Total grant appropriati	/ Actual on expenditure	Excess-I- Saving—
Revenue:	Rs.	Ŕs.	Rs.
Major heads :	• •	•	
2216—Housing,	_		•
2217—Urban Development,		×	•
2245—Relief on account of Natural Calamities		, •	
and	ı	•	
3475—Other General Economic Services	•		
Voted-	•		
Original 3,42,85.000		•	
Supplementary 81,98,77,000	85,41,62,000	84,37,10,641	—1,04,51,359 ·
Amount surrendered during the year			
Charged—	•		
Original 9,000		4	•
Supplementary 1,71,000	1,80,000	<b>1,70,604</b>	<b>9,396</b>
, Amount surrendered during the year			. ,
Capied:			•
Major heads:			
4216—Capital Outlay on Housing,			
4217—Capital Outlay on Urban Development,	•		,
5475—Captial Outlay on other General Economic Services,			_
6215—Loans for Water Supply and Sanitation,		,	
6216—Loans for Housing and	• •	-	
6217—Loans for Urban Development			
Original 20,44,00,000	1	,	
Supplement try [0,29,40,000]	30,73,40,000	29,55,58,682	—1.17.81,318
<del>-</del> •		-	-

Amount surrendered during the year

Notes and comments-

#### Revenue:

(i) In view of the final saving of Rs. 1,04.51 lakhs in voted grant, the supplementary grant of Rs. 81,98.77 lakhs obtained in March 1989 proved excessive.

(ii) Saving (partly set off by excess under other heads mentioned in note (iii) below) occurred mainly under :—

Head		Total grant	Actual expenditure (In lakhs of rupees)		Excess-+ Saving
2217—Urban Development—			(Tre Tot	ens or infecs)	1
80—General—			•		•
901—Direction and Administration 1.04—Town Planner—	)n				
0	1,75.84				
S	1,21.05		2,96.89	2.12. 79	-84-10
191—Assistance to Local Bodies, Corporations, Urban Development Authorities, Town Improvement Boards, etc.—	•	,		•	
2.01—Grants-in-aid to Local Bodies—				-	
0	′ 2.36		45 80		
, <b>S</b>	43.42		45. 78	30-42	<b>—15.36</b>
001—Direction and Administration—				<u>-</u>	
3.01-Urban Estates Directorate-					
0	(65-29		00.00		5 44
S .	24. 54		89-83	80- 85	<del></del> 8.98
4.02—Local Government Directorate—				• •	
0 -	47- 92				
S	10. 65		60- 19	54-91	<b>—5-28</b>
R Augmentation of provision	1.62 j on by Rs. 1.	62 lakhs th	rough reapprop	riation in March 19	989 was due to

Augmentation of provision by Rs. 1.62 lakes through reappropriation in March 1989 was due to payment of arrears in the revised pay scales to Government employees.

Reasons for the final saving in the above four cases (serial nos. 1 to 4) have not been intimated (December 1939).

### 5-03-Municipal

Clections—
O 10.84
S 0.10
R 9.32 9.29 —0.03
R

Reduction in provision by Rs. 1-62 lakhs through reappropriation in March 1989 was mainly due to posts remaining vacant.

3475—Other General Economic Services—	•	٠.			
201—Land Ceilings (Other than agricultural la	nd)—		٠,		
6.01—Implementation of provisions of the Urban Land (Ceiling and Regulation Act, 1976)—					
Ο ,	13. 13 ე		0.50	16.00	2.41
<b>S</b> '	5.66		8. 79	16.38	<b>2.41</b>
Reasons for the final sa	ving of Rs. 2.	41 lakhs have n	ot-been int	imated (Decembe	r 1989).
2216—Housing—	•	•		•	
· 80—General—		-	•		
7.01—Direction and Administration—	*.				
0	12 <b>·62</b> Ղ				
S	5.61	]	18- 23	16.03	<b>2.</b> 20
Reasons for the final sa	aving of Rs. 2.	20 lakhs have 1	et been int	inated (Decembe	r 1989).
(iii) Excess occurred	mainly under	: <del></del> .			
Head .		rotal grant		tual iditure	Excess · Saving
		`,	(In lakhs	cf rupees)	
2217—Urban Development—		•	•		
80-General-	1	- / -			٠.
191—Assistance to Local Bodies, Corporations, Urban Development Authorities, Town Improvement Boards etc.	٠,				,
01—Grant-in-aid to Local , Bodics—					
(Centrally Sponsored Scheme)		•			
<b>S</b>	70,00 .00	70,00-0	0	70,15·CO	+15.00
Reasons for the final exc Capital:	ess of Rs. 15 la	<del>-</del>			
(iv) In view of the Rs. 10,29 40 lakhs obtained in	final saving 1 March 1989 <sub>l</sub>	Rs. 1,17.81 proved excessi		the supplement	ary grant of

(v) Saving (partly set occurred mainly under ;—	off by excess under	other heads me	entioned in note (vi) a	and (vii) below)
Head		Total grant	Actual expenditure	Excess+ Saving—
4217—Capital Outlay on Urban De- velopment—	-	ĮΣ	a lakhs of rupees)	
60—Other Urban Deve- lopment Schemes—				•
050—Land—				
1.01—General Buildings— Urban Estates—			-	
0	7,90-007			•
R	20 ·00 ک لـ20 ·00	7,70-00	7,06 • 55	<b>63 ·45</b>
Reduction in provision reduction in plan outlay by the	by Rs. 20 lakhs ( Government.	h <b>rough</b> scapprof	niation in March I	989 was due to
Reast ns for the final say	ving of Rs, 63-45 la	khs have not be	en intimated ( Dec	ember 1989 ).
6216—Loans for Housing—				
02—Urb: n Housing—	1			
800—Other Loans—				
2.01—Loans to other parties for construction of Houses under L.I.G. Housing Schemes—				
о .	1,45.00	1,45·CO	99 - 38	-45.62
Reasons for the final sav	ving of Rs. 45-62 la	khs have not be	en intimated ( Dec	ember 1989 ).
201—Lo: ns to Housing Board—				
3-01—Loans to Punjab State Housing Board—				
0	80·00j	45 • 3	8 49·84	-1-4-46
R	—34·62 <b>∫</b>	45.5	0 42-04	1
Reduction in provision reduction in Plan outlay by the C	by Rs. 34·62 lakhs Government.	tiwe ugh reappro	priation in March	1989 was due to
Reasons for the final	excess of Rs. 4-46 la	akhs have not be	en intimated ( De	cen.ber 1989 ).
03-Rural Housing-				
800—Other Loans				
4.01—Leans for construc- tion of houses in rural areas under Village Housing Project Scheme—			-	
0	80· ÕÕ	80 -00	58 • 11	<b>—21 ·89</b>

```
Reasons for the final saving of Rs. 21-89 lakhs have not been intimated ( December 1989 ).
  02-Urban
      Housing-
  800-Other Loans-
  5.02-Loans to other
        parties, for construction
        of Houses under M.I.G.
        Housing Schemes-
                                     80.00
                                                            80-00
                                                                               75 .25
                                                                                                4 . 75
         Reasons for the final saving of Rs. 4.75 lakhs have not been intimated ( December 1989 ).
 4216-Capital Outlay on
       Housing-
 01-Government Residen-
       tial Buildings-
 106—General Pool
        Accommodation-
 6.02—Construction of
       Government accom-
       modation for Govern-
       ment employees at
       Chandigarh-
       Purchase of land-
       0
                                    55 -00
                                                              10.00
                                                                                10.00
       R.
       Reduction in provision by Rs. 45 lakhs through reappropriation in March 1989 was due to non-
 implementation of the scheme.
 7.01—Construction of houses
       for Government Employees
       at Tehsil Headquarters
       and other places-
                                   62 .00
                                                                             22 -43
       R
                                   45.98
      Reduction in provision by Rs. 45-98 lakhs through reappropriation in March 1989 was due to
non-implementation of the scheme.
      Reasons for the final excess of Rs. 6.41 lakhs have not been intimated ( December 1989
6215—Loans for Water
Supply and Sanitation—
01-Water Supply- .
191-Loans to Local Bodies,
      Municipalities, etc.-
8.01-Loans to Muncipalities,
      Municipal Corporations
      and other local funds
     for Urban Water
     Supply Schemes—
     0
                                                        2,63.00
                                                                         2,63.00
     R
                                --11 -00
```

<u> </u>	- <del></del> -			
Reduction in provision	n by Rs. 11 lakhs th JNICEF aided Water	rough reappropriation Supply Schemes.	on in March 1989	was made to
5475—Capital Outlay on other General Econom Services—	lic ,			
101—Land Ceilings (other than agricultural land)—		-	•	
9.01—Acquisition of land and Pre-emption of of land—	of sale			
Ο ' '	7.00 ე			
R	7.00 }	••	••	••
Withdrawal of entire finalisation of cases of acquisa	provision through	reappropriation in of sale of land:	n March 1989 was	due to non-
(vi) Excess occurred 1	nainly under :—		•	
Head		Total grant	Actual expenditure (In lakhs of rupe	Excess +- Saving es)
4216—Capital Outlay on Housing—			•	
01—Government Residential Buildings—			•	
1 107—Police Housing—	•	•		
O, S, R	2,00 ·05 ] 8,82 ·02 } 1,17 ·98 ]	12,00 -05	· 11,84·97	15 •08
Augmentation of provite provide additional funds f	sion by Rs. 1,17.98 le or construction of h	khs through reappro ouses for police per	opriation in March 1 sonnel	989 was made
Reasons for the final	saving of Rs. 15.081	akhs have not been	intimated ( Dece	mber 1989 ).
6215—Loans for Water Supply and Sanitation-	_	-	•	
02—Sewerage and Sanitation—	•	• .		
191—Loans to Local Bodies, Municipalities, etc.		•	1	•
2.02—Loans to Municipalities Municipal Corporation and other Bodies for Sewerage Schemes—	S	•	, -	

Augmentation of provision by Rs. 45.6211khs through reappropriation in March 1989 was for providing additional funds to Manicipal Corporations.

1.83 -00

1,83.00

S

R

# Grant No. 17-concid.

(vii) Instances where below:—	expenditure	was	incurred	without	provision .	of funds are given
Head 、				Total grant	Actua expendi	
4217—Capital Outlay on Urb Development—	, an		,		(In lakhs of	rupces)
, 60—Other Urban Develor ment Schemes—	p-					
1 -799—Suspense—						
O 2·052—Machinery and equip	nent—				13 -2	+13 ·27
O 6216—Loans for Housing—		••		• ••	. 2	11 +2·11
02—Urban Housing—	•				•	
800—Other Loans—					•	
3.04—Loans to other parties under subsidised Indust Housing Scheme—	rial ,				,	
O 4216—Capital Outlay on Hou 80—General—	_	••	••		5-00	+5.00
.4.001—Direction and Adminis	tration—	•	. •		1.51	. 1 . 1
Reasons for incurring	y avnonditure	withou	I provision	. of fama	•	•
nos. 1 to 4) have not been	intimated ( D	ecembe	er 1989 ).	, or intid	s m the ado	cases (serial
(viii) Suspense trans 'Suspense'. The nature of Sus of Grant No. "15—Irrigation	шенке, ктипчи	ii:limne	liture in i has been e	the grant cplained u	includes Rs inder the Ap	. 13-27 lakhs under propriation Account
An analysis of the "S and closing balance is given	uspense" tran below :—	sactions	s in this gra	ant in 19	88-89 togethe	er with the opening
Head	Opening balance +Debit Credit		Debit		Credit	Glosing balance +Debit —Credit
Major head : 4217—Capital Outlay on Urban Development—	,	(In la	ikhs of rug	Dees)	· .	<del></del>
Stock	+4-56		13 -27		11 •91	+5.92

# Grant No. 18

	<del></del>	<del></del>	<del></del>	20 77
G	rant No. 18—	Personnel and Administr	rative Reforms	
		Total grant/ appropriation Rs.	Actual expenditure Rs.	Excess+ , Saving— Rs.
Revenue :	•	10.	: <b>1</b> /2,	143,
2051—Public Service Comm	nission and	• •		
2070—Other Administrative	Services	•		
Voted-		•		-
Original 58,2	2,000 ]		ı	
Supplementary 1,1	5,000	59,37,000	59,10,579	26,421
Amount surrendered during	g the year			, .
Char ged— Original 22,1	<i>5,000</i> ]	•		
-	16,000	34,51,000	<i>30,81,985</i>	<i>3,69,015</i>
Amount surrendered during	•	•		g=+
Notes and comments—	, 1.00 year	•	,	
	. Cinal aquina	of Da 2.60 labbs in t	he charged appropriațio	m the sample
mentary grant of Rs. 12.3	6 lakhs obtain	ed in March 1989 prov	ne charged appropriation	on, the authme-
(ii) Saving in the note (iii) below) occurred u	voted provisio inder :—	on (partly set off by exc	cess under another head a	s mentioned in
Head		Total grant	Actual expenditure (In lakhs of rupees)	Excess Saving
2051—Public Service Com	mission—		(pr saute of tubees)	•
103—Staff Selection Com	mission—	•	•	
01—Subordinate Service Selection Board—	8			
o 2	23 - 22	14.28	14.04	<b>—0</b> ∙33
R -	-8 · 85	14 · 37	14 •04	-0.33
Reduction in product to non-reconstitution of	vision by Rs. of Subordinate	8.85 lakhs through rea Services Selection Box	ppropriation in March 19 ard.	989 was mainly
(iii) Excess occu	rred mainly u	nder: —	•	
Head	•	Total grant	Actual expenditure	Excess+- Saving
2070—Öther Administrati	ye Services—		(In lakhs of rupees)	•
003-Training-		•	•	
01—Training—			^	
0	35.00 }			
S	1-15	45.00	45.06	+0.06
R	8-85			

#### Grand No. 18-concld.

Augmentation of provision by Rs. 8.85 lakhs through reappropriation in March 1989 was due to payment for land repaired for construction of building of Punjab State Institute of Public Administration.

(iv) Saving in charged appropriation occurred mainly under: -

Head .	Total appropriation	Actual expenditure	Excess+ Saving-	
	<b>.</b>	(In lakhs of rupees)	_	
2051—Public Service Commission—		•		
102—State Public Service Commission—	• <u>.</u> .		• •	
01—Punjab Public Service Commission—		•	· .	
O 22·14	•	•		
S 12-36	·34 ·51	30 -82	<u>-3.69</u>	
$R \qquad 0.01$		• •	-	

Reasons for the final saving of Rs. 3.69 lakhs have not been intimated ( December 1989 )

	Grant	No. 19—Planning	-	,
		Total grant/ appropriation . Rs.	Actual expenditure Rs.	Excess-1- Saving— Rs.
Revenue:				
Major heads:				
3451—Secretariat—	-		•	
Economic Services and			•	
3454—Census Surveys and Statistics	,	ı	•	
Voted-				•
Original	7,61.93,000	0.77.70.000	o <i>c</i> o 30 coo -	,
Supplementary	1,15,86,000	8,77,79,000	8,62,33,232	15,45,768
Amount surrendered during	ig the year		•	,
Charged-	•			
Origina <b>l</b>	1,000	1,000		1,000
Supplementary	}	1,000	••	
Amount surrendered durin	g theyear		•	• ••
Notes and comments-		•	_	
• •			opriation remained unu	
(ii) In view of the of Rs. 1,15.86 lakhs obta	e final saving of ined in March 1	f Rs. 15 46 lakhs 989 proved excess	in voted grant, the suj	pplementary grant
(iii) Saving (partl occurred mainly under ;—	y set off by ext	cess under other	heads mentioned in	note (iv) below)
Head		Total grant	Actual expenditure	Excess+ Saving—
			(In lakhs of rupee	5) .
3451—Secretariat—				•
Economic Services-		-	•	
101—Planning Commission Planning Board—	п,	`		•
1.01—Planning Board—	•			
0	5,68 ·73 ]	6,67 · 50	6,62 -87	<b>—4·63</b>
S	98 - 77	0,07-50	0,02 0.	-
Reasons for the	final saving of R	ts. 4.63 lakhs hav	e not been intimated ( l	December 1989).
2.01-Planning Board-	٠.			
(Centrally Sponsored Sch	eme)	•		
0	, 1.0	-		—1 -00
The entire pro (December] 1989).	ovision temained	1 unutilised, reas	sons for which have	not been intimated

	CIAM NO.	13— conta.		·
3454—Census Surveys and Statistics—				
02-Surveys and Statistics-				
204— Central Statistical Organisation—				
3.08—Strengthening of District Statistical offices with Class—1 Officers and provision of Jeeps—	•			
О .	16∙00	11-00	9 • 08	· 1 ·92
R	<b>-5·00</b> ∫	11 00	<b>y 0</b> 0	_
Reduction in provision by due to non-sanction of staff und	Rs. 5 lakhs the Rs. 6 ler the Scheme.	rough reappropriation	in March 198	9 was mainly
4.06—Purchase of Computor Ti Installation of Computer System—	mings/ r			
0	6∙00 ]	2 ·84	1 •22	<b>-</b> ∸1 •62
R	$-3\cdot16$	<i>2</i> '04	1.72	U2
Reduction in provision by economy measures.	Rs. 3·16 lakhs	through reappropriation	in March 198	9 was due to
Reasons for the final sa intimated (December 1989).	ving in the abov	e two cases (serial no	os. 3 and 4) h	ave not been
201—National Sample Survey Organisation—	. '	•		
5·01—National Sample Surveys—	·. ·	· · ·		,
O	16·56 )	* * * * *		_

Reasons for the final saving of Rs. 1.85 lakks have not been intimated (December 1989).

204—Central Statistical Organisation—

6.012—Staff for Group Insurance Scheme at District level—

Withdrawal of the entire provision in March 1989 through reappropriation was due to non-sanction of staff under the scheme.

7.011—Strengthening of Ministerial Staff at Headquarter—

$$\begin{array}{ccc} O & & & & & \\ R & & & & & \\ \end{array}$$

Withdrawal of the entire provision in March 1989 through reappropriation was due to non-sanction of staff under the scheme.

### Grant No. 19-concld.

(iv) Excess occurred t	ınder :			
Head		Total grant	Actual expenditure	Excess+ Saving-
	•	-	In lakhs of rupee	s) ·
3454—Census Surveys and Stat	istics—	-		
02-Surveys and Statistics-				
204—Central Statistical Organ	isation—			
1.01—Economic Advice and				
0	1,26.74 7			
S	8.51 }	1,46.34	1,43.78	<b>-</b> -2.56
R	11.09		•	
	rision by Rs. 11.09 lakhs of the Government e is), parily set off by savi	MATINURRY (KX.	A.44.1 IRKUSI RIJA	CRMISHES OF
	saving of Rs. 2.56 lakh			
2.013—Installation and usage computer facilities in G ment offices under NIC Scheme—	overn-			
0	2.00 }	3.16	3.15	0.01
R	1.16		·	
Augmentation of prov	rision by Rs. 1.16 lakbs	through reapp	ropriation in Ma	roh 1989 wa:

### Grant No. 20

# Grant No. 20-Programme Implementation

Craw 110, 20 Trografilm mistomentation					
	Total grant	, Actual expenditure	Excess+ Saving—		
Révenue :	Rs.	Rs.	. <u>R</u> s.		
Major head ;		-	-		
3451.—Secretariat—	•		'		
Economic Services—	- •	•	• .		
Original 4,00,000 Supplementary	4,00,000	4,393	—3,95,607		
Amount surrendered during the year (March 1989)	• •		3,70,000		
Notes and complete .		•			

(i) Rupees 3.70 lakhs were surrendered in March 1989 due to economy measures; ultimate saving was Rs. 3.96 lakhs.

# Grant. No. 21

Grant No. 21—Public Works				
	Total grant/ appropriation	Actual expenditure	Excess+ Saving—	
	Rş.	Rs.	Rs.	
Revenue:		-		
Major heads:				
2059—Public Works,				
2071—Pension and other Retire- ment Benefits,	ı		•	
2202—General Education,	•		-	
2203—Technical Education,				
2210-Medical and Public Health,		_		
2215—Water Supply and Sanitation,				
2216—Housing,				
2235—Social Security and Welfare,		•		
2245—Relief on account of Natural Calamities,	,		•	
2401—Crop Husbandry,	•	_		
2403-Animal Husbandry,				
2408—Food, Storage and Ware- housing,				
2415—Agricultural Research and Education,			-	
2515—Other Rural Development Programmes,	•			
2851—Village and Small Industries	•			
and				
3054—Roads and Bridges		•	·	
Voted				
Original 1,25,94,96,000 } Supplementary 31,66,59,000	1,37,61,55,000	ž,14,36,12,754	+56,74,57,754	
Amount surrendered during the year (March	1989)		35,65,000	
Charged—				
Original 29,60,000	_ 29,60,000	: 18,32,417	<del>11,27,583</del>	

Amount surrendered during the year Capital: Major heads: 4059—Capital Outlay on Public Wotks. 4202—Capital Outlay on Education, Sports, Art and Culture, 4210—Capital Outlay on Medical and Public Health, -Capital Outlay on Family Welfare, 4215—Capital Outlay on Water Supply and Sanitation, 4220—Capital Outlay on Informa-tion and Publicity, 4235—Capital Outlay on Social Security and Welfare, 4250—Capital Outlay on other Social Services, 4403—Capital Outlay on Animal Husbandry, 4404—Capital Outlay on Dairy Development, 4405—Capital Outlay on Fisheries, 4851—Capital Outlay on Village and Small Industries, 5053—Capital Outlay on Civil Aviation, 5054—Capital Outlay on Roads and Bridges, 5055—Capital Outlay on Road Transport and 5475—Capital Outlay on Other General Economic Services Voted-80,97,60,0000 Original 80,97,60,000 33,45,88,314 47,51,71,68**6** Supplementary Amount surrendered during the year (March 1989) 24,98,40,000 Charged-· Original

33,27,000

Supplementary

33,27,000

Amount surrendered during the year

Notes and comments-

#### · Revenue :

- (i) The excess of Rs. 56,74,57,754 over the voted grant requires regularisation.
- (ii) In view of the final excess of Rs. 56.75 crores over the voted grant, the supplementary provision of Rs. 31.67 crores obtained in March 1989 proved inadequate.
- (iii) Excess (partly set off by saving under other heads as mentioned in notes (v) and (vi) below) occurred mainly under the following heads:—

Head	Total grant	Actual expenditure	Excess + . Saving—
		(In lakhs of rupe	es) .

2059-Public Works-

80\_General\_

1 - 799 \_\_\_ Suspense \_\_\_

O . 8,80·00

8,80.00 -

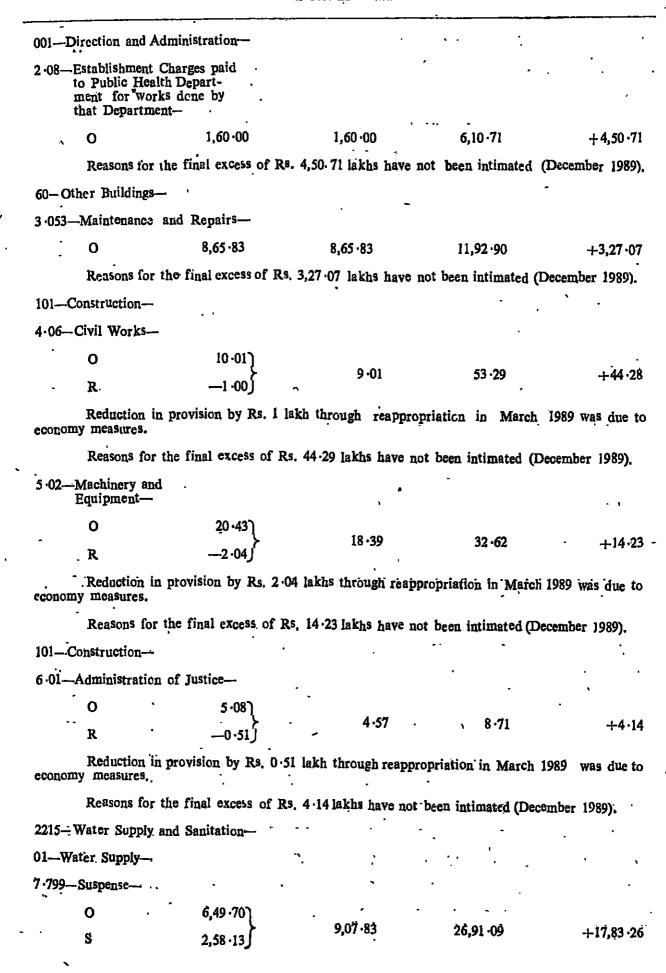
51,71 .68

+42,91.68

Reasons for the final excess of Rs. 42,91 68 lakhs have not been intimated (December 1989).

The budget provision under this head was for a gross amount of Rs. 8,80 lakhs. The budget also anticipated matching recoveries of Rs. 8,80 lakhs, which are adjusted in the accounts as reduction of expenditure. The net expenditure under the head 'Suspense' was, therefore, expected to be nil. There have been wide variation between the actual expenditure and recoveries vis-a-vis the budge' provision as detailed below from 1978-79 to 1988-89.

, 	G	ross expend	iture	Recoveries		Net expenditure		
Year -	Provision	Actuals	Excess	Provision	Actuals	Excess	Provision	Actuals
·	<del></del>				(In laki	is of rupees)		-
1978-79	3,70.00	12,36.32	8,66 -32	3,70.00	12,42.54	8,72 · 54	••	6 -22
1979-80	3,70.00	17,93 •24	14,23 -24	3,70 .00	14,73 ·54	11,03 ·54	••	+3,19·70
1980-81	3,70-00	29,02 -29	25,32 · 29	2,70.00	26,28 .08	22,58 -08		+2,74 ·21
1981-82	3,70-00	32,74 -07	29,04 -07	3,70.00	30,06 · 13	26,36 ·13	••	+2,67 •94
1982-83	3,70.00	31,82.44	28,12 ·44	3,70.00	29,52 ·36	- 25,82 -36		+2,30 08
1983-84	3,70 -00	30,84 ·51	27,14.51	3,70 .00	32,47 • 20	28,77 -20	• •	—1 <b>,62</b> · <b>6</b> 9
1984-85	3,70 -00	29,06 -69	25,36 -69	3,70 .00	35,55.90	31,85 -90	• •	<b>6,49 ·21</b>
1985-86	3,70.00	46,16.69	42,46 · 69	3,70.00	46,62 .07	42,92.07	••	<b>45 ⋅38</b>
1986-87	7 3,70-00	50,78 ·19	47,08 ·19	3,70.00	44,72 -81	41,02 -81	•• .	+6,05 ·38
1987-88	3,70.00	45,94 · 31	42,24 -31	3,70.00	43,91 ·10	40,21 -10		<u>+2,03·21</u>
1988-89	8,80 .00	51,71 ·68	42,91 .68	8,80.00	53,91 .00	45,11 .00	• •	<b>2,19·32</b>



Reasons for the final excess of Rs. 17,83 26 lakhs have not been intimated (December 1989).

The budget provision under this head was for a gross amount of Rs. 9,07.83 lakhs. The budget also anticipated recoveries of Rs. 6,49.70 lakhs, which are adjusted in the accounts as reduction of expenditure.

There have been wide variation between the actual expenditure and recoveries vis-a-vis the budget provision as detailed below from 1978-79 to 1988-89.

	Gross	Gross Expenditure		Recoveries			Net expenditure		
Year ·	Provision	Actuals	Excess	Provision	Actuals	Excess	Provision	Actuals	
 1 <b>978-7</b> 9	1,00 -00	9,78 -84	8,78 ·84	1,00-00	7,44 ·28	6,44 · 28	•	-⊦2,34·56	
1979-80	00-00,1	10,16 ·54	9,16 ·54	1,00 -00	8,22 .03	7,22 -03	• •	-+1,94.51	
1980-81	1,00-00	7,92 · 39	6,92 -39	1,00-00	6,70 · 68	<sup>-</sup> 5,70 -68	••	-1-1,21 •71	
1981-82	1,00 -00	11,22.83	10,22 ·83	1,00 -00	10,59 ·86	9,59 -86	••	-i-62 •97	
1982-83	1,00-00	9,24.91	3,24-91	1,00 .00	10,11 -81	9,11-81	••	<b>8</b> 6 ⋅90	
1983-84	1,00-00	12,40 -35	11,40 -35	1,00 .00	12,84.78	11,84 • 78	• •	44 ·43	
1984-85	1,00 .00	10,95 22	9,95 -22	1,00-00	15,99 -98	14,99 88		5 <b>,</b> 04 ·66	
1985-86	1,00.00	21,84 -30	20,84 · 30	1,00-00	19,42 -32	18,42 -32	••	-1-2,41 -98	
1986-87	6,61 -32	25,38 -64	18,77 -32	1,00 .00	22,99 -88	21,99 -88	, .	-⊦2,38 ·7 <del>6</del>	
1987-88	•	27,52.81	20,91 •49	6,61 ·32	25,31 ·55	18,70 -23	• •	+-2,21 -26	
1988-89	•	26,91 -09	17,83 · 26	6,49 · 70	26,23 -72	19,74 02	••	—1,90·70	
8 ·800—	Other expe	enditure	,						
	0	6,9	99-24	6,99	-24	12,55 -5	2	-⊦5 <b>,</b> 56 ·2l	
	Reasons f	or the final	excess of l	Rs. 5,56·28	lakhs have n	ot been inti	mated (Dece	ember 1989)	
9 · 102 –		er Supply—		-	1				
		ed Scheme)		•		-		•	
(002401	0		0000	10,00	00	10,06	24	+6.2	
		·=		Rs. 6.24 lak		been intim	ated (Decen	iber 1989).	
, 2054		Bridges—							
	ate Highway			•					
								•	
10.337	-Road Wo	)[Ko	· 3·96	• 4	•96	8,33 .02		+8,29	
	0	n . 40 - 6!1 -		s, 8,29 06 lak		<u>-</u>			
90 C		lot the tinal (	EYGBD OI <b>V</b> S	, 0,27 OU IAN	TA TIME TAR	-6400 -04		·	
	eneral— 2—.Machine	ry and Equip	ment—						
†1 -03	- TATHAMITI	- 2	. =	•		40 f	4	±18 °	

19.80

19 80

Q

+18.34

38 • 14

# Grant No. 21—contd.

		<del></del>						_
Reasons fo	or the final exc	ess of Rs.	18 ·34 lakhs	have 1	ot be	en intimate	d (Decemb	er 1989).
2245—Relief on acc Natural Cala	count of mities—	-						
02—Floods, Cyclone	es eťc.—				•	•	•	
12·106—Repair and damaged ro	restoration of coads and bridge		•					
· 8	16,0	00.00	.16,00 •0	0	1	17,32 · 78		÷1,32·78
Reasons for	r the final exce	ss of Rs. 1	,32 ·78 lakhs	have r	tot bee	n intimate	d (Decembe	
13·109—Repair and damaged w drainage a works—	restoration of Vater supply nd sewerage	٠,			. ·			
S	1,50	·00 ·	1,50.00	)	-	1,53 26		+3:26
Reasons for	r the final exes	s of Rs. 3	26 lakhs hav	e not b	een inti	mated (Dec	ember 198	9).
	ices where e							
•	.Head	r	Total grant			Actual cenditure	-	Excess + Saving -
,					(In la	khs of rupe	es)	
3054—Roads and Bri	idges—					•		-
80—General			-		-		٠.	. •
1 :001—Direction an Administration					· · .	٠	•	-
. <b>o</b>		• '•				4,13 01		+4,13 01
2515—Other Rural Development programmes—								
800—Other expendit	ure—-		•					
:06-Suspence-			•				•	
0	•	•			•	2,42.69		-⊦ <b>2,42</b> ⋅69
·001—Direction and Administration	l n <del></del>	••	-	•	:			1-2,72 -07
0	. •	••	•			1 ·49	-	<del>'</del> +1 ·49
215—Water Supply a Sanitation—	and '		•					,,-
02—Sewerage and Sanitation	•			•	-			٠.
001—Direction and Administration	<b>-</b>	•		۳			•	
Ô			11	٠ د	•	4 · 70		+4 ·70

### Grant No. 21-conid.

_	-			
2235—Social Security and Welfare—		,		
02-Social Welfare-				
5-800—Other expenditure—			•	
o ·		••	0.97	-1-0 -97
2245—Relief on account of Natural Calamities—	•			
01—Drought—				
6 800—Other expenditure—	·.			•
0 .			0.78	-1-0-78
Reasons for incurring expendite have not been intimated (December i	ure without provision 1989),	in the above s	ix cases (serial	nos. 1 to 6)
(v) Saving in the voted grant o	ecurred mainly under	: -	٠.	
Head .		Total grant	Actual expenditure	Excess-
		•	(In lakhs of	rupees)
2215—Water Supply and Sanitation—		•		•
01-Water Supply				
1-001—Direction and Administration—			•	
0	11,27.95	17,21 ·6Ì	6,67 ·04	—10,54·57
S	5,93 66	,17,21 01	0,01 07	10,57 57
Reasons for the final saving of	Rs. 10,54·57 lakhs ha	ve not been in	timated (Decem	ber 1989).
O2—Sewerage and Sanitation—			•	
2.105—Sanitation Services—		,	-	
0	1,00-00	1,75 ·00	94 ·04	<b>—</b> 80 ∙96
S	. 75·00 J			•
Reasons for the final saving of R	s. 80-96 lakhs have n	ot been intime	ated (December	r 1989).
01-Water Supply-				
3·102—Rural water supply programmes—				•
0	13,00 -00	13,00-00	12,43 64	<b>56 ⋅36</b>
Persons for the final saving of	Rs. 56·36 lakhs have	not been intim	ated (December	r 1989),

2059-Public Works 80-General 001-Direction and Administration-4-06-Execution-0 21,06 -60 S 58.73 21.63 - 38 R **—1 ∙95** Reduction in provision by Rs. 1.95 lakhs through reappropriation in March 1989 was due to (i) less claims for medical reimbursement by the Government employees (Rs. 14.89 lakhs), (ii) economy measures (Rs. 1.31 lakhs) and (iii) less payment of rent, rates and taxes (Rs. 0.85 lakh), partly set off by excess due to purchase of Jeeps (Rs. 8.46 lakhs) and revision of pay scales of Government employees (Rs. 6. 64 lakhs). Reasons for the final saving of Rs. 8.47. 39 lakhs have not been intimated (December 1989). 5.06-Supervision-0 1,52.34 S 28.74 1,81 -17 1,45 - 38 -35 -79 R 0.09 Reasons for the final saving of Rs. 35.79 lakhs have not been intimated (December 1989). 60—Other Buildings— 101—Construction— 6.03—Police— 0 31.50 28 - 35 16 47 11 .88 R Reduction in provision by Rs. 3-15 lakhs through reappropriation in March 1989 was due to economy measures. Reasons for the final saving of Rs. 11.88 lakhs have not been intimated (December 1989). 7-04-Jails-15.75 S 44 82 76 .58 46.75 -29 -83 R 16.01 Augmentation of provision by Rs. 16-01 lakhs through reappropriation in March 1989 was due to special repair of jails in view of the law and order situation in the State. Reasons for the final saving of Rs. 29.83 lakhs have not been intimated (December 1989). 8.07—Other Administrative Services-

0

Reduction in provision	by Rs. 2	87 lakh	is through	reappropriation	in	March, 198	9 was	due to	
economy measures.									

Reasons for the final saving of Rs. 4.04 lakhs have not been intimated (December 1989).

80-General-

001—Direction and Administration—

9.01-Direction-

Augmentation of provision by Rs. 1.95 lakhs through reappropriation in March 1989 was due to purchase of staff cars (Rs. 2. 12 lakhs) and enhancement of rent, rates and taxes (Rs. 1.12 lakhs), partly set off by saving due to economy measures (Rs. 1.29 lakhs).

Reasons for the final saving of Rs. 8.34 lakhs have not been intimated (December 1989).

105—Public Works
Workshop—

10-01—Public Works Workshop— O

O R 11·71 —1·17

10 -54

5.84

-4.70

Reduction in provision by Rs. 1.17 lakhs through reappropriation in March 1989 was due to economy measures.

Reasons for the final saving of Rs. 4.70 lakhs have not been intimated (December 1989).

001 - Direction and Administration --

11 .04—Land Acquisition—

1.02

11 -57

7.53

**-4·0**⁴

Reasons for the final saving of Rs. 4.04 takhs have not been intimated (December 1989).

12.05—Research and Laboratory—.

-0.09 <sub>.</sub>

3.71

2.38

---1 -33

Reasons for the final saving of Rs. 1.33 lakhs have not been intimated (December 1989).

3054-Roads and Bridges-

03-State Highways

13-800-Other expenditure-

0

22,00.00

22.00 .00

16,33 -79

-5,66 21

Reasons for the final saving of Rs. 5,66 21 lakhs have not been intimated (December 1989).

80—General—	1,		•	
14 · 799 — Suspense —				
0	3,50 03	3,50.00	3,32 • 78	<b>—17 ⋅22</b>
Reasons for the final saving	of Rs. 17·22 lakhs	have not been intir	nated (December	r 1989).
2401—Crop Husbandry—		•		
15.800—Other expenditure—	•	•		•
. О ,	1,08 ·50 · 7			- ,
R	<b>35 ·83</b>	<b>72 ·67</b>	10 <i>-7</i> 9	. —61 ·88
Reduction in provision by economy measures.	Rs. 35 83 lakhs 1	hrough reappropriat	ion in March 1989	was due to
Reasons for the final saving	of Rs. 61-88 lakhs	have not been intit	nated (December	1989).
2245—Relief on account of Natura Calamities—	al		: ·	:
02—Floods, Cyclones etc.—			• •	
16.107—Repair and restoration of damaged Government Off Buildings—	ice		•••••	
: <b>S</b> .	2,33.00	2,33.00	2,04 ·68	-28· <b>3</b> 2
		4		_
Reasons for the final saving of	Rs. 28 ·32 lakhs h	ave not been intima	ted (December 1	989).
Reasons for the final saving of 2202—General Education—	Rs. 28 ·32 lakhs h	ave not been intima	ted (December 1	989).
	Rs. 28 ·32 lakhs h	ave not been intima	ted (December 1	<b>989).</b>
2202—General Education—	Rs. 28 ·32 lakhs h	ave not been intima	ted (December 1	989). ·
2202—General Education— 80—General—	Rs. 28 ·32 lakhs h	ave not been intima	ted (December 1	989). ·
2202—General Education— 80—General— 800—Other expenditure—	f Rs. 28 · 32 lakhs h			
2202—General Education— 80—General— 800—Other expenditure—		ave not been intima	ted (December 1	989). —8:72
2202—General Education— 80—General— 800—Other expenditure— 17.12—Buildings—	14·80 —1·48	13 -32	4.60	<b>-8·72</b>
2202—General Education—  80—General—  800—Other expenditure—  17. 12—Buildings—  O  R  Reduction in provision by R	14.80 —1.48 } s. 1.48 lakhs t	13.32 brough reappropriati	4.60 on in March 198	—8·72
2202—General Education—  80—General—  800—Other expenditure—  17. 12—Buildings—  O  R  Reduction in provision by R economy measures.	14.80 —1.48 } s. 1.48 lakhs t	13.32 brough reappropriati	4.60 on in March 198	—8·72
2202—General Education—  80—General—  800—Other expenditure—  17. 12—Buildings—  O  R  Reduction in provision by R economy measures.  Reasons for the final saving	14.80 —1.48 } s. 1.48 lakhs t	13.32 brough reappropriati	4.60 on in March 198	—8·72
2202—General Education—  80—General—  800—Other expenditure—  17. 12—Buildings—  O  R  Reduction in provision by R economy measures.  Reasons for the final saving  2216—Housing—  01—Government Residential	14.80 —1.48 } s. 1.48 lakhs to of Rs. 8.72 lakhs	13.32 brough reappropriati	4.60 on in March 198	—8·72
2202—General Education—  80—General—  800—Other expenditure—  17. 12—Buildings—  O  R  Reduction in provision by R economy measures.  Reasons for the final saving  2216—Housing—  01—Government Residential Buildings—	14.80 —1.48 } s. 1.48 lakhs to of Rs. 8.72 lakhs	13.32 hrough reappropriati have not been inti	4.60 on in March 198 mated (Decembe	—8·72
2202—General Education—  80—General—  800—Other expenditure—  17. 12—Buildings—  O  R  Reduction in provision by R economy measures.  Reasons for the final saving  2216—Housing—  01—Government Residential Buildings—  18.106—General Pool Accommodation	14.80 —1.48 } s. 1.48 lakhs to of Rs. 8.72 lakhs	13.32 brough reappropriati	4.60 on in March 198	—8·72

Reasons for the final saving of Rs 6.55 lakhs have not been intimated (December 1989).

2210—Medical and Public Health-	_			
80—General—				
800—Other expenditure—		•		
19.01—Buildings—		•		
Ö	20 -41	, 1h 3a	17.13	<b>—1 ·2</b> 4
R	-2 04	18-37	11.12	
Reduction in provision by R measures.	s. 2·04 lakhs th	rough reappropriation in	March 1989 was du	e to economy
Reasons for the final savin	g of Rs. 1.24 l	akhs have not been inti	mated (December 19	989).
2203—Technical Education—		•	•	
800—Other expenditure—				
20.01—Building—			·	
о .	4⋅83 ]	4 · 35	3 <i>·</i> 23	1·12
R	_0 ·48	4.27	U-25	
Reasons for the final savi	ng of Rs. 1 ·12	lakhs have not been in	timated (December	1989).
(vi) Instances where the en	tire provision r	emained unutilised are p	given below :	
Head		Total grant	Actual expenditure (In lakhs of rupees)	Excess-+- Saving
3054—Roads and Bridges—			,	•
01-National Highways-				
1-337-Road Works-		•	•	
<b>O</b> ,	3,80 •00 }	4,80 .00		4.80 -00
S	ر 1,00∙00	4,00 00	••	- <b>-</b>
80—General—		•		
2.797—Transfer to/from Reserve Fund/Deposit Account—	1			
0	40 .00	40.00	•	<b>40 ·00</b>
3-107-Railway Safety Works-			•	
o <u>.</u>	25-00	25-00	·	<b>—25·00</b>
01—National Highways— 4·101—Permanent Bridges—		•		•
o	20 -00	20 -00	••	- <b>20 ·00</b>
04-District and Other Roads-			• . • • • • •	
3-800—Other expenditure—	_		•	
0	15•00	15-00	•• .	<b>–</b> 15·00

Reasons for non-utilisation of provision in the above five cases (serial nos. 1 to 5) have not been intimated (December 1989).

(vii) Saving (partly set off by excess as mentioned in note (viii) below) in the charged

Head	•	Total appropriation	Actual expenditure (In lakhs of rupees)	Excess+ Saving—
3054—Roads and Bridges—		-	,	
03—State Highways— 1.800—Other expenditure—		٠	•	
0	10 -00	10 .00		10·00
2059—Public Works—			,	
60—Other Buildings—				
101—Construction—	:		·	
. 2.07—Other Administrative Services—				
0	2.20	2,90	••	2.20
2215—Water Supply and San itation—	,			2120
01-Water Supply-	•			
3.001—Direction and Administration—		٠.		
0	1 -50	1-50		-1.50
Reasons for non-utilisation of not been intimated (December 1989)	entire provi	ision in the above	three cases (serial nos.	

Head Total Actual Excessappropriation expenditure Saving-(In lakhs of rupees) 2059—Public Works—

60-Other Buildings-

101—Construction—

1.06-Civil Works-

6 - 60

9.73

+3.13

Reasons for the final excess of Rs. 3-13 lakhs have not been intimated. (December 1989). Capital:

- (ix) The ultimate saving in the voted grant was Rs. 47,51.72 lakhs; however, Rs. 24,98 40 lakhs were anticipated as saving and surrendered in March 1989.
  - (x) The entire charged provision remained unutilised.

(xi) Savin and (	g (partly .counterbala xiii) below occurred	anced by excess under other imainly under :—	heads as mentioned	in note (xii)
Head		Total grant	Actual expenditure	Excess-1- Saving-
5054—Capital Outle	art on		(In lakhs of rup	ees),
Roads and E		1		
03—State Highways	<del>;</del>	•	-	
1 ·101—Bridges—		,	• •	
0	4,23.00	. 414.00	1 00 00	204.74
R	<b>9 ·00</b> }	4,14 .00	1,09 -26	—3,04 ·74 ∵
Reduction sanction of funds by	in provision by Rs. 9 the Government of In	lakhs through reappropriation dia.	in March 1989 wa	s due to less
Reasons fe	or the final saving of R	ks. 3,04.74 lakhs have not been	intimated (Decembe	r 1989).
2.337—Road Work	s— ,			•
, o	3,40.007	2,50 ·00	′. 1 <b>,</b> 93 -61	<b>− 56 · 39</b>
R	<b>—90</b> ∙00∫ _	00 00 وثر	1,93 -01	- 30 -39
Reduction sanction of funds	in provision by Rs. 90 by the Government of	lakhs through reappropriatio f India.	n in March 1989 wa	is due to less
Reasons fo	or the final saving of I	Rs. 56.39 lakhs have not beer	intimated (Decembe	r 1989).
03—State Highways	<b>⊢</b>			
3 ·052—Machinery Equipment		•		•
O	42.00	42.00	<b>31-11</b>	10-89
Reasons fo	or the final saving of I	Rs. 10.89 lakhs have not been	intimated (Decembe	er 1989).
4210—Capital Outl Medical and Health—				•
03—Medical Educa Training and				
4 · 105—Allopathy—	, -	1		
o	6,70 ·50			
R	—1,54·50∫	5,16.00	4,87 · <b>7</b> 2	<b>—28 ·28</b>
Reduction economy measures Sanitorium, Amritsa	(Rs. $1,60.50$ lakts), pa	54-50 lakhs through reappropri artly set off by excess for expan	ation in March 1989 sion and improvem	9 was due to ent of T.B.
Reasons fo	r the final saving of Rs	. 28 28 lakh have not been in	timated (December 1	989).
5-200-Other Syst	em—	•		
Q	<b>5</b> ·50	<b>5</b> • 50	3 -81	—1 :69

Reasons for the final saving of Rs. 1 69 lakhs have not been intimated (December 1989). 4202—Capital Outlay on Education Sports, Art and Culture-02-Technical Education-6-104—Polytechinics— 1,00 -00 75.00 3.59 71 ·41 -25·00 Reduction in provision by Rs. 25 lakhs through reappropriation in March 1989 was due to economy measures (Rs 60 lakhs), partly set off by excess due to introduction of new courses at Government Polytechnic for women at Jalandhar (Rs. 35 lakhs). Reasons for the final saving of Rs. 71 41 lakhs have not been intimated. (December 1989). -Capital Outlay on Family Welfare-7-106—Services and Supplies---(Centrally Sponsored Schemes) 1,09.00 81 66 Reduction in provision by Rs. 5-60 lakks through reappropriation in March 1989 was due to economy measure (Rs. 41 lakks), partly set off by excess due to provision of additional funds to the various schemes by the Government of India. Reasons for the final saving of Rs. 27.34 lakhs have not been intimated (December 1989). 4403—Capital Outlay on Animal Husbandry-8 · 106—Other Livestock-Development-16.00 15 - 10 2.28 -12 -82 Reduction in provision by Rs. 0-90 lakh through reappropriation in March 1989 was due to economy measure. Reasons for the final saving of Rs. 12-82 lakhs have not been intimated (December 1989). 9-101—Veterinary Services and Animal Health-15-00 19.71 +4 -71 –10 ·00 ľ Reduction in provision by Rs. 10 lakhs through reappropriation in March 1989 was due economy measure.

Reasons for the final excess of Rs. 4-71 lakhs have not been intimated (December 1989).

10:103--Poultry Development

Withdrawal of entire non-implementation of the scheme	provision through me 'Strengthening of S	cappropriation in tate Poultry Farm	March 1989 is'.	was due to
11 ·105—Piggery Development—	,	1	t ==	
<b>O</b> , .	2.00 -	2 -00	0.04	—1 ·96
Reasons for the final	saving of Rs 1-96 lakh	s have not been in	timated (Decen	iber 1989).
4235—Capital Outlay on Social Security and Welfare—	,		. ,	
02-Social Welfare-	•	•	·	
12·102—Child Welfare—				
0	20.00 }	15.00	11 - 58	3 -42
R	<b>⊸5·00</b> ∫	15 00		
to economy measures.  Reasons for the final	by Rs. 5 lakhs thr saving of Rs. 3.42 lakh	•		
13.800—Other expenditure—	<u> </u>			•
0	11.00	5 :00	2.79	-2.21
R	<b>6·00</b> ∫			
economy measure.	n by Rs. 6 lakhs throug	•	• .	
Reasons for the final 14.101—Welfare of Handicapp	saving of Rs. 2.21 laked—	hs have not been	intimated (Dece	ember 1989).
o	10.00	8 • 00	8 - 70	+0.70
R ·	—2·00 J			
partial implementation of the	n by Rs. 2 lakhs throug cheme 'Aid for rehabil	igation of disabled	persons.	
Reasons for the final	excess of Rs. 0.70 lakh	have not been	intimated (Dece	mber 1989).
4404—Capital Outlay on Dairy Development—	<i>!</i> ,	-		. ,
15.800—Other expenditure—	•		•	
0 .	12 00	<b>5-00</b>	8 · 56	+3.56
R	<b>7·00</b>	3-00	3 30	, 5 44
	on by Rs. 7 lakhs throug	gh reappropriction	in March 1989	was mainly due
Reasons for the final	excess of Rs. 3.56 lakh	is have not been	intimated (Dece	mber 1989).
(xii) Instances where	ntire provision remained	d unutilised are	given below:-	
Head	Total giant	Actu expend	ıal	Excess+ Saving—
5054—Capital Outlay on Roads and Bridges—	•	·	,	•
01-National Highways-		_		
1.337—Road Works—		, ,		, ,
0	30,50.00	17,00 00	• •	17,00 •00
Ŗ,	—13 <sub>•</sub> 50·00 }	' '		
		•	•	

Reduction in provision less sanction of funds by the	n by Rs. 13,50 lak Government of l	ths through	reappropria	tion in March 19	989 was due t
2.01—Permanent Bridges—		•			;
0	4,50 -00	1			
R	<b>—1,50</b> ·00	}	3,00 .00	••	3,00.00
Reduction in provisio due to less sanction of funds	n hu Da teo	lakhs thro ent of India	ugh reappro	priation in Ma	irch 1989 wa
02—Strategic and Border Roads—					
3 · 101—Bridges—					
o :	60 .00	1			
· R	10.00	}	50 •00		50 -00
Reduction in provision less sanction of funds by the	n by Rs. 10 lakh: Government of In	s through re	appropriatio	n in March 198	9 was due to
4262—Capital Outlay on Education, Sports, Art and Gulture,—			-		
02—Technical Education—	•				
4·104—Polytechnics—					•
(Centrally Sponsored Scheme	·		•		
<b>o</b> .	8,00,00	1			
R	<b>6,37 · 23</b>	}	1,62 · 77	••	—1 <b>,</b> 62.77
Reduction in provision to economy measure.	by Rs. 6,37 23 1	akhs through	ı reappropra	tion in March	1989 was due
01—General Education—					
5.202—Secondary Education—					
(Centrally Sponsored Scheme)			•		
0	12.00 ງ				
R	—10·00 }	-	2.00	••	<b>-2</b> ·00
Reduction in provision is economy measure.  6.205—Languages Development-	by Rs. 10 lakhs t	hrough rear	propriation	in March 1989	was due to
O ,	— 10⋅00 ງ	•		•	
R	37.00		47 -00	••	<b>—47 ∙0</b> 0
Augmentation of provisito provision of more funds for c		is through	reappropria	tion in March	1989 <b>was d</b> ue
04—Art and Culture—	<b>4. 2.</b>	, -	n Comblex	at Patiala,'	•
7. 105—Public Libraries—					

2.97

2.97

-2.97

Q

			· ·		
28 · 106—Museums—					1
0	<b>- 2</b>	·00	2 -00	••	2·00
4250—Capital Out Other Socia		•	•		
9.800—Other expe	enditure—				
(Centrally Sponsor	ed Scheme)				
O	75`-	00 7	<b>5-0</b> 0 .		<b>75 ·00</b>
4210—Gapital Outl Medical aud Health—					
03—Medical Ed Training an Research—		. •			
10·105—Allopathy	<del>/</del>		- ,	,	
(Centrally Sponsor	ed Scheme)				-
O	15				
R		. 1 •00 ∫ .	10-00	9.4	10-00
Reduction economy measure.	n in provision by Rs.	5 lakhs through r	eappropriation in l	March 1989 wa	is due to
4405—Capital Ou Fisheries—	tlay on				
11.800—Other cx	penditure—				
(Centrally Sponso	red Scheme)			•	
O	10	, 00 J			0.50
R	6	28	3. 72	••	3.72
Reductio	n in provision by Rs.	6.28 lakhs through	h reappropriation is	n March 1989 w	as due to
4404—Capital Ou on Dairy I	ıtlay Development—				
12-102—Dairy De Projects-			.`	,	
o	2.	00	2.00	••	-2.00
Reasons : not been intimate	for non-utilisation of a (December 1989).	entire provision in	the above cases	(serial nos. 1 to	12) have
(xiii) E	xcess occurred mainly	under the following	; heads :—	٠.,	
` Head		To gra		liture	Excess + Saving—
5054—Capital Or Roads and	utlay on Bridges—	-	/In result o	, Tuhana	
03-State Highw	ays—				
1.337—Road Wo	orks— ´		•		•
0	7,05	. 00	7,05-00	8,43-59 ,	+1,38.59

Reasons for the final excess of Rs. 1,38.59 lakhs have not been intimated (December 1989).

4202—Capital Outlay on Education, Sports, Art and Culture—

01—General Education—
2. 202—Secondary Education —

Secondary Education O

R

2,50-007 -1.86-00 [

64-00

3,25.87

+2.61.87

Reduction in provision by Rs. 1,86 lakhs through reappropriation in March 1989 was due to economy measure (Rs. 2,08 lakhs), partly set off by excess due to provision of more funds for the scheme 'Construction of New Buildings in High/Higher Secondary School' (Rs. 22 lakhs).

Reasons for the final excess of Rs. 2,61.87 lakhs have not, been intimated (December 1989).

02—Technical Education— 3. 105—Engineering/Technical

. Colleges and Institutes—

O

1,80-00

22.00 l

2,02.00

2,31 -35

**+29.** 3:

Augmentation of provision by Rs. 22 lakhs through reappropriation in March 1989 was for providing additional funds for the construction of new buildings of High/Higher Secondary Schools in the State.

Reasons for the final excess of Rs 29.35 lakhs have not been intimated (December 1989 ).

01—General Education—

03—Sports and Youth Services—

Sports Stadia---

4.800—Other expenditure—

O R 40.007 } 18.00 F

58.00

64.9

<del>+</del>6.91

Augmentation of provision by Rs. 18 lakhs through reappropriation in March 1989 was made for providing additional funds for the scheme Improvement in State School of Sports Jalandhar.

Reasons for the final excess of Rs. 6.91 lakhs have not been intimated (December 1989).

01-General Education-

5. 203—University and Higher Education—

0

24.00

21.03

28.62

<del>+</del>7.59

Reduction in provision by Rs. 2.97 lakhs through reappropriation in March 1989 was due to economy measures.

Reasons for the final excess of Rs. 7.59 lakhs have not been intimated (December 1989).

80—General—		•		
6.051—Construction—	•			
· o	- 5,25.00			
R	51-88	<b>5,76.</b> 88	5,92.62	+15.74
Augmentation to additional requirementalishs), (ii) Construction Secretariat Building at C (Rs. 28 lakhs) and (v) C lakhs), partly set off by s	its of funds for the of Watch Towers Chandigarh (Rs. 30 onstruction of boun	lakhs), (IV) Construct Idary wall around Press	in Punjab Bhawan N 1.55 lakhs), (iii) Con: ion of Sales Tax B s building at S.A.S.	cw Delhi' (Rs. 40 struction of Mini arrier at Shamboo
- Reasons for the	e final excess of Rs	. 15.74 lakhs have not	been intimated (Dece	mber 1989).
4403—Capital Outlay o Animal Husband	on ry			
7. 102—Cattle and Buffa Development—	alo		•	
ο .	16.00		. 05 44	
R	1.87	14.13	25.44	+11.31
Reduction in p. due to economy measur		87 lakhs through rea	ppropriation in Marc	h 1989 was mainly
Reasons for th	e final excess of F	Rs. 11.31 lakh have no	t been intimated (Dec	ember 1989).
8. 107—Fodder and Fee Development—	d		•	
O	2. 50	2.00	2·98 · ~	+0.98
R	·0· 50		2.70	-1.0.20
Reasons for th	ne final excess of R	s. 0.98 lakh have not	been intimated (Dec	ember 1989).
4405—Capital Outlay Fisheries—	on -			·
9.800—Other expenditu	re— `			
o	72-00	72.00	· ` 75.96	+3.96
Reasons for the	final excess of Rs.	3.96 lakhs have not h	een intimated (Decem	iber 1989).
4851—Capital Outlay and Small Indus	on Village stries—			•
10·102—Small scale In	dustries—			
Q 27·0	J 00	30-50	30 -23	<b>_0</b> ∙27̈́
R 3.5			·•	
to additional fequire:	ment for construct	3.50 lakhs through tion of building for de my measures (Rs. 4.50	Manchinette of series	arch 1989 was due lture (Rs. 8 lakhs),

4250—Capital Outlay on other
Social Services—

11 · 201—Labour—

O 35 · 00
R -32 · 00

3 · 00 35 · 90 +32 · 90

Reduction in provision by Rs. 32 lakhs through reappropriation in March 1989 was due to cut imposed by the Planning Department as economy measures (Rs. 35 lakhs), partly set off by excess to provide more funds for the scheme 'Opening of New I.T.I.'s in Rural/Non-represented areas' (Rs. 3 lakhs).

Reasons for the final excess of Rs. 32.90 lakhs have not been intimated (December 1989).

(Xiv) Instances where expenditure was incurred without provision of funds are given below:-

Head	•	Total grant	Actual expenditure	Excess+ Saving-
		(	In lakhs of nupees)	•
4059—Capital Outlay on Public Works—				
80—General—		•		
1.001—Direction and Administration—		•		
0		••	77.76	+77.76
2 ·052—Machinery and Equipment—		•	·	
0	••	••	2 · 36	+2.36
5054—Capital Outlay on Roads and Bridges—		•		
03—State Highways—			•	
3.001—Direction and Administration—		•	• .	
O .	••	••	27 -52	+27.52

Reasons for incurring expenditure without provision of funds in the above three cases (serial nos. 1 to 3) have not been intimated (December 1989).

(xv) Subventions from the Central Road Fund.—The additional revenue realised from increase in the excise and import duties on motor spirits is credited to a Fund constituted by the Government of India. From this Fund, subventions are made to States and Union Territories for expenditure on road development approved by the Government of India, the amount received as subventions is credited as grant from Government of India and an equal amount is transferred to the deposit account "Subventions from Central Road Fund" against provision made under this grant (Grant No. 21—Public Works).

The actual expenditure on the scheme is initially booked under this grant and subsequently transferred to the deposit account.

No subvention was received and accordingly no expenditure was incurred/adjusted against the deposit account during the year 1988-89. The balance at the credit of deposit account on 31st March 1989 was nil.

(xvi) Review of Machinery and Equipment Charges in the Public Works Department, Buildings and Roads Branch.—Machinery and Equipment charges compared to the works expenditure for 1986-87, 1987-88 and 1988-89 were as under:

	" 1986-87 (In lakhs c	1987-88 of rupees)	1988-89
Works expenditure under Revenue heads (excluding Public Health Branch)	3 <b>7,70,</b> 08	30,73 ·12	46,75 ·41
Machinery and Equipment Charges	—11-99	7.58	—13·35

(xvii) Review of establishment charges in the Public works Department, Buildings and Roads Branch—The percentage of establishment charges to works expenditure for 1986-87, 1987-88 and 1988-89 are given below:

•	1986-87	1987-88	1988-89
Works expenditure under Revenue heads (excluding public Health Branch)	g	•	
(In lakha of rupees)	37,70 · 08	30,73 -12	46,75.41
Establishment charges			
(In lakhs of rupers)	17.49 -92	2,42 -80	8,56 ·45
Percentage of establishment charges to works expenditure	46·41	7.9	18:32

(xviii) Suspense transactions—The expenditure under the grant includes Rs. 84,88.39 lakes under 'Suspense'. The nature of 'Suspense' transactions has been explained under the Appropriation Account of grant No. "15—Irrigation and Power".

An analysis of 'Suspense' transaction in this grant in 1988-89 together with the opening and closing balance is given below:—

Head	Opening f balance Debit Credit	Debit	Credit	Closing balanceDebitCredit
1	-010011	(In	lakhs of rupees)	Cigan
2059—Public Works—				
Stock	+10,60.50	47,69 ·12	49,35 -19	+8,94 ·43
Miscellaneous Works Advances	+9 <b>,</b> 59 ·21	4,02 · 56	4,55.82	<b>-</b> +9,05⋅95
Total .	-+20,19 -71	51,71 .68	53,91 -01	+18,00-38
2215—Water Supply and Sanitation—		•		•
Stock	+3,03 ·26	25,53 -55	23,19 -48	+5,37.33
Miscellaneous Works Advances	<b>+9,</b> 17 ·84	1,37 ·54	3,04 · 24	47 <b>,</b> 51 ·14
Total .	+12,21 ·10	26,91 .09	26,23 · 72	- -12,88 ·47

2515—Other Rural Development Programmes—	; ();		,	
Stock	<b>_99·39</b>	2,17.51	1,61 -81	-43·69*
Miscellaneous Works Advances	+30.08	25 · 19	15.70	+39 ·57
Total	69-31	2,42 · 70	1,77-51	-4:12
3054—Roads and Bridges—	i' !'			
Stock	+39-54	3,26 · 35	2,85 62	+80 •27
Miscellaneous Works Advances	+20 50	6 42	4 · 38	+22.54
Total	+ 60 •04	3,32.77	2,90 00	+1,02 -81
4059—Capital Outlay on Public Works—	1 .			
Stock	+0 -55			+-0 •55
Miscellaneous Works Advances	+0.36	· · · · · · · · · · · · · · · · · · ·		+0.36**
Total	- <del>1</del> ;0.91	• •		<b>-+0·91</b>
5055—Capital Outlay on Road Transport—	1			
799—Šuspense— Stock	<b>-4</b> -57	25 -41	25-61	4.77*
Miscellaneous Works Advances	4-51	24 -74	21 <b>·7</b> 0	+7.55
Total _	_0.06	50 ·15	, 47 •31,	+2.78

<sup>\*</sup>The minus balance is due to non-adjustment of debits for which the matter is under correspondence with the department.

<sup>\*\*</sup>The debit balance pertains to the period prior to 1st April 1974 which is yet to be adopted by the Public Works divisions concerned under the revised classification effective from 1st April 1974. The matter for its adoption is under correspondence with the Department.

### Grant No. 22-Revenue and Rehabilitation

, ,	Total grant/ 'appropriation	Actual expenditure	Excess+. Saving—
•	Rs.	Rs.	Rs.
Major heads :			
2029—Land Revenue,	•		·
2030-Stamps and Registration,		<b>∽</b>	
2052—Secretariat—General Services,			· .
2053-District Administration,			
2235—Social Security and Welfare,		•	
2245—Relief on account of Natural Calamities,		in the second of the second	ing the residence of
2251—Secretariat—Social Services,		· · · · · · · · · · · · · · · · · · ·	
2252—Other Social Services,	•	•	
3451—Secretariat—Economic Services and		1.50 1.04	
3454—Census Surveys and Statistics	·		
Voted-			•
Original 32,07,31,000	1,40,48,28,000	1,40,09,72,431	-38,55,569
Supplementary 1,08,40,97,000 )  Amount surrendered during the year			
Charged—		•	•••
Original 26,68,000	26,68,000	1,89,610	24,78,390
Supplementary  Amount surrendered during the year (March 1989)	J		3,44,000

#### Notes and comments-

<sup>(</sup>i) In view of the final saving of Rs. 38-56 lakes in the voted grant, the supplementary provision of Rs. 1,08,40.97 lakes obtained in March 1989 proved excessive.

<sup>(</sup>ii) Rupees 3.44 lakhs were surrendered in March 1989, ultimate saving in charged grant was Rs. 24.78 lakhs.

(iii) Saving in (iv) below) occurred ma	voted grant, () inly under :—	partly set off by	excess under other	heads menti	oned in note
Head		· ·	grant ex	Actual penditure hs of rupees)	Excess-1- Saving—
2245—Relief on account	of Natural Cal	amities—	. (		
02-Floods, Cyclones	etc.—	!		-	
1.113—Assistance for re of houses—	pairs/reconstruc	tion		•	•
S		43,52.00	43,52.00	• • •	43,52.00
2.104—Supply of Fodde	· 	•			
<b>s</b>	× 5	3,50.00	3,50.00	••	<b>—3,50 00</b>
3.117—Assistance to Fa	rmers for purch	nase			
S		2,08.00	2,08.00		2,08,00
4.111—Ex-gratia paymen	ts to bereaved	٠, ,			
families— S	•	1,00.00	1,00.00	• •	-1,00.00
Entire provision which have not been in	n in the above timated (Dece	cases (serial n mber 1989)	os. 1 to 4) remain	ed unutilised -	, reasons for
01—Drought—	1 1		-	•	
5.101—Gratuitous Relie	<u>"</u>	tı .			
O		`; <b>5.00</b>	5.00	-1.97	<b>—3 03</b>
Reasons for the	final saving o	of Rs. 3.03 lak	hs have not been int	imated (Dece	mber 1989).
2235—Social Security an	d Welfare-	1			
60—Other Social Secu programmes—	rity and Welfa	re ¦'	,		•
110—Other Insurance S	chemes—		•		
6.09—Relief to persons	affected by rio	its—ı	-		•
0	*; .	3,50.იი	•		
. <b>S</b>	•;	3,50.00	7,00.00	6,13.82	<b>86</b> .18
Reasons for the	final saving of	f Rs. 86.18 lakh	haye not been intin	nated (Decem	ber 1989).
2053—District Administr	-	1			
. 093—District Establish		!-			
7.01—District Establish		1			
0		7,05.93 ]	•		
S	•	2,71.06	9,76.99	9,21.83	55,16
•	final saving		chs haye not been int	idental (Da	
rosotio rot tin	,	, , , , ,,,,,,,,,,,,,,,,,,,,,,,,,,,,,,	rus nake not necij 1iji	ritigren (Dece	moer 1989),

	Olume 1407 AZ	· VIII WI		
094-Other Establishments-				
8.01—Sub-Divisional Establishmen	ıt—			
0	ر 41.75	co ed		0.66
Š	19.14	. , 60.89 -	52.23	8. <b>6</b> 6
Reasons for the final savi	ng of Rs. 8.66 lakhs h	ave not been intimat	ed (December	1989).
9.02—Copying Agency Establishm	ienis	-	•	•
0	20.09 }	•		
S	_7.82 <sup>1</sup> }	27.92	24.38	<del>3.54</del>
R	0.01			
Reasons for the final sav	ing of Rs. 3.54 lakhs l	nave not been intimat	ed (December	1989).
2029—Land Revenue— 103—Land Records— 10.02—District Establishment—		- 		
0	10,12.71			
S	73 · 67	11,08.18	10,63.68	-44.50
· R	21.80			
In view of the final saving of reappropriation in March 1989 whand revision of pay scales, prove	nich was mainly due to	tation of provison by I grant of additiona	ks. 21.80 lakhs I dearness al	through lowance
Reasons for the final savin	g of Rs. 44,50 lakhs h	ave not been intimte	d (December	1989).
800—Other expenditure—			•	
11.04—Payment of War Jagirs—	•			
0	20.00 \		_	
R	<b>—2</b> 0.00 ∫	••	••	••
Withdrawal of the entire implementation of the scheme by t	provision in March 1989 he Government.	through reappropria	tion was due	to non-
12.01—Agrarian Reforms—				•
0	69.75 }	67.04	56.98	10, 706
R	—2.71 J			35, 35
Reduction in provision by economy measures (Rs. 9.01 lakhs) allowance and revision of pay scal	narily set off by exc	ess due to grant o	i additional	dearness
Reasons for the final sa	aving of Rs. 10.06 lakh	s have not been intim	ated (Decembe	er 1989).
2030-Stamps and Registration-		• •		•
02-Stamps-Non-Judicial-	-	•		
13.102—Expenses on Sale of Star	nps			
0	<sup>-</sup> 25 <b>.</b> 20	25.20	4.58	<b>-20,62</b>

·25.20

0

Reasons for the fi	nal saving of	Rs. 20.62	iakhs have	not been	intimated	(December 1989).
. 01—Stamps—Judicial—		; !		-		
14-101—Cost of Stamps—		1 1	•		•	`
ο -	6.00		6.00	, ,	3 · 34	<b>—2 66</b>
Reasons for the final	saving of Rs.	2 · 66 lakh:	s have not l	been intima	ited (Decem	ber 1989).
3451—Secretariat—Econom Services—	ic' ,		•	-	•	
090—Secretariat—	i. i	, ` `		•		•
15.02—Agriculture and All Services—	ied !				•	
0	51 417		de 00	•	-	
Š	15 58		66.99		59 69	<b>7·30</b>
Reasons for the fina	l saving of Rs	. 7 •30 lakh	s have not	been intim	ated (Decem	ber 1989).
(iv) Excess occurred main		, .	•		•	1
Head	,	;	- Total		Actual	T=-3 1
. Head		: .	, grant		xpenditure	Excess + Saving-
2245—Relief on account of Calamities—	Natural			(In lakhs	of rupees)	i*
02—Floods, Cyclones etc	_,	· •		•		
1.101—Gratuitous Relief—	· , , , , , , , , , , , , , , , , , , ,					
1.101—Quantitoda Kenet—	: : :	t	•	•		a.
S S	· 5,88 ·37	į ·	55,58	37	1,06,99 -98	+51,41 ·61
Reasons for the fina	excess of Rs	. 51,41 -61	lakhs have n	ot been int	imated (Dec	zember 1989).
2235-Social Security and			,		(	, , ,
01—Rehabilitation—	٠ .			_		• .
112—Relief and Rehabilit persons affected by I Conflict, 1971—					y	
2.01—Relief and Rehabilita persons uproofed fro affected areas—		• .				. :
• 0	1.13		. 1.13	٠.	33 -56	+32.43
Reasons for the final	excess of Rs	. 32·43 lal		t been int	-	
2030—Stamps and Registrat				, ,		equiter 1909)
02—Stamps—Non-Judicia	l <b>—</b>	,			-	• .
3 · 101—Cost of Stamps—			* 1	<i>:</i> •		
	1 -02)			•		-
	0.88	-	· //n .n/s		es o.	
	Ì	•	· 42 ·07	•	<b>57·6</b> 1	+15· <b>5</b> 4
R	0.17)		•			•

Reasons for t	he final excess of Rs. 15:	54 lakhs have not been i	ntimated (Decembe	ř 1989). –
01—Stamps—Judici:	ıl—		. •	ı
001—Direction and	Administration—			•
4.01—Direction—				
0	0.14	0.74	· 2·48	-⊦1·74
S	0.60∫`	•		,
Reasons for	the final excess of Rs. 1.	74 lakhs have not been i	ntimated (December	r 1989).
5·102—Expenses on	Sale of Stamps—	•	• .	•
<b>o</b>	0.81	. 0-81	1 <b>·60</b>	-1-0·79
Reasons for t	he final excess of Rs. 0.79	9 lakh have not been in	timated (December	1989).
2052—Secretariat—	•			
General Serv	ices-			
099—Board of Reve	enuc	-	-	
6.01—Revenue, Exc	ise and Taxation—	-		
O	1,76·27 <u>)</u>	A 16 40	2 27 62	44 4-
S	40 •21 } •	2,16 ·48	2,27 •93	+11 -45
Reasons for t	the final excess of Rs. 11	45-lakhs have not been is	ntimated (December	· 1989).`
2053—District Admi	nistration—			•
101—Commissioners	<del>-</del>			
7.01—Commissioner	rs—			
0	37 -83.)	, , , , , , , , , , , , , , , , , , ,		. en Mo
S	13 -31	51 ·14	61 ·84	+10.70
Reasons for t	the final excess of Rs. 10	70 lakhs have not been	intimated (Decemb	er 1989).
. ,	n respect of charged appr	•	•	
- Head		Total_ appropriation	Actual expenditure	Excess + Saving—
			(In lakhs of rupe	es)
2029—Land Revenu	1e	-	•	-
103-Land Records	<b></b>			
1-02—District Estab	olishment—	•	-	
o	<i>22 ·00</i> ]	<i>19 ·8</i> 0	0.02	- 19·78
R	<i>- 2 · 20</i> ∫	19.90	• .	-19-70
Reduction in	provision by Rs. 2.20 lal	khs was due to economy	measures.	
Reasons for	the final saving of Rs. 19	-78 lakhs have not been	intimated (Decembe	er 1989).

### Grant No. '22-concld.

2053-District Administrat	ion—				
093—District Establishme	nts				
2.01-District Establishm	ents—		•		
<b>o</b> '	<i>3 ·58</i>	2 ·80	- 1 · 79	•	1.01
R	_0·78 J <sup>c</sup>	2 '00'	1.72		1 01

Reduction in provision by Rs. 0.78 lakh through reappropriation in March 1989 was due to economy measures.

Reasons for the final saving of Rs. 1.01 lakhs have not been intimated (December 1989).

## Grant No. 23

Grant No. 23—Rural	Development and	Panchayats	
	Total grant/ appropriation	Actual expenditure	Excess+- Saving
	Ŗs.	Ŗs.	Rs.
Revenue			
Major heads			•
2013—Council of Ministers,		_	
2245—Relief on account of Natural Calamities,			
2415—Agricultural Research and Education,		•	
2505—Rural Employment,			
2515—Other Rural Development Programmes and			
3604—Compensation and Assignments to Local Bodies and Panchayati Raj Institutions	•		٠.
Votcd			
Original 44,70,85,000 Supplementary 11,79,54,000	, 5,50,39,000	52,87,17,260	<b> 3,63,21,740</b>
Amount surrendered during the year (March 1989)		ı	13,29,000
Charged-		•	
Original 44,000			
Supplementary 4,09,000 \int \tag{5} .	,53,000	••	<b>4,53,</b> 000
Imount surrendered during the year			••
Capital:			
6515—Loans for other Rural Development Programmes—			
Voted			
Original 46,00,000 }	6,00,000	96,00,000	
Supplementary 50,00,000 5	-,-0,000	,	••
Amount surrendered during the year			••
Notes and Comments—			

<sup>(</sup>i) In view of the final saving of Rs. 3,63.22 lakhs in voted grant, the supplementary grant of Rs. 11,79.54 lakhs obtained in March 1989 proved excessive.

(ii) Rupees 13 · 29 lakhs were surrendered in March 1989, ultimate saving in voted grant was Rs. 3.63.22 lakhs.

(iii) The entire charged appropriation of Rs 4.53 lakhs remained unutilised and was not surrendered.

(iv) Saving in the voted grant (partly set off by excess under other heads mentioned in note (v) and (vi) below) occurred mainly under:—

Head

Total Actual Excess+
grant expenditure Saving—

(In lakhs of rupees)

2515—Other Rural Development Programmes—

001-Direction and Administration-

1.01-Administration-

Augmentation of provision by Rs. 15·10 lakes through reappropriation in March 1989 was due to (i) implementation of the recommendation of Third Pay Commission (Rs. 16·15 lakes), (ii) revision of daily wages (Rs. 0·50 lakes) and (ii) payment for liveries (Rs. 0·45 lakes), partly set off by saving due to economy measures (Rs. 2 lakes).

Reasons for the final saving of Rs. 1,11 96 lakhs have not been intimated (December 1989).

800 - Other expenditure -

2.04—Interest Subsidy on loans to be advanced to the Economically Weaker sections under I.R.D.P. in Rural Areas

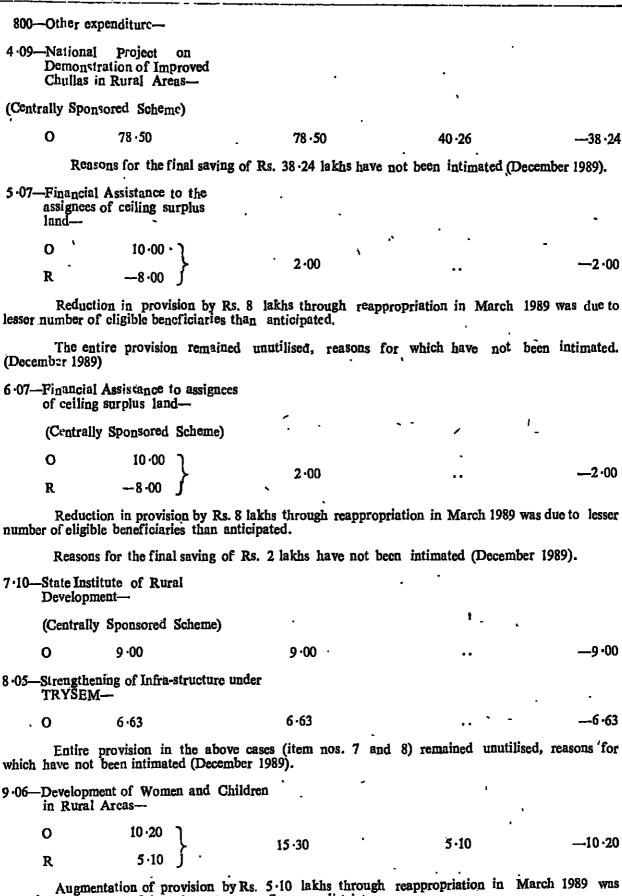
Reduction in provision by Rs. 57 lakhs through reappropriation in March 1989 was due to lesser number of eligible beneficiaries than anticipated.

The entire provision remained unutilised reasons for which have not been intimated (December 1989).

101-Panchayati Raj-

3-02-Directorate of Panchayats-

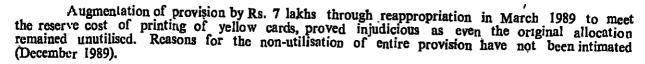
Reasons for the final saving of Rs. 58,47 lakhs have not been intimated (December 1989),



due to enhancement of the scheme to cover Sangrur district.

Reasons for the final saving of Rs. 10-20 lakhs have not been intimated (December 1989).

101—Panchayati Raj—			• · · · · · · · · · · · · · · · · · · ·		
10 06—Consolidated and Developmen to District Board—	t grant ,	•			
, <b>o</b>	14 · 45	)		•	
R	-2·84 <sub>_</sub>	<b>}</b>   ,	11 •61	11 -61	· · ·
Reduction in provision by Rs. economy measures.	2-84 laki	s through	n reappropriation	on in March 1989 v	vas due to
11 03—Assistance to Local Bodies for Primary Education—by Develor ment Department—	)- •		ı	. •	•
` <b>o</b>	23 -60	) .	-	•	-
R	2 -36	}	21 -24	21 -24	• •
Reduction in provision by R to economy measures.	s. 2·36 la	khs thro	ugh reappropris	ation in March 1989	was due
800—Other expenditure—	•				
12.02—Assistance to Panchayat Samitic for Minor Works-Roads—	es , ,ı	-,			
0	21 :80	)	40.40	•	
R .	-2 · 18	Ì	19 -62	. 19-62	••
Reduction in provision by Rs. 2 economy measures.	2·18 lakh	s through	reappropriati	on in March 1989 w	as due to
101—Panchayati Raj—					
13.05—Assistance to Panchayati Raj F - Prishad by the Development Dependent—	Ched part-	. ,			,
Ο,	20 -007		• •		
R	2 .00	· .	18.00	18 -00	
Reduction in provision by Rs. economy measures.	2 lakhs	through	reappropriatio	n in March 1989 w	as due to
01-Direction and Administration-	•				
14-04-Monitoring Cell at the State Headquarter under I.R.D.P.				•	
(Centrally Sponsored Scheme).		•			
· <b>o</b>	1.50		1 •50	·	1.50
The entire provision remained intimated (December 1989).	unutilised	in the ab		as for which have n	—1·50 not been
101—Panchayati Raj—	•				
15·14—Issue of Yellow Cards for Identification of weaker section—	;	•			-
0 .	1 -00ე	-	•	200	
R	7-00 }		8 00		8 -00



800-Other expenditure-

16 08—Composite Rural Training Technological Centre—

O 1.00)
R -1.00)

Withdrawal of entire provision through reappropriation in March 1989 was due to non-implementation of the scheme by the Government of India.

17.08—Composite Rural Training Technological Gentre—

(Centrally Sponsored Scheme)

O 1.00 R —1.00)

Withdrawal of entire provision through reappropriation in March 1989 was due to non-implementation of scheme by the Government of India.

2505—Rural Employment—

60-Other programmes-

18 ·101—Employment Guarantee Scheme—

(Centrally Sponsored Scheme)

O 10,00 00 7,60 00 7,03 20 --56 80 R -2,40 00

Reduction in provision by Rs. 2,40 lakes through reappropriation in March 1989 was due to modification and reduction of grant by the Government of India.

Reasons for the final saving of Rs. 56.80 lakhs have not been intimated (December 1989).

2245—Relief on account of Natural Calamities—

02—Floods, Cyclones etc.—

19·107—Repairs and restoration of damaged Government Office Buildings—

S · 1,00·00 1,00·00 60·00 —40·00

Reasons for the final saving of Rs. 40 lakhs have not been intimated (December 1989).

3604—Compensation and Assignment to Local Bodies and Panchayati Raj Institutions— 200—Other Miscellaneous Compensations and Assignments... 20 ·11—Compensation to Panchayat Samities in Lieu of Tax on the sale of Country Liquor-1.75 .00 5,46 -27 7,30 .00 7;12 97 -17 -03 8 73 Augmentation of provision by Rs. 8.73 lakhs through reappropriation in March 1989 was due to clearance of past liabilities. Reasons for the final saving of Rs. 17.03 lakhs have not been intimated (December 1989). 101-Land Revenue-21 01- Grant-in-aid to the Panchayats on the basis of 40% of Land Revenue-45 -00 45 .00 R Reduction in provision by Rs. 5 lakhs through reappropriation in March 1989 was due to economy measures. 200—Other Miscellaneous Compensations and Assignments-22 06—Compensation of District Boards for loss of income from ferries under the. Northern Indian' Ferries Act---2.82 Reduction in provision by Rs. 0.34 lakh through reappropriation in March 1989 was due to economy measures. Reasons for the final saving of Rs. 2.52 lakbs have not been intimated (December 1989). 2013—Council of Ministers—

23 · 105—Discretionary grant by Ministers-

01—Discretionary grants for development purposes—

Reduction in provision	by Rs. 12.50 lakhs through reappropriation in Marc lakhs) and non-allocation of funds (Rs. 2.50 lakhs).	h 1989 was due
to economy measures (Rs. 10	lakhs) and non-allocation of funds (Rs. 2.50 lakhs).	•

Reasons for the final saving of Rs. 1.95 lakhs have not been intimated (December 1989).

(v) Excess over the provision occurred under the following heads:-

Head Total Actual Excess-i-grant expenditure Saving—

(In lakhs of rupees)

2505-Rural Employment-

1.701- National rural employment programmes-

(Centrally Sponsored Scheme)

Augmentation of provision by Rs. 2,40 lakhs through reappropriation in March 1989 was based on actual requirements.

Reasons for the final saving of Rs. 72:09 lakhs have not been intimated (December 1989).

2.701—National rural employment programmes—

Reasons for the final excess of Rs. 66.19 lakhs have not been intimated (December 1989).

2515—Other Rural Development programmes—

800-Other expenditure-

3.03—Assistance to Rural
Development Agencies
under Integrated Rural
Development Programme—

Augmentation of provision by Rs. 50.55 lakhs through reappropriation in March 1989 was due to requirement of more funds to match the State Government share with that of Government of India.

Reasons for the final saving of Rs. 16.32 lakhs have not been intimated (December 1989).

4.09—Pavement of streets and Construction of Drains—

O 3,80·00 3,80·00 4,00·22 -+20·22

Reasons for the final excess of Rs. 20.22 lakhs have not been intimated (December 1989).

•		<del></del>		
5-03—Promotion and strengthen- ing of Mahila Mandals—				
O 8-12	•	8 12	19 -87	+11 ·75
Reasons for the final excess of Rs.	. 11·75 laki	is have not been in	timated (Decem	har 1000\
6.02—Study Tour of Non-	· .		(2000)	Del 1969).
O -0.40	-	<b>' 0 -40</b>	4.11	' +3·71
Reasons for the final excess of Rs	s. 3·71 lakh	s have not been i	ntimated (Decen	1000\
800—Other expenditure—				1989J
7.07—Assistance to Panchayati (loan) Raj Institution for Reye- nue earning Scheme—		,		,
O 4.007		•	•	
R 0.55		4 · 55	<b>7</b> -65 ·	+3.10
Augmentation of provision by Rs. 0 implementation of the recommendation of the	55 lakh thro Third Pay C	ugh reappropriatio	n in March 198	9 was due to
Reasons for the final excess of Rs. 3,			ed (December 10	
001—Direction and , - Administration—	,	in most poor illefuldi	eu (December 19	989). · ·
8-04—Monitoring Cell at State Head- quarters under I.R.D.P.	<b>,</b> .			
O 1.801	=			
R 0.30∫		2.10	5-12	+3.02
Augmentation of provision by Rs. 0.2 to implementation of the recommendations of	30 lakh thro the Third I	ough reappropriati	on in March 19	
		a) comingazion,	•	
Reasons for the final excess of Rs. 3.0 9.02—Cattle fair	is igrita usa	e not been intimate	d (December 19	89). 7
Staff—		•	•	•
O 9.44		10		
R 3·13 <sup>1</sup> /	•	12 · 57	11 -47	<b>1</b> :10
Augmentation of provision by Rs. 3 mainly, due to implementation of the recommer	·13 lakhs	through reapprop	riation in Marc	h 1989 was
Reasons for the final saving of Rs. 1.	10 lakhs hay	e not been intimate	ted (December 1	•
800—Other expenditure—		Dean Millia	red (December 19	989).
10·13—State Institute of Rural Develop- ment—			•	
·· O 6-00	.:	6·00·	0.70	•
Reasons for the final excess of Rs. 2 le	akhs have .		8.00	+2.00
2 22 22 250 250	MRTV I	ros need intimated	(December 1989	).

	<del></del>			
003—Training—		,	<del></del>	<del></del>
11 ·01—Training—		•	1	•
O	6 ∙30]			
R	} 2·00∫	8 · 30	8 - 30 `	••
Augmentation of proving the recommo	ision by Rs. 2 lakhs the endation of the Third	hrough reappropriation  Pay Commission.	in March 198	39 was due to
3604—Componsation and Assignments to Local Bodies and Panchyati Raj Institutions—				·
200—Other Miscellaneous Compensations and Assignments—	١ .			
12-03—Grant to Zila Parishads for loss on account of abolition of profession Tax—				
0	32 -94 ]		<b>•</b>	
R	<b>3 ·30</b> }	29. 64	47 ·88	+18 ·24
Reduction in provision economy measures.	n by Rs. 3·30 lakhs th	arough reappropriation	in March 198	39 was due to
Reasons for the final	excess of Rs. 18.24 Ja	akhs have not been intir	nated (Decemb	ér 1989).
13-08—Payment of compensation to Jagirdars whose, land were resumed under Resumption of Jagir Act—	on s		•	
. 0 ,	ر 171			
Ř	رُ 0.07	. 0.64	2 - 82	+2-18
Reisons for the final e	excess of Rs. 2-18 lak	hs have not been intima	ited (December	1989).
(vi) Instances when	xpenditure was incurr	ed without provision of	f funds are giv	en below :
Herd		Total grant	Actual expenditure	Excess-t- Saving-
3694—Compensation and Assignments to Local Bodies and Panchayati Raj Institutions—	•	(In	lakhs of rupce	s) ,
200—Other Miscellaneous Compensations and Assignments—	•			•
·13—75% Grant-in-aid to Municipal Corporation in lieu of Road and Passen- ger Tax—		•		

2.02—Grant to Municipal Committees on account of abolition of Profession Tax—

0.21

+0.21

3-14—Grant-in-aid to Panchayat Samities for loss on account of profession Tax—

0.10

+0.10

Reasons for the final excess in the above three cases (serial nos. 1 to 3) have not been intimated (December 1989).

# Grant No. 24

Grant No. 24—Scien	ce, Technology and	Environment	•
	Total grant	Actual expenditure	Excess + Saving—
Revenue :	Rs.	Rs.	Rs.
Major heads:			1
3425—Other Scientific Research and			
3435—Ecology and Environment			_
Original 23,00,000  Supplementary .   Amount surrendered during the year	23,00,000	18,25,000	4,75,000
Capital:			. ••
Major head:		•	•
5425—Capital Outlay on other Scienti- fic and Environmental Research			
Original 1.22,00,000 } Supplementary	1,22,00,000	1,15,35,000	<b>6,65,0</b> 00
Amount surrendered during the year		•	
Notes and comments :	• .	•	
Revenue:	٠,		
(i) Saving (partly set off by excess under ano	ther head mentione	d in note (ii) below) occ	urred mainly
under the following heads:— Head	Total grant	Actual expenditure (In lakhs of rupees)	Excess+ Saving—
3-135—Ecology Environment—			
60—Others—			
800—Other expenditure—			
1.01—Scheme regarding giving support to the District Environment Committees—	٠.		
O · 15·00	15 -00	12.00	3 •00
Reasons for the final saving of Rs. 3 la	khs have not been	intimated (December 1989	)).
2.03—Support to Voluntary Organisations—	, ,		
O 3.00 ] .	1 •00		1.00
R —2.00 }	1 -00		<b>—1·00</b>

Reduction in provision by Rs. 2 lakhs through reappropriation in March 1989 was due to diversion of funds to the scheme 'Assistance to other Scientific bodies'.

Reasons for the final saving of Rs. 1 lakh have not been intimated (December 1989).

Head `		Total grant	Actual exponditure	Excess+ Saving-
	•	• • •	(In lakhs of rupees)	
3425—Other Scien	ntific Research—	,		
60—Others—			-	
200—Assistance bodies—	to other Scientific	. '	•	
03—Technical a	and Secretariat staff—		•	•
O · · R	3·00 } 2·00 }	5-00	5.00	
Augmentating of exce	ss expenditure by Te	s. 2 lakhs through reapp chnical and Secretariat st agency for the implemen	taff.of Punjab State Co	989 was due to uncil for Science
Capital:	-			1
(iii) Savin under:—	g (partly counterbalar	nced by excess as mentio	ned in note (iv) belew)	occurred mainl
He ad		, Total grant	Actual expenditure	Fxcess+ Saving-
	•	•	(In lakhs of rupec	s)
5425—Capital O	utlay on Other Scient onmental Research—	ific '		
800—Other expe	enditure—	•		• •
1 ·06—Sponsored	Science and Technology	ogy , .		
approved ]	Extension through Institution in the state	<del>3</del> ,	,	
approved 1	Institution in the state 20.00 }	<del>) —</del>	14 -50	—4·50
approved 1	Institution in the state	. 19·00	14-50	4·50
O  R  Reduction to diversion of f	Institution in the state $ \begin{array}{c} 20.00 \\ -1.00 \end{array} $ in provision by Rs.	<del>) —</del>	riation in March 1989	was mainly due
approved I  O  R  Reduction to diversion of f Agriculture and I	institution in the state  20 00  -1 00  in provision by Rs. funds to the scheme 'crigation sector''.	19·00 1 lakh thröugh reapprop	riation in March 1989 and Acrial photograph	was mainly due y Technology in
approved I O R Reduction to diversion of f Agriculture and I Reasons	institution in the state  20 00  -1 00  in provision by Rs. funds to the scheme 'crigation sector''.	19.00  1 lakh through reapprop "Use of Remote sensing	riation in March 1989 and Acrial photograph	was mainly due y Technology in

Augmentation of provision by Rs. 2 lakhs through reappropriation in March 1989 was based on actual requirements.

Reasons for the final saving of Rs. 5 lakhs have not been intimated (December 1989).

					i	
3 · 04, Ge	Agro-Residue Ba	sed Power			·	<del></del>
Ċ	0	2 -99		2 -99	••	2.99
	Re isons for the	noņ-utilisation	of the entire pr	ovision have no	ot been intimated (De	
4 - 02 5	State subsidy on S				` .	
C	)	3 -00)				`
F	R	<b>2</b> ·00 }		1 -00	1 -00	••
actual r	Reduction in preequirements.	ovision by Rs.	. 2 lakhs throug	gh reappropria	tion in March 1989	was based on
	Community and I Biogas Plant—	nstitutional		•		
C	)	20 -00		20 -00	18 ·75	<b>—1</b> •25
	Reasons for the	final saving of	Rs. 1 ·25 lakhs	have not beer	i 'intimated (Decembe	er 1989).
	apporting Volunte rganisations—				•	ŕ
	0	1 ·00				
	R	<b>1</b> ·00∫	•	٠	••	••
was due	Withdrawal of the to non-implement	ne entire provi station of the s	ision of Rs. 1 scheme. s	lakh through	reappropriation in	March 1989
208—Ec	ology and Enviro	nment—				
	oviding I No. M ater Testing Lub		•			
	0	7.00		7.00	3-50	<b>3 ·50</b>
	Reasons for the	final saving of	Rs. 3.50 lakhs	have not been	intimated ( Decen	iber 1989 ).
	(iv) Excess occu	rred under :-	_			
	Head			Total grant	Actual 'expenditure	Excess Saving
•			-	C	In lakhs of rupees)	
Sc	eptial Outlay on clientific and Envi	other ronmentai				
:00—Oth	er expenditure—				•	•
Pro ex	tegrated Rural E ogramme (IREP) ecuted by Science chnology—	to be				
	Ö	25 .00	I	25 •00	30 ⋅26	+5.26
•	Reasons for the	inal excess of	Rs. 5·26 lakhs	have not been	intimated (December	. 1989).

2.08—Use of remote sensing and aerial Photography Technologics in Agriculture and Irrigation sectors—

O 5.00)

7.00

9 - 50

+2.50

Augmentation of provision by Rs. 2 lakhs through reappropriation in March 1989 was due to diversion of funds for the scheme 'Science Technology Pilot Trials/Extensions' to cover additional requirement of funds for implementation of the scheme.

Reasons for the final excess of Rs. 2-50 lakhs have not been intimated (December 1989).

208-Ecology and Environment-

3.02—Providing Ambiant Air Quality Monitoring Stations.—

15 -00

15-00

18 -50

+3.50.

Reasons for the final excess of Rs. 3.50 lakks have not been intimated (December 1989).

Grant No. 25—Social and Women's Backward Classes	Welfare and Welf	are of Scheduled Castes and
	Total grant/ appropriation	Actual Excess-1- expenditure Saving—
	Rs.	Rs. Rs.
Revenue :		J
Major heads:		
2225—Welfare of Schrduled Castes, Scheduled Tribes and other Backward Classes,		
2235—Social Security and Welfare, 2236—Nutrition and		
2245—Relief on account of Natural Calamities		
Voted—		
Original 41,24,15,0007		
Supplementary 1,94,05,000	43,18,20,000	40,51,53,169 —2,66,66,831
Amount surrendered during the year (March 1989)		35,47,000
Charged—		. •
Original 50,000	•	•
Supplementary	50,000	50,000
Amount surrend red during the year (March 1989)		25,000
Capital:		•
Major heads:		•
4225—Capital Outlay on Welfare of Scheduled Castes, Scheduled Tribes and other Backward Classes and		
4235—Capital Outlay on Social Security and Welfare—		
Original 1,43,00,000)		
Supplementary	1,43,00,000	· 1,21,90,000 —21,10,000
Amount surrendered during the year (March 1989)		11,10,000
Notes and comments—		١ .
Revenue:		

(i) The ultimate saving in the voted grant was Rs. 2,66.67 lakhs; however Rs. 35. 47 lakhs were anticipated as saving and surrendered in March 1989. The supplementary grant of Rs. 1,94.05 lakhs obtained in March 1989 proved excessive.

(ii) Saving in the mentioned in note (iv) and (v) b	voted grant selow) occurr	(partly ed mainly	counterbalanced under the follo	by excess under wing heads :—	other heads
Head	•	•	Total grant	Actual expenditure	· Excess-
·	1		Pressit	enponditure	Durang ,
.	-		•	(In lakhs of rupe	es)
2225—Welfare of Scheduled Ca Scheduled Tribes and oth	stes, er		•	-,	•
Backward Classes-	:	•	-		s 4 s
02—Welfare of Scheduled Tribe	es— :	-	· ·		•
277—Education—			• •	•	•
1:01—Promotion of Education among educationally Backward classes—	1	•			
. O - 7,3	0.00		7,30.00 -	69 -07	<b>-€</b> ,60 93
01—Welfare of Scheduled Castes—		• , '		`	`.
277—Education—	., 1	•	'		
(Centrally Sponsored Scheme)	٠.		•		
2.18—Scheme for Central Subsion loans to Scheduled Ca Punjab Scheduled Castes Land Development and Finance Corporation—	stes	· •	- ·	·- •.	•
O 5,00	0.00		5,00.00	2,04.75	2,95 ·25
277—Education—	ı			•	
3 02—Scholarships for Post Mar Students for Scheduled Castes—	iric ,	` `			
o i	,80 .00		1,80 -00	1,39 .07	40 ∙93
4-14—Grants to Primary Studen	ts ·	•			
and Parents engaged in unclean occupation and Vimuket Jatis—			•		<b>*</b> *
O 21·0	0). ,	•	•		
R —19-56	;} '.		. 1.44	. 1-05	<b>—</b> 0 •39
Reduction in provision due to lesser number of eligible	by Rs. 19 · beneficiaries	56 lakhs than antic	through reapp	Fopriation in March	_1989 was
5.13—Award to brilliant Scheduled Castes Students—				-	
0	- 19. 50 ງ	,			•
R .	_7.22 \}	•	12 • 28	0.45	—11.83
Reduction in provision I	by Rs. 7.22 la Deneficiaries	khs-throu than antic	– igh reapprop₄iati ipated.	on in March 1989	was mainly

		•				
282—Health—				•		
6-01—Environmental Improvement of Harijan Basties—	-	_		-		
0	80· 89 <u>]</u>			:		
R	0.36	81-25	62-70	—18·55		
277—Education—	-	•	•			
7. 14—Grants to students of Parents engaged in unclean occupation—	,	,	•	1		
(Centrally Sponsored Schemo)		~				
0	21.00}					
R	—19· <b>5</b> 6]	1 •44	2.98	-+ 1 · 54		
Reduction in provision lesser number of eligible students	by Rs. 19. 56 lakhs th	hrough reappropria	tion in March 198	89 was due to		
Reasons for the final ea	xcess of Rs. 1.54 lakhs	have not been intin	nated (December	1989).		
03—Welfare of Backward Classes—			<b>L</b>			
800—Other expenditure—	•					
8-04—Grant for purchase of Utensils for Scheduled Castes Dharamshalas—	-	_				
0	15- 00 ገ					
R	— 15· 00 <del>}</del>	•• .	••	••		
Withdrawal of entire provision through reappropriation in March 1989 was due to diversion of 'funds to the scheme Rehabilitation of scavengers and sweepers'.						
283—Housing— (Special Component plan for Scheduled Castes)						
9.02—Subsidy for the construction of new houses for sweepers, Tanners etc. und the Environmental Improof Harijan Basties—	der vement					
. 0	20.00	20-00	11.41	<b>—8 · 59</b>		
02—Welfare of Scheduled Tribes—			•			
277—Education—				-		
10.02—Scholarships to the poor and deserving persons—			•	•		
Ο .	15-00	15-00	6.72	. —8-28		

01-Welfare of Scheduled Castes-277—Education—, 11. 12—Grants to Scheduled Castes Students studying in Medical and Engineering Colleges-10.00 10.00 2.00 12. 22-T.V. Training to Scheduled Castes Punjab Scheduled Castes. Land Development and Finance Corporation— (Centrally Sponsored Scheme) 0 1.33 0.33 -1.00 R Reduction in provision by Rs. 6.27 lakhs was due to less amount released by the Government 800—Other expenditure— 13.03—Creches for the children of working Mothers for Sweepers and Scavengers-0 9.43 1.56 *— 7.* 87 R Augmentation of provision by Rs. 1.79 lakhs through reappropriation in March 1989 was due to implementation of recommendation of the Pay Commission. 102-Economic Development-14.01—Land for fodder and Small Industria. Unitsď 5 .00 Withdrawal of entire provision through reappropriation in March 1989 was due to non implementation of the scheme. 277-Education-15.09—Coaching Centre for Competitive Examinations-0 R

Withdrawal of entire provision through reappropriation in March 1989 was due to the takeover of the coaching centre by the Government of India.

1,

03—Welfare of Backward Clas	scs—		·	
800—Other expenditure—				• •
16.09—Rehabilitation of Scavengers/Sweepers—				
o	4. 00ๅ			
R	<b>4-00</b> } ُ	••	••	••
Withdrawal of entire p requirements.	rovision through r	cappropriation in Marc	h 1989 was b	ased on actual
01—Welfare of Scheduled Castes—		-	•	
277—Education—				
17: 24—Rehabilitation of Scavengers and Sweepers—				
(Centrally Sponsored Scheme)		-		•
0	4 -00 Ղ			•
R	4-00 } 4-00 }	••	••	••
mentation of the scheme.  01—Welfar: of Scheduled Castes—  277—Education—  18.10—Construction of	rovision through re	eappropriation in Marc	h 1989 was due	e to non-imple-
Residential Institute—		•		•
(Centrally Sponsored Scheme)				
0	10-00	10.00	5.86	-4. 14
19.08—Grants to Scheduled Castes Girl students studying in Post-Matric and Post-Graduate class	es—			
0	20.007		16.07	. 1 04
R	<b>7،00</b> }	13.00	16.07	-}3.07
Reduction in provision eligible beneficiaries than anticip	by Rs. 7 lakhs the	ough reappropriation	was due to les	ser number of
Reasons for the final ex	cess of Rs. 3-07 lal	ths have not been intima	ted (December	1989).
20. 10—Setting up of Residential Institute at Mohali—			•	
o	5.00	5- 00	1.13	3.87
21.06—Subsidy for the purchase of Medical, Engineering and Law books—		•	3	• •
0	2.00	2 .00	0.43	<b>—1.57</b>

282—Health—		•		-		•
22. (b)—Drinking						-
Water Wells-		'.				1
0	3.00	•	3	00	1.89	
Reasons for the (December 1989).	final saving in	the above	e cases (sr.	nos. 20	to 22) have	not been intimated
2235—Social Security an Welfare—	i .	•		-	ı	• •
02—Social Welfare—		- '			•	•
103-Women's Welfare-		٠,	_	-	-	
23.04—Financial Assista to Widows and	nce Destitute Women	<b>_</b>		•	•	•
· o -	1,63·12 ]					•
$\mathbf{R}$	<b>—21.41</b> ∫		1,41.71	•	1,34-68	<b>—7 ·03</b>
Reduction in prov.	ision by Rs. 21 ber of eligible b	·41 lakhs	through s than ant	reapproj	Oriation in 1	March 1989 was
Reasons for the fi				- `	timated (Dec	ember 1989s
102-Child Welfare-	•		•		,	-
24 · 05—Financial Assistan Dependent Child	nce to ren—				•	
o ·	69·89 ]	• _		_	-	•
R -	· -23·03 }	i •	46 ·86	•	53 -69	+6.83
Reduction in pr mainly due to lesser num off by excess due to re	MCT OT CITATOTE I	Rinei Iciaria	e reeni ze	glı reapp nticipated	propriation in (Rs. 23.35	March 1989 was lakhs), partly se
Reasons for the fi				t been in	timated (Dece	mber 1989) -
25·10—Enforcement of Juvenile Justice	•	:	·	- •		
Act, 1986—	· ,					•
0	20.00 Ղ	:			*:	
R	—13·10		6-90	9a s	6.80	-0- 10
Reduction in promainly due to non-creation New Observation:	M OT DOORD 1773"	13-10 la 18; 10 laki	khs thro hs), partly		propriation in by excess du	- n March 1989 was c to setting up of
101—Welfare of handicapped—	, , , , , , , , , , , , , , , , , , , ,	1 2	٠,١٠.			•
26 08—Financial Assista to disabled pers	nce ons—			•	1	•
0	36⋅00 ๅ				•	•
R	_7.00 }		· 29 ·00	٠.	30 · 54	-+1 •54
Reduction in plesser number of eligible	rovision by Rs beneficiaries the	. 7 lakhs In anticipa	through re ted.	 appropria	tion in Marci	h 1989 was due to

Reasons for the final excess of Rs. 1.54 lakhs have not been intimated (December 1989).

# Grant No. 25—contd.

	<del></del>		_	
800—Other expenditure—	•			
27.02—Financial Assistance to Voluntary Welf Organisations—	are	140		
0	15-15 ๅ	•		•
R .	—5·00 } <sup>}</sup>	10-15	10 -78	+0.63
Reduction in provision economy measures.	on by Rs. 5 lakhs t	brough reappropriat	ion in March 1989	: ) was due to
102—Child Welfare—				•
28-02—Crash Nutrition programme—				-
0	14-18 ]	ı	, ,	
R	<b>2</b> ⋅36 }	11 -82	11:17	<b>—0·65</b>
Reduction in provis mainly due to lesser number by excess due to revision of			ppropriation in M i (Rs. 3-32 lakhs),	farch 1989, was partly set off
800—Other expenditure—			1	
29 ·05—Drug Addiction—				
0	2.00 }			-
R	-2·00 }	••	••	• • • • •
Withdrawal of entireduce to non-implementation	e provision of Rs of the scheme.	. 2 lakhs through res	ppropriation in Ma	arch 1989 was
60—Other Social Security and Welfare programn	1 <b>05</b>	•	•	-
110—Other Insurance . Schemes—			• 2 •	
30. 05—Scholarships/ Stipends to students of lower income group—		•		·
0	7-00	7.00	5- 06	1.94
Reasons for the final s	aving of Rs. 1.94 la			
2—Social Welfare—		,	•	
00-Other expenditure-				•
1.01—Grant-in-aid to Social Welfare Advisory Board—		, ,		
0	11.95 ๅ			
R	—1·20 ]	10-75	·10 ·76	- <b>∔</b> 0·01
Dadamila de la 22				

Reduction in provision by Rs. 1-20 lakhs through reappropriation in March 1989 was due to economy measures.

101—Welfare of handicapped— (Centrally Sponsored	Scheme)		1	
32 ·04—Scholarships for handicapped—	,			
. o	·· 2·20 ]	1 ·30	· 0 •66          .	
R  Reduction in provision lesser number of eligible ben	n by Rs. 0.90 la	kh t <u>h</u> rough reapprop	riation in March 1	989 was due to
104—Welfare of aged, infirm and destitute—	Criotalica tamir an	uro-parou.	. ,	•
33.02—Eradication of Beggary—				
. o	2.74	1 ·70	1.74	
Reduction in provision posts remaining vacant (Rs.	n by Rs. 1 04 lal 0 60 lakh) and le	chs through reapproperser number of eligib	oriation in March l de beneficiaries (Rs	1989 was due to , 0.44 lakh)
102-Child Welfare-		•	•	
34.09—Services for children in need. of care and protection—	· ·			
0	2.40 7	•		<b>',</b> ,
R.	_0·18 }	2-22	1 -64	0·58
Reduction in provision lesser number of eligible ben	n by Rs. 0·18·la eficiaries than a	kh through reappro	priation in March 1	989 was due to
103 -Women's Welfare-		•		
35.02—Protective Home, Jalandhar—				
i ó	2.50	2.31	1.86	0.45
. R	-0-19 J · ·	••		0.43
Reduction in provision lesser number of eligible ben	n by Rs. 0·19 lai eficiaries than ar	kh through reapprop aticipated.	riation in March 19	89 was due to
36 05—Mahila Ashram High School, Hoshiarpur—		٠,	· .	S

...; O ...; 5-43 } 5-80 - 4-81 —0.99

Augmentation of provision by Rs. 0.37 lakh through reappropriation in March 1989 was mainly due to revision of pay scales.

### Grant No. 25-contd.

	<u>-</u>			
2236—Nutrition—				
02—Distribution of nutritious food and beverages—	•			• • • •
01—Special Nutrition programmes—	•			
7.02—Nutrition—				
.0	2,74-00 ]		-	
R,	2.00	2,76 •00	2,70-11	<b>5.</b> 89
Augmentation of provision of eligible acrease in the number of eligible	n by Rs. 2 lakhs le beneficiaries th	through reappropi an anticipated.	riation in March 1989	was due to
Reasons for the final say			intimated (December	
2245—Relief on account of Natural Calamities—		• ;		1909).
2-Floods, Cyclones etc			-	
38·107—Repairs and restoration of damaged Government office Buildings—			:	
S	1,00-00	1,00.00	60-00	40.0
Reasons for the final sa	ving of Rs. 40 lai	-		40.00
				1989).
(iii) In the following c	ases the entire bro	vision remained unuj	ilised :—	•
Head		Total grant	Actual expenditure	Excess- Saving-
			(In lakhs of rupees)	
2225—Welfare of Scheduled Castes, Scheduled Tribes and other Backward Classes—		•		
01—Welfare of Scheduled Castes—			•	. ·
277—Education—				•
(Centrally Sponsored Scho	emes)	•		
1.23—Conversion of Dry Latrines into Water borne latrines—				
o .	<b>34-22</b> .	, 34-22		34.2
2.02—Scholarships for Post-Matric Students of Scheduled Castes—			••	<b></b>
0	30-00-	30-00	•	_ 30 0
			<b>6.5</b>	<b>—30.</b> 0

03—Welfare of Backward Classes—	,		•	
800—Other expenditure—	1	•		•
3. 01—Construction of Dharamshalas/Chaupals—	· •			·· ,
0	30-007		•	
R	—15·45}	14-55	, , , , , , , , , , , , , , , , , , , ,	<b>—14-</b> 55
Reduction in provision diversion of funds to other plan	hv Rs. 15.45 lakh	s through reappropris	ation in March 198	9 was due to
4.06—One electric; point	•	* .	•	
to every unelectrified Scheduled Castes	d a second			•
• 0	30-00	30-00	,	10.00
01—Welfare of Scheduled Castes—	,	, , ,	lee .	30-00
277—Education—	•			
(Centrally Sponsored Sch	nemes)	•	, t	
5. 19—Scheme for	ionica),			ه م
setting up Institute for training to Scheduled Castes in Stenography	:			
0	6-00	, 10 00		•
5-17—Removal of Untouchability—		<b>'6-00</b>	••	. —6.00
0	· • 5.00	5.00		
7.20—Grant-in-aid to Scheduled Castes for supply of improved tools and equipment to artisans engaged in manufacture of foot wears—		,	•••••	<b>—5.00</b>
0 \	5.00	5-00		· ·5-00
03—Welfare of Backward Classes—	•		••	. —5.00
300—Other expenditure—				
05—Removal of Untouchability—	,		. *	•
. <b>o</b>	5-00	5- 00	•	<i>2</i>
07—One electric point to unelectrified Dharamshalas—			••	<del></del> 5-00
0	<b>5-0</b> 0	5∙00 -	•	n ee
	- <del>1</del>		••	<del></del> 5-00

## Grant No. 25-contd.

Augmentation of provision by Rs. 49.73 lakhs through reappropriation was dutil revision of pay scales (Rs. 40 lakhs), (ii) payment of electricity, water charges petrol, lubricants bills (Rs. 6.73 lakhs) and (iii) payment of arrear of rent (Rs. 3 lakhs).	_
10.08—Convertion of Dry Latrines into Water borne Lairines—  O 5.00 R 42.92 Augmentation of provision by Rs. 42.92 lakhs through reappropriation in March 1989 v to extension of the scheme to all the towns. 11.11—Girls Hostel— O 1.00 1.00  (Centrally Sponsored Schemes) (Special Component Plan for Scheduled Castes) 12.11—Girls Hostel— O 1.00 1.00  03—Welfare of Backward Classes— 800—Other expanditure— 13.02—Welfare of other Backward Classes/Denotified Tribes— O 0.99 0.99  2235—Social Security and Welfare— 02—Social Welfare— (Centrally Sponsored Schemes) 14.08—Integrated Child Development Schemes— O 3,72.21 R 49.73  Augmentation of provision by Rs. 49.73 lakhs through reappropriation was dt (i) revision of pay scales (Rs. 40 lakhs), (ii) payment of electricity, water, charges petrol, lubricants bills (Rs. 6.73 lakhs) and (iii) payment of arrear of rent (Rs. 3 lakhs).	
Latrines into Water borne Lairines—  O 5.00 R 42.92 Augmentation of provision by Rs. 42.92 lakhs through reappropriation in March 1989 v to extension of the scheme to all the towns. 11.11—Girls Hostel— O 1.00 1.00 (Centrally Sponsored Schemes) (Special Component Plan for Scheduled Castes) 12.11—Girls Hostel— O 1.00 1.00 03—Weifare of Backward Classes— 800—Other expenditure— 13.02—Welfare of other Backward Classes/Denotified Tribes— O 0.99 0.99  2235—Social Security and Welfare— 02—Social Welfare— (Centrally Sponsored Schemes) 14.08—Integrated Child Development Schemes— O 3,72.21 R 49.73  Augmentation of provision by Rs. 49.73 lakhs through reappropriation was dt (i) revision of pay scales (Rs. 40 lakhs), (ii) payment of electricity, water, charges petiol, lubricants bills (Rs. 6.73 lakhs) and (iii) payment of arrear of rent (Rs. 3 lakhs).	
Augmentation of provision by Rs. 42.92 lakhs through reappropriation in March 1989 voto extension of the scheme to all the towns.  11.11—Girls Hostel—  O 1.00 1.00  (Centrally Sponsored Schemes)  (Special Component Plan for Scheduled Castes)  12.11—Girls Hostel—  O 1.00 1.00  03—Weifare of Backward Classes—  800—Other expenditure—  13.02—Welfare of other Backward Classes/Denotified Tribes—  O 0.99 0.99  2235—Social Security and Welfare—  02—Social Welfare—  (Centrally Sponsored Schemes)  14.08—Integrated Child Development Schemes—  O 3,72.21  R 49.73  Augmentation of provision by Rs. 49.73 lakhs through reappropriation was different solids of pay scales (Rs. 40 lakhs), (ii) payment of electricity, wattrcharges petrol, lubricants bills (Rs. 6.73 lakhs) and (iii) payment of arrear of rent (Rs. 3 lakhs).	٠ - برو - د
Augmentation of provision by Rs. 42.92 lakhs through reappropriation in March 1989 v to extension of the scheme to all the towns.  11.11—Girls Hostel—  O	45.00
11-11—Girls Hostel—  O 1-00 1-00  (Centrally Sponsored Schemes)  (Special Component Plan for Scheduled Castes)  12-11—Girls Hostel—  O 1-00 1-00  03—Welfare of Backward Classes—  800—Other expenditure—  13-02—Welfare of other Backward Classes/Denotified Tribes—  O 0-99 0-99  2235—Social Security and Welfare—  02—Social Welfare—  102—Child Welfare—  (Centrally Sponsored Schemes)  14-08—Integrated Child Development Schemes—  O 3,72-21  R 49-73  Augmentation of provision by Rs. 49,73 lakhs through reappropriation was different particularly water, charges peticl, lubricants bills (Rs. 6.73 lakhs) and (iii) payment of arrear of rent (Rs. 3 lakhs).	- <del></del> 47 <del>.</del> 92
(Centrally Sponsored Schemes) (Special Component Plan for Scheduled Castes)  12.11—Girls Hostel—  O 1.00 1.00  03—Welfare of Backward Classes—  800—Other expenditure—  13.02—Welfare of other Backward Classes/Denotified Tribes—  O 0.99 0.99  2235—Social Security and Welfare—  02—Social Welfare—  102—Child Welfare—  (Centrally Sponsored Schemes)  14.08—Integrated Child Development Schemes—  O 3,72.21  R 49.73  Augmentation of provision by Rs. 49.73 lakhs through reappropriation was diperiod, it revision of pay scales (Rs. 40 lakhs), (ii) payment of electricity, water, charges period, lubricants bills (Rs. 6.73 lakhs) and (iii) payment of arrear of rent (Rs. 3 lakhs).	was due
(Special Component Plan for Scheduled Castes)  12.11—Girls Hostel—  O 1.00 1.00  03—Welfare of Backward Classes—  800—Other expenditure—  13.02—Welfare of other Backward Classes/Denotified Tribes—  O 0.99 0.99  2235—Social Security and Welfare—  02—Social Welfare—  102—Child Welfare—  (Centrally Sponsored Schemes)  14.08—Integrated Child Development Schemes—  O 3,72-21  R 49.73  Augmentation of provision by Rs. 49.73 lakhs through reappropriation was duti revision of pay scales (Rs. 40 lakhs), (ii) payment of electricity, water, charges petrol, lubricants bills (Rs. 6.73 lakhs) and (iii) payment of arrear of rent (Rs. 3 lakhs).	1-00
Scheduled Castes)  12.11—Girls Hostel—  O	
O 1.00 1.00  03—Welfare of Backward Classes—  800—Other expenditure—  13.02—Welfare of other Backward Classes/Denotified Tribes—  O 0.99 0.99  2235—Social Security and Welfare—  02—Social Welfare—  102—Child Welfare—  (Centrally Sponsored Schemes)  14.08—Integrated Child Development Schemes—  O 3,72.21  R 49.73  Augmentation of provision by Rs. 49.73 lakhs through reappropriation was divided in the provision of pay scales (Rs. 40 lakhs), (ii) payment of electricity, water, charges petrol, lubricants bills (Rs. 6.73 lakhs) and (iii) payment of arrear of rent (Rs. 3 lakhs).	
O3—Welfare of Backward Classes—  800—Other expenditure—  13 ·02—Welfare of other Backward Classes/Denotified Tribes—  O 0 ·99 0 ·99  2235—Social Security and Welfare—  02—Social Welfare—  102—Child Welfare—  (Centrally Sponsored Schemes)  14 ·08—Integrated Child Development Schemes—  O 3,72 ·21  R 49 ·73  Augmentation of provision by Rs. 49 ·73 lakhs through reappropriation was different schemes—  (i) revision of pay scales (Rs. 40 lakhs), (ii) payment of electricity, water, charges petrol, lubricants bills (Rs. 6.73 lakhs) and (iii) payment of arrear of rent (Rs. 3 lakhs).	
Classes—  800—Other expenditure—  13·02—Welfare of other Backward Classes/Denotified Tribes—  O 0.99 0.99  2235—Social Security and Welfare—  02—Social Welfare—  102—Child Welfare—  (Centrally Sponsored Schemes)  14·08—Integrated Child Development Schemes—  O 3,72·21  R 49·73  Augmentation of provision by Rs. 49.73 lakhs through reappropriation was diperiol, lubricants bills (Rs. 6.73 lakhs) and (iii) payment of electricity, water, charges petrol, lubricants bills (Rs. 6.73 lakhs) and (iii) payment of arrear of rent (Rs. 3 lakhs).	<b>—1.00</b>
13·02—Welfare of other Backward Classes/Denotified Tribes—  O 0.99 0.99  2235—Social Security and Welfare—  02—Social Welfare—  102—Child Welfare—  (Centrally Sponsored Schemes)  14·08—Integrated Child Development Schemes—  O 3,72·21  R 49·73  Augmentation of provision by Rs. 49.73 lakhs through reappropriation was di revision of pay scales (Rs. 40 lakhs), (ii) payment of electricity, water, charges petrol, lubricants bills (Rs. 6.73 lakhs) and (iii) payment of arrear of rent (Rs. 3 lakhs).	
Classes/Denotified Tribes—  O 0.99 0.99  2235—Social Security and Welfare—  02—Social Welfare—  102—Child Welfare—  (Centrally Sponsored Schemes)  14.08—Integrated Child Development Schemes—  O 3,72.21  R 49.73  Augmentation of provision by Rs, 49.73 lakhs through reappropriation was did revision of pay scales (Rs. 40 lakhs), (ii) payment of electricity, water, charges petrol, lubricants bills (Rs. 6.73 lakhs) and (iii) payment of arrear of rent (Rs. 3 lakhs).	
2235—Social Security and Welfare—  02—Social Welfare—  102—Child Welfare—  (Centrally Sponsored Schemes)  14.08—Integrated Child Development Schemes—  O 3,72.21  R 49.73  Augmentation of provision by Rs. 49.73 lakhs through reappropriation was during revision of pay scales (Rs. 40 lakhs), (ii) payment of electricity, water, charges petiol, lubricants bills (Rs. 6.73 lakhs) and (iii) payment of arrear of rent (Rs. 3 lakhs).	
02—Social Welfare—  102—Child Welfare—  (Centrally Sponsored Schemes)  14.08—Integrated Child Development Schemes—  O 3,72.21  R 49.73]  Augmentation of provision by Rs. 49.73 lakhs through reappropriation was dispersion of pay scales (Rs. 40 lakhs), (ii) payment of electricity, water, charges petiol, lubricants bills (Rs. 6.73 lakhs) and (iii) payment of arrear of rent (Rs. 3 lakhs).	·0·99
Centrally Sponsored Schemes)  14.08—Integrated Child Development Schemes—  O 3,72.21  R 49.73  Augmentation of provision by Rs. 49.73 lakhs through reappropriation was during its charges petiol, lubricants bills (Rs. 6.73 lakhs) and (iii) payment of arrear of rent (Rs. 3 lakhs).	•
(Centrally Sponsored Schemes)  14.08—Integrated Child Development Schemes—  O 3,72.21  R 49.73  Augmentation of provision by Rs. 49.73 lakhs through reappropriation was did revision of pay scales (Rs. 40 lakhs), (ii) payment of electricity, water, charges petrol, lubricants bills (Rs. 6.73 lakhs) and (iii) payment of arrear of rent (Rs. 3 lakhs).	1
14.08—Integrated Child Development Schemes—  O 3,72.21  R 49.73  Augmentation of provision by Rs. 49.73 lakhs through reappropriation was did revision of pay scales (Rs. 40 lakhs), (ii) payment of electricity, water, charges petrol, lubricants bills (Rs. 6.73 lakhs) and (iii) payment of arrear of rent (Rs. 3 lakhs).	
ment Schemes—  O 3,72·21  R 49·73  Augmentation of provision by Rs. 49.73 lakhs through reappropriation was did revision of pay scales (Rs. 40 lakhs), (ii) payment of electricity, water, charges petrol, lubricants bills (Rs. 6.73 lakhs) and (iii) payment of arrear of rent (Rs. 3 lakhs).	
Augmentation of provision by Rs. 49.73 lakhs through reappropriation was during the scales (Rs. 40 lakhs), (ii) payment of electricity, water charges petrol, lubricants bills (Rs. 6.73 lakhs) and (iii) payment of arrear of rent (Rs. 3 lakhs).	
Augmentation of provision by Rs. 49.73 lakhs through reappropriation was du (i) revision of pay scales (Rs. 40 lakhs), (ii) payment of electricity, water, charges petrol, lubricants bills (Rs. 6.73 lakhs) and (iii) payment of arrear of rent (Rs. 3 lakhs).	
(i) revision of pay scales (Rs. 40 lakhs), (ii) payment of electricity, water, charges petrol, lubricants bills (Rs. 6.73 lakhs) and (iii) payment of arrear of rent (Rs. 3 lakhs).	4,21 •94
	due to
15-10—Enforcement of Juvenile Justice Act, 1986—	٠.
O 20-00)	
R —13-10)	; —6 ·90 ;

Reduction in provision by Rs. 13.10 lakhs through reappropriation was made due to noncof posts (Rs. 13.10 lakhs), partly set off by excess due to setting up of new Observation Rs. 5 lakhs).

16-04—Services for Children in need of care and protect	ion—			
0	0.60	′ 0-60		: <b>0·6</b> 0
60—Other Social Security and Welfare programmes—	•	•	r	
110—Other Insurance Schemes—			•	••
17.04—Contribution to the Natio Workers Relief Fund—	onal ·	• .	•	
0	1,50-00]	r	•	•
<b>R</b>	<b>—1,50·00</b> }	• • •	••	••
Withdrawal of entire private due to transfer of scheme to	ovision of Rs. o Grant No. 1	1,50 lakhs through 0—General Adminis	reappropriation in	March 1989
02—Social Welfare—	,		-	
190—Assistance to Public Sector and Other Undertakings—	ſ			i
18-01—Scheme for Subsidising Interest PUNWAC—	· i			
0	10-00)		•	al
R.	-10·00 Š	••	••	••
Withdrawal of entire primplementation of scheme.	•	gh reappropriation	in March 1989 was	due to non-
2245—Relief on account of Natural Calamities—	,.	,		
01—Drought—	i,		- 1*	
19 · 103—Special Nutrition—	:			
, <b>s</b> ,	72 00	72 •00	-	<b>72·</b> 00
Reasons for the final si intimated (December 1989).	aving in the ab	eve cases (serial no	s. 1 to 16 and 19) h	
(iv) Excess occurred a	nainly, under th	e fellowing heads :-	~	
Head	- <b>t</b>	Total grant	Actual expenditure	Excess+ Saving-
2225—Welfare of Scheduled Caste Scheduled Tribes and other Backward Classes—	75, 7	, . (E	lakhs of rupees)	
03-Welfare of Backward Classes	<del>;</del>		•	,
283—Housing— 1-01—Construction of houses for Vimukat Jatis—				· 

0

<del>-</del>	Qran '14	v. 25—conta,	•	
01-Welfare of Scheduled	Castes—	•		
277—Education—				
2.01—Pre-Examination Coa Scheme—I.A.S. Coa Centre, Patiala—	ching ching	· ,		9
<b>o</b> .	3 -507		•	
R	—3· <b>5</b> 0∫	••	1,45 • 23	+1,45-23
, , , , , , , , , , , , , , , , , , , ,	provision through re of India on cent per c	appropriation in Ma ent basis.	rch 1989 was di	ue to adoption of
Other expenditure				
Construction of Dhara Chaupals—	msalas/	,		
\	4·76) 1·47}	6 · 23	85 ·42	+ <b>79</b> ·19
Augmentation of pro- implementation of the rec	vision by Rs. 1.47 lakh commendation of Pay	s through reappropr Commission.	iation in Marcl	h 1989 was due
7 190—Assistance to Public So and Other Undertakin	ector	.,		,
4.01—Scheme for subsidising interest payment of interest payment of it to be raised from Comercial Banks upper the D.R.I. Scheme through Scheduled Castes I. Development and Fina Corporation—	oans Iom- nder ough and			•
0	10.00	10.00	88 -86	+78 -86
5.001-Direction and Admir	istration—			1
0 S R	1,25·72) 22·05} 12·00J	1,59 -77	2,00 -45	+40 ·68
Augmentation of provinglementation of the recom	ision by Rs, 12 lakhs th mendation of Pay Com	rough reappropriation mission.	n in March 1989	was mainly due to
277—Education—				
6.07—Training in Stenograph O	y— 2,50	1 • 8 5	. 8.70	+6`85
R 7.03—Award of Scholarship State: Government Pour Scholarships to Schedustudents studying in ecolleges—	ost-Matric uled Castes	. ,		
0	0 -20	0-20	4.90	-+-4·70
8-06—Subsidy for the purch Engineering and Law	ase of Medical, books—			•
• •	2-60	2-60	. ` 4 •97	+2 ·37

				$\sim$ .	•
9.05—Grant for the stationery to (1st to 10th o	the students-	s and		. ,	
· · o 👺	2,10.00	•		•	•
<b>R</b> .	} 80 ·15 J		2,90 ·15	2,14 · 34	<b>75 ·81</b>
Augmentation to enhancement of a	of provision by I	Rs. 80.15 lakhs heme.	through reapp	ropriation in Ma	irch 1989 was du
10. 01-Pre-examinat	he final saving of tion Coaching Sche Services Coaching	me I.A.S./	hs have not been	n intimated (De	cember 1989).
Patiala/Moha	li—				•
(Centrally Spe	onsored Scheme)	•	*1	•	
0	5∙00ๅ	•		_	,
R	_5·00 J		٠	4.00	+4.00
				, ; d	
withdrawal o of scheme by Gover	f entire provision nment of India.	through reapp	propriation in 1	March 1989 was	due to adoption
235—Social Securit	y and Welfare—	,	1		•
60—Other Social Se programmes—	curity and Welfar		ı		ر .
102—Pension under Schemes—	Social Security				
11 ·01—Old age pens	ion—		•		<u></u>
Ō	4,94 •35	• ,		. 7	
R	80.78	• -	5,75 · 13	5.51 · <b>6</b> 8	23 45
Augmentation ension to the benefi	of provision by R ciaries (Rs. 74 la	ls. 80:78 lakhs khs) and revisi	was based on a on of pay scale	ctual requirements Rs. (6:66 lak)	ts for payment of
	he final saving of				-
02-Social Welfare	·	- •		r material	.cmbei 1909).
102—Child Welfar	e—	:	•	•	
12 ·07—Implements of Child Act—	ation		,		
<b>o</b> -	12.84)		•	•	• .
'R	5.88]	• •	18 -	72 21.00	+2 •28
Augmentation ainly due to revision	of provision by R	ls. 5.88 lakhs	through re-a	ppropriation, in A	March 1989 Was
01—Welfare of handicapped—	2 - 2	, - >: mpma) qH(	· · · · · · · · · · · · · · · · · · ·	ne pending bills (	(Ks. 1 · 50 lakhs).
3.07—Supply of pro	sthetic aid	1			
		• ,		:	· · · · · <b>\</b>

0-05

5.60

60—Other Social Security and Welfare programmes-110—Other Insurance Schemes-14.01—Financial Assistance to victims of riots for grant of pension to widows-R 16.50 16.50 20.69 Augmentation of provision by Rs. 16.50 lakhs through reappropriation in March 1989 was due to payment of assistance to riot affected widows. 02-Social Welfare-103-Womens Welfare-15.03—Home for widows and destitute women Jalandhar-O 2.13 5.04 +2.91 R Reduction in provision by Rs. 0-18 lakh through reappropriation in March 1989 was due to lesser number of eligible beneficiaries than anticipated. 102-Child Welfare-16.04—Children Home Bal Bhawan Jalandhar-0 3 •66 4 .27 +0.61 Augmentation of provision by Rs. 1 35 lakhs through reappropriation in March 1989 was mainly due to clearance of pending bills (Rs. 1 lakh). 001- Direction and Administration--17-01—Directorate of Social Welfare 0 26.76 20:30 R Augmentation of provision by Rs. 8-21 lakhs through reappropriation in March 1989 was mainly due to revision of pay scales (Rs. 7.96 lakhs). 103-Women's Welfare-18.01-After Care Home, Amritsar. 0 <del>...</del>0 ·98 R

Augmentation of provision by Rs. 2.62 lakhs through reappropriation in March 1989 was mainly due to revision of pay scales (Rs. 2.51 lakhs).

Reasons for the final saving in the above two cases (serial nos. 17 and 18) have not been intimated (December 1989).

				<del></del>
01—Rehabilitat	tion—	•		u.a.
001—Direction Administra				
20 · 1—Directio Adminis	n and tration—	•		
ο .		· 4·33 ]		)) 1•
R		0.91	5 • 24	5-36 +0-12
Augmentati	on of provision by Rs. 0 vision of pay scales (Rs. 0	·91 lakh throug 90 lakh).	th reappropriation	in March 1989 was
02—Social Welf	•			
101—Welfare of handicappe			•	
19 ·03—Institute	for Blind-	•	•	<i>(</i> :-
o		<b>4·2</b> 0 ┐		
R		1.65	5.85	5-29 —0-56
	ation of provision by Rs. 1- sion of pay scales (Rs. 1-33 k			
Reasons :	for the final saving of Rs. 0-56	s lakh have not b	een intimated (D	ecember 1989).
01—Rehabilitation 800—Other expend	<del>-</del>		•	
	mure— m-production centres—			, 1
			-	1
0	23 ·50] }	24 -82	24 -41	
R	1 -32 )	•		-0.41
	tion of provision by Rs. 1-3 ion of pay scales (Rs. 1-15 lak			
Reasons for Company of the Reasons for Company of the Reasons for	or the final saving of Rs. 0.41	lakh have not h	een intimated (I	December 1989).
101—Welfare of h	•		_	, , , , , , , , , , , , , , , , , , , ,
22.04—Scholarship	o for handicapped—		•	
O	0-11  .	,		
R	<b>-0.08</b> } ′'_	0.03	0 <b>∙9</b> 5	+0.92
Reduction	in provision by Rs. 0.08 lak gible beneficiaries than antic	h through reap	Dropriation in M	aval 1000 was days
Reasons fo	gible beneficiaries than antic	ipated.	7	TICH 1909 Was the to
(v) Instan	or the final excess in the above cess where expenditure was in	cases have not l	peen intimated (I	December 1989).
• •	Head		_	are given below:
2225—Welfare of S	cheduled Castes, Scheduled	Total grant	Actual expenditure (In lakhs	Excess+ . Saving— of rupees)
Tribes and o	ther Backward Classes—		<u></u>	
03—Welfare of Bac 277—Education—	ckward Classes—	****		
01—Promotion of	'Education among	****		
educationally	Backward Classes—		•	
0	910	-	4.90.52	' .

### Grant No. 25-contd.

			•	
01-Welfare of S	Scheduled Castes—	<del></del>		
800—Other expend	liture—			
2·06—One electric p Scheduled Ca	oint to every unelectrified stes household—	•		
O		••	17 -29	+17 -29
3.05—Removal of U	Jntouchability—			
0	••	••	15-00	+15.00
277—Education—				
4.04—Refund of Ex	amination fee—	•		
O	••	•••	3 · 23	+3.23
283—Housing— (Special Com Scheduled Ca	ponent Plan for stes)—			
5.01—House Sites to of Scheduled		••		
o	••	••	3.15	-1-3 - 15 -
277—Education—				
6-15—Promotion of Castes student	Coaching to Scheduled		,	•
o	••		3-11	+3.11
7·16—Opportunity of Stipend for pr Girls student	ost for 12 Scholarships imary Scheduled Castes s—			
. <b>o</b>	• •		2·87 .	· -!-2 ·87
03-Welfare of Ba	ckward Classes—			
282—Health—		•	2.10	- <b>2</b> -10
2235—Social Securi				
02—Social Welfare			•	
102—Child Welfar 9-08—Integrated C	-		• • •	-
Services Schen				
O	••	••	3,60 ·8 j	+3,60.81
. 60—Other Social Soprogrammes—	ecurity and Welfare	•		
110-Other Insuran	ce Schemes—			
10·13— Deposit lin schemes—	ked Insurance		,	
O	••	••	85 ⋅ 76	-⊦-85 <b>-76</b>
102—Pensions unde Schemes—			·	•
11 ·06—Scheme for Ex-servicemen	subsidising interest-Punjab Corporation-Subsidy—			
o	•-	••	. 20.17	-1-20-17

-			
110-Other Insurance Schemes-			•
12.07—District Soldiers, Sailors and Welfare Board Capital subsid	Airmen's 'y—	•	
o		1.56	+1 •56
02—Social Welfare—		1 30	0C- 1-F
101-Welfare of handicapped-			
13 09—Vocational and Rehabilitation for displaced persons—	Centre '		•
. 0	}		. 1.4
Reasons for incurring expandi	ture without wearing.	0.98	+0.98
Reasons for incurring expendi 13) have not been intimated (Decembe	r 1989).	in the above thirteen cas	es (serial nos. 1 to
Capital:			•
(vi) Saving occurred mainly under:-			
<b>Heā</b> d	Total	Áctual	Éxcess
	grant	expenditure	Saving
	٠	(In lakhs of rupees)	•
4225—Capital Outlay on Welfare of Scheduled Castes, Scheduled Tribes and other Backward Classes—		•	<b>、</b> .
01-Welfare of Scheduled Castes-	,		
190—Investments in Public Sector and other undertakings—		. '	
1 03—Share Capital Contribution to the Punjab Scheduled Castes Land Development and Finance Corporation—		· ·	,
O 10-00	10-00	-	
The entire provision remained been intimated (December 1989).		OVE case regions for	—10·00 **********************************
•		ove case, reasons for	which have not
2.01—Share Capital Contribution to the Punjab Scheduled Castes Land Development and Finance Corporation—	, , , , , , , , , , , , , , , , , , ,		
(Special Component Plan for Scheduled Castes)—	1	•	
Investment—	•		~
O 51.00 ) .	1	•	•
R —5.55	45 - 45	45 -45	•
,	<u>-</u>		

Reduction in provision by Rs. 5.55 lakks through reappropriation in March 1989 was due to release of reduced amount by the Government of India.

### Grant No. 25-concld.

3.01—Share Capital Contribution to the Punjab Scheduled Castes Land Development and Finance Corporation—

Investment-

(Centrally Sponsored Scheme)

O 49.00  $\times$  -5.55 33.45 43.45

Reduction in provision by R<sub>5</sub>. 5.55 lakhs through reappropriation in March 1989 was due to release of reduced amount by the Government of India.

, ,		cation and Industria		Excess+
· ·		Total grant/ appropriation	Actual expenditure	Saving—
	i .	Rs.	, Rs:	Rs.,
Revenue:	· ·		•	
Major heads:	i.	•	,	
2203—Technical Education,	•	•		
2225—Welfare of Scheduled Castes, Scheduled Tribes and other Backward classes and	y ( ) ( )	· · · · · · · · · · · · · · · · · · ·		
2230—Labour and . Employment				
Voted—				
Original	15,26,48,000	17,37,69,000	16,91,82,611	<b>45,86,389</b>
Supplementary	2,11,21,000 J	1,57,07,000	10,71,02,011	15,00,005
Amount surrendered during the (March 1989)	уеат		,	44,95,000
Charged-		•	•	
Original	1,00,000 ]	- -1,00,000 '		-1,00,000·
Supplementary	' j	2,00,000		_,,
Amount surrendered during the	year '			•-
Capital: -	•			
Major head:	•			
4250—Capital Outlay on other Social Services	:		•	
, Original	30,34,000			
Supplementary	., . }	30,34,000 ·	25,27,694	5,06,306
Amount surrendered during the	year ,	. •		•
Notes and comments-	1	1		1

- (i) In view of the final saving of Rs. 45.86 lakhs in voted grant, the supplementary grant of Rs. 2,11.21 lakhs obtained in March 1989 proved excessive.
- (ii) Rupees 44.95 lakhs were surrendered in March 1989, ultimate saving in voted grant was Rs. 45.86 lakhs.
  - (iii) The entire charged provision remained unutilised.

Revenue:

(iv) Saving in voted grant (partly set off by excess under other heads as mentioned in note.

(v) (below) or	curred mainly under :-			<del></del>
Head		Total grant	Actual expenditure	Excess+ Saving-
2203—Technical		•	(In lakhs of rupe	(s)
Education-				
1·112—Engineering/ Technical Colleges and Institutes—			•	,
0	39 00 1	•		
`	39·00 —28·50	10 - 50	7-24	3 -26
R	—28·50 J			
engineering college at institution of Enterpreduc to grant of more Bhatinda" (Rs. 0.20	•	akhs), (ii) non-co and (iii) non-sai Development" (Rs ting up of a New	mmencement of class action of the scheme . 0.50 lakh), partly se Government Engineer.	"Setting up of t off by excess ing College at
	e final saving of Rs. 3.26	lakhs have not be	en intimated (Decemb	er 1989).
105—Polytechnics—				
2.02—Assistance to Non-Governme Polytechnics—	nt			
0	1,27.90			
R	. 1,27·90 } 11·50 }	1,16.40	, 99·00	17.40
due to non-implement	provision by Rs. 11.50 lake intation of the scheme "I non-implementation of the	ntroduction/Divers	ification of new Dir	iloma colleges <sup>i</sup> ,
Reasons for th	e final saving of Rs. 17.40	lakhs have not be	een intimated (Decemi	ber 1989).
3.01—Government Polytechnics—				
0	1,96.09)	-	•	
R	—10·28J	<sup>-</sup> 1,85.81	1,68. 15	<b>17. 66</b>
mainly due to posts re lakhs), partly set off b Government employee	n provision by Rs. 10-28 maining vacant (Rs. 19-21 by excess due to (i) payments (Rs. 15-32 lakhs), (ii) incence of pending bills (Rs. 0-	akhs) and non-sand it of arrears on ac rease in machinery	ction of certain plan so ecount of revision of	hemes (Rs. 11 pay scales of
Reasons for t	the final saving of Rs. 17-6	6 lakhs have not be	en intimated (Decemi	ber 1989).
104—Assistance to Non-Governmen Technical Colleg and Institutes—				
4.01—Assistance to 1 Government To Colleges and In	echnical			
0	<i>7</i> 2-95].	#1 4E	/0 OF	E 70
D	1,62	74- 57	68- 85	<b>—5. 72</b>

Augmentation of provision by Rs. 1.62 lakhs through reappropriation in March 1989 was due to increase in grant-in-aid to the institutions (Rs. 2.85 lakhs), partly set off by saving due to non-sanction of the scheme 'Diversified/Introduction of New courses' (Rs. 1.23 lakhs).

Reasons for the final saving of Rs. 5.72 lakhs have not been intimated (December 1989).

'107-Scholarships-

5.01—Merit-cum-Means Scholarships to Students—

O 4.56 3.50 1.36 -2.14

Reduction in provision by Rs. 1.06 lakhs through reappropriation in March 1989 was due to lesser number of eligible candidates than anticipated.

Reasons for the final saving of Rs. 2.14 lakhs have not been intimated (December 1989).

2225—Welfare of
Schehuled Castes,
Scheduled Tribes
and other Backward
Classes—

01—Welfare of Scheduled Castes—

800—Other expenditure—

6.02—Contribution to Industrial Training Centres—

> O 32·12 S · 2·68 ] 34·80 28·31 —6:49

Rsasons for the final saving of Rs. 6.49 lakhs have not been intimated (December 1989).

2230—Labour and Employment—

03-Training-

101—Industrial Training Institutes—

7-02—Industrial School for Boys—

O 4.96) 8 1.61 6.57 5.30 —1.27

Reasons for the final saving of Rs. 1.27 lakhs have not been intimated (December, 1989).

### Grant No. 26-contd.

(v) Excess	occurred mainly under	:-	-	<del></del>
Head		Total grant	Actual expenditure	Excess+ Saving—
.2230—Labour and Employment—			(In lakhs of ru	pe <b>c</b> s)
03-Training-				
003—Training of Cra and Supervisors 1.01—Training of cra O	s <u> —</u>	•		
S	79·35 }	7,30 -25	7,66 -87	+36 -62
R	—3·07 <sup>¹</sup>	•		
Reduction in mainly due to non-san	n provision by Rs. 3 action of posts.	·07 lakhs through rea	ppropriation in Ma	rch 1989 was
Reasons for	the final excess of Rs	. 36 62 lakhs have no	been intimated (D	ecember 1989).
101—Industrial Traini Institutes—	ing -			
2.03—Industrial School	ol for		· • • • • • • • • • • • • • • • • • • •	
o	1,47 •'≙ક્	1 57 00		
S	9:84}	. 1 <b>,57 ·</b> 82	1 <b>,</b> 66 ·09	+8 •27
3 ·04—Institutes of Technology—	extiles		-	
0	13 •44	13 -44	15 •80	+2.36
102-Apprenticeship T	raining	- '	•	
4-01—Apprenticeship	Training—		•	•
, <b>o</b>	16-417	86.05	02 40	. 1 70
S	9.64	26.05	<b>27 · 7</b> 8	- <sup>+1·73</sup>
101—Industrial Train Institutes—	ing		1	
5.06—Institutes of Te Chemistry and I Technology—	xtile Knitting			ه
ο	13 · <b>7</b> 5)	1 <b>6 ·7</b> 8	18 • 26	- <del>1</del> -1 -48
S	3 · 03 ∫	10.10	10 · Ma	-1-1-40
6·11—Government Po Institute for W	lytechnic omen—		,	
0	12 •34 շ	13 -47	14 · 52	- <u>+</u> 1-05
S	1 • 13 🕽	15. 67		

•				
7·10—Institute of Garm Technology—	lent			,
o	7.34)	8 • 54	9 ·54	+1·00·
_ <b>S</b> ,	1 -20)	6.34	9'04	77.00
8·15—Starting of Relate Instructional Cen	ed tres—	•		
O	1 -9പ്	· 3·08	3 •86	+0.78
S	1-12	<b>5</b> - 00		
Reasons for the intimated (December 198	le final excess in 1 9).	the above seven cases (seri	al nos. 2 to 8)	have not been
2203-Technical Educat	ion <del>-</del>			
001—Direction and Administration—				
9.01—Direction and . Administration—	•			•
0	17 -91 ]	20 - 14	22 •21	- <del>1</del> -2·07
R	2 •23 ງ	20 14	22 21	72.01
(Rs. 1-30 lakhs) and control (Rs. 1-30 lakhs) Reasons for the 108—Examinations—		Rs. 2.07 lakhs have not be	en intimated (De	cember 1989).
10.01—Examinations—		1		
<b>o</b> '	5 ∙34 }	. 7.15	6.77	_n.43·
R	1.81	. 7-15	6 • 72	0·43°
Augmentation o due to clearance of penew courses (0.48 lakh)	nding bills (Rs. 1.	1.81 lakhs through reapp. 33 lakhs) and increase in e	ropriation in Ma xpenditure due t	rch 1989 was- o adoption of.
103—Technical Schools—				
11 ·02—Assistance to N Government Techn Schools—			•	
0	6.00∫	# 10		- 44
R	1 -10 ∫	7 · 10	<b>7</b> .09	—0·01.
Augmentation of due to revision of pay	f provision by Rs. scales of Govern	1 10 lakhs through reapproment employees.	opriation in Mar	ch 1989 was.
12 ·01—Government Jun Technical Schools—		•		•
ο .	8 <i>-</i> 9ન્	11 66	10.03	1 70
R	2.70	11 <b>-66</b>	10-03	<b>—1 ∙63</b> ∙

#### Grant No. 26-concld.

Augmentation of provision by Rs. 2.70 lakhs through reappropriation in March 1989 was mainly due to revision of pay scales of Government employees (Rs. 2.01 lakhs) and increase in electricity and water charges etc., (Rs. 0.64 lakh)

Reasons for the final saving of Rs. 1.63 lakhs have not been intimated (December 1989).

#### Capital:

(vi) Saving occurred under :-

Head Total Actual Excess tgrant expenditure Saving—

(In lakhs of rupees)

4250—Captial Outlay on other Social Services—

203—Employment—

O 30·34 30·34 25·28 —5·06

Reasons for the final saving of Rs. 6.05 lakks have not been intimated (December 1989).

Graet	No. 27—Tourism a	nd Cultural Affairs		
		Total grant/ appropriation	Actual expenditure	Excess + Saving -
•	i.	Rs.	Rø.	Rs.
Revenue:	•	•		-
Major heads:	7 A	, ' -		
2205-Art and Culture and	**	-		
3452—Tourism Voted—				
Orginal 1,77,30 Supplementary	6,000}	1,77,36,000	1,55,10,986	22 <sub>i</sub> 25,014
, Amount surrendered	during the year			
Charged—		•		••
Original 1,95,0	000}	1 <b>,95,</b> 000 .		<i>—1,95,000</i>
Supplementary		•		
Amount surrendered	during the year ;		•	1
Capital:	. "	-	•	· · ·
Major head :	, i			
5452—Captial Outlay on Tot	urism ;	•	•	•
Original 3.64,9 Supplementary	)6,000) }.	3,64,96,000	85,00,000	<b>—2,79,96,</b> 000
Amount Surrendered Notes and Comments-	•			
Revenue:			•	•
(i) The entire charge	ed provision remain	ned vnutilised.		<b>1</b>
(ii) Saving in the vomentioned in note (iv) below	oted grant (partly	counterbalanced by	excess under	other heads
. Head \	· •	Total grant	Actual expenditure	Excess+ Saving—
-	;	(In la	kbs of rupees)	•
2205-Art and Culture-		٠ <u>.</u>		
107Museums	. •	•		•
1-04—Renovation/ Improvement and display in Museum Galleries—			·	-
ο , ,	20.00	20 00	12 •00	8 -00
Reasons for the final sa	ving of Rs. 8 lakhs	have not been intimated	_	989).

### Grant No. 27-contd.

(iii) In the following	cases although the entire	provision remained u	mutilised but no	amount was
Head	•	Total grant	Actual	Excess+
		_	expenditure hs of rupees)	Saving—
2205—Art and Culture—	1	<i>(</i>	,	
102—Promotion of Arts and Culture—		•		
2-15—Grant-in-aid to North Zone Cultural Centre, Patiala—			1	
0	15 -00	15 •00		15.00
103—Archaeology—				-13.00
3.06—Strengthening of Technical and Administrative Staff of Archaeology Department—	· .	•		
0 .	6-00	6.00	••	<b>6</b> ⋅00
102—Promotion of Arts and Culture—				
4.04—Strengthening of Technical and Administrative Wings (Art and Culture)—			•	•
0	· 3 <b>-0</b> 0	3 00	••	3 -00
5·12—State Film Awards to the best Punjabi Films—		,	`	
· 0	3 ⋅00	3-00		3 -00
107-Museums-		•	_	
6.02—Administrative and Technical Staff	·			
0	2.00	2 ·00	••	2 -00
102—Promotion of Arts and Culture—		••	į.	
7.06—Punjabi Culture Centre at Delhi—		;		
	1 00	1-00	••	.—1:00

·				
8.10—Projection of a position and better image of Punjab and its rich cultural	1			;
heritage through idealogical instrumentalit of the medium of Culture abroad—		,		
, <b>' O</b>	. 1.00	1 -00	- ••	<b>—</b> 1·00
9.11—Setting up of a multipurpose theatre (Cultural Centre)—		٠.,	, '	
•	1 -00	_ 1.00	• •	<b>—1·00</b>
10-13—State Awards to performing Artists—	1			
0	1-00	1 •00	• • •	<b>1 ·0</b> 0
Reasons for the non-	utilisation of provisio	on, (serial nos. 2	to 10) have not been	n intimated
(iv) Excess occurred n	nainly under the follow	owing heads :		
Head	_   ·	Total	Actual	Excess+
,	<b>1</b> 0 10 10 10 10 10 10 10 10 10 10 10 10 10	grant	expenditure (In lakhs of rupees)	Saving—
2205—Art and Cuhure—	- 1	4	(in mans of indees)	
103—Archaeology—	·		r	
1 02—Conservation of Ancient and Historical Monuments—	- ·	;	ı	
0	20.00	20.00	26.00	+6.00
Reasons for the final 107—Museums—	excess of Rs. 6 lakt	as have not been	intimated (Decembe	т 1989).
2.01—Museums—	,			
0	23 • 70	23 - 70	28 -61	+4-91
Reasons for the final e	xcess of Rs. 4.91 lak	hs have not been	Intimated (December	1989).
103—Archaeology—			•	
- 3.01—Archaeology and Archaeological Survey—				
0 .	20.35	20-35	23 -98	+3·63`
Reason for the final ex			_	, , ,
800—Other expenditure—,	_	da maro mor beed	mermered (Desember	1909).
<u>-</u>			•	
4.01—Implementation of the Antiquities and Art Treasures	-			
Act, 1972	_	Ç	. •	_
	1.05	105	0.00	

## Grant No. 27-contd.

Reasons for the final excess	of Rs. 1783 lakhs ha	ve not been	intimated (Decen	ber 1989),
3452-Tourism-		•	_	
01.—Tourist Infrastructure—			·	
800-Other expenditure-			•	
5·01—Tourist Accommodation—				
0	6.90	6 • 90	8 -04	+1-14
' Reasons for the final excess	of Rs. 1.14 lakhs ha	ve not been i	ntimated (Decembe	er 1989).
80-General-		•		
001—Direction and Administration—				
0	6.98	6 • 98	. 8.09	+1.11
Reasons for the final excess	of Rs. 1-11 lakhs ha	ve not been i	ntimated (Decemb	er 1989).
(v) Saving in charged appropriation	on occurred mainly u	ıder :—	•	•
Head	Total appropriation		tual enditure .	Excess+
		(Ir	lakhs of rupees)	)
3452—Tourism—	•	•		
80—Gen ral—		•		
001—Direction and Administration—				
<b>o</b>	. 1·75	1 - 75	••	<i>1 ⋅75</i>
Reasons for the non-utilisati	on of the entire provis	sion have not	been intimated (D	ecember 1989).
Capital:				•
(vi) Saving (partly counterbalance occurred mainly under :—	ed by excess under ot	her heads as	mentioned in no	te (vii) below)
Head ·	•	Total grant	Actual expenditure	Excess + Saving-
			In lakhs of rupee	s)
800—Other expenditure—				
(Centrally Sponsored Scheme)				
1 02—Food Craft Institute—	•	•		
0	<b>1,80 ∙0</b> 0	1,80 .00	•	<b>1,80</b> ⋅00
2.01—Providing Wayside amenities and Construction of Log Huts—			٠.	
0	1,40.96	1,40 -96	•	<b>—1,40∙96</b>

-	Reasons for the intimated (December	non-wilisation of 1989).	provision (serial	no., 1 to 2) h	ave not been
3 •03	-Acquisition and Development of land and Yatri Niwas at Jalandhar	- ,		• • • •	•
	0	14 -00	14 .00	5 .00	9 -00
ı	Reasons for the final	saving of Rs. 9 lal	khs have not been	intimated (Decembe	er 1989)
800	-Other expenditure-			·	·
4 02	-Food Craft Institute-		•	٠	٠
	0	20 -00	20.00		<b>20 ·00</b>
-	Reasons for the naintimated (December	on-utilisation of t 1989)	he entire provisio	on of Rs. 20 lakh	have not been
(vii)	Excess occurred under	r: <del>-</del>	•		
	Head `	ï	Total grant	<ul> <li>Actual expenditure</li> </ul>	Excess-1 Saving—
		•		(In lakhs of rupees	)
800-	-Other expenditure-	•			•
l -04 <b>–</b>	-Construction of Four star hotel- cum-convention hall in Chandigarh—		. '		
	0		••	50 -00	+50·00
,	Reasons for incurri	ng expenditure wi er 1989).	thout prevision	in the above case	•
01–	-Tourist Infrøstructure			-	
190-	-Assistance to Public Sector and Other Undertakings—				
·01—	-Share Capital Contribution to the Punjab Tourism Development Corporat	tion—	· ·		
	0	1 -00	1 -00	21 .00	+20.00
	Reasons for the final	excess of Rs. 20 lak	hs have not been	intimated (December	

,	Grant No. 28—Transp	ort	
	Total grant/ appropriation Rs.	Actual expenditure Rs.	Excess +- Saving— Rs.
Revenue:		.223,	<b>Y2.</b>
Major heads:			
2013—Council of Ministers,			
2041—Taxes on Vehicles,			•
3053—Civil Aviation and	_		
3055—Road Transport Voted—		,	. /
Original 88,31,51,000)			•
Supplementary	<b>}</b> 88,31,51,000	• 87,60,44,418	71,06,582
Amount surrendered during the year (March 1989)	,	•	44,97,000
Churged	•		
Original 40,80,000	1	-	•
Supplementary	} 40,80,000   ~	35,14,822	<i> 5,65,178</i>
Amount surrendered during the year		-	
Capital:	•		
5053—Capital Outlay on Civil Aviation 5055—Capital Outlay on Road Transp 7055—Loans for Road Transport		•	
Original 13,08,00,000 } Supplementary 15,00,00,000	28,08,00,000	28,02,27,771	<i>-</i> 5,72,229
Amount surrendered during the year  Notes and comments—	`		No. o
Revenue :	•	•	``
- (i) Rupees 44.97 lakhs were was Rs. 71.07 lakhs.	surrendered in March	1989, ultimate saving i	n the voted gran
(ii) Saving in the voted gran in note (iii) below) occurred mainly u	t (partly counterbalance of the following he	eed by excess under other ads:—	heads mentioned
Head	Total grant	Actual expenditure (In lakhs of rupees)	Excess-!- Saving
3055-Road Transport-		/ Or Imposs	,
201—Government Transport Services, Punjab Roadways—	-		
1.06—Punjab Roadways, Pathankot—	,		•
O 6,54 ·16	٦		, , =
-,	5,92.1	4 5,86·67	<b>5·47</b>

Reduction in provision by Rs. 62.02 lakhs through reappropriation in March 1989 was mainly due to (i) less coverage of mileage (Rs. 33.40 lakhs), (ii) plying of over-aged buses on the routes (Rs. 21.32 lakhs), (iii) decrease in rent, rates and taxes (Rs. 9.91 lakhs), (iv) decrease in interest charges (Rs. 7.82 lakhs), (v) less purchase of spare parts (Rs. 5.86 lakhs), (vi) non-maturity of claims by the Courts (Rs. 2.13 lakhs) and (vii) convertion of posts under Contributory Provident Fund Scheme into pensionable posts (Rs. 1.80 lakhs), partly set off by excess mainly due to (i) revision of pay scales of the Government employees (Rs. 17.35 lakhs) and (ii) increase in travelling allowance (Rs. 3.43 lakhs)

Reasons for the final saving of Rs. 5.47 lakhs have not been intimated (December 1989).

2 08—Punjab Roadways,

Ludhiana---

O 
$$6,70 \cdot 12$$
  $-58 \cdot 33$   $6,11 \cdot 79$   $6,22 \cdot 30$   $+10 \cdot 51$ 

Reduction in provision by Rs. 58.33 lakhs through reappropriation in March 1989 was mainly due to (i) plying of over-aged buses on the routes (Rs. 37.25 lakhs), (ii) less coverage of mileage (Rs. 32.31 lakhs), (iii) decrease in rent, rates and taxes (Rs. 11.08 lakhs), (iv) less purchase of spare parts (Rs. 7 lakhs), (v) conversion of posts under Contributory Provident Fund Scheme into pensionable posts (Rs. 1.83 lakhs) and (vi) non-receipt of bills for the stores (Rs. 1.30 lakhs), partly set off by excess mainly due to (i) revision of pay scales of Government employees (Rs. 18.96 lakhs), (ii) increase in prices of rubber material (Rs. 8.76 lakhs) and (iii) payment of more claims under Motor Transport (Accident) Reserve Fund (Rs. 4.07 lakhs).

Reasons for the final excess of Rs. 10.51 lakhs have not been intimated (December 1989).

001-Direction and Administration-

3.05—Censtruction Cell-

Reduction in provision by Rs. 5 lakhs through reappropriation in March 1989 was due to less coverage of mileage.

Reasons for the final saving of Rs. 22 lakhs' have not been intimated (December 1989).

4.13—Punjab Roadways, Tarn Taran—

Reduction in provision by Rs. 8.77 lakhs through reappropriation in March 1989 was mainly due to (i) decrease in operational expenses on account of less coverage of mileage (Rs. 12.70 lakhs), (ii) plying af over-aged buses (Rs. 7.35 lakhs), (iii) decrease in rent, rates and taxes (Rs. 4.26 lakhs), (iv) non-maturity of claims (Rs. 2.20 lakhs), (v) inter account transfer to Motor Transport Reserve Fund (Rs. 2.02 lakhs) and (vi) less purchase of spare parts (Rs. 0.15 lakh), partly set off by excess mainly due to revision of pay scales (Rs. 20.19 lakhs).

Reasons for the final saving of Rs. 16.55 lakhs have not been intimated (December 1989). 5.11—Panjab Roadways, Batala—

Reduction in provision by Rs. 25.57 lakhs was mainly due to (i) less coverage of mileage (Rs. 1.32 lakhs), (ii) plying of overaged buses (Rs. 14.56 lakhs), (iii) non-receipt of claims (Rs. 4.84 lakhs), (iv) decrease in rent, rates and taxes (Rs. 4.44 lakhs), (v) decrease in interest charges (Rs. 2.78 lakhs), (vi) less purchase of spare parts (Rs. 2.73 lakhs), (vii) non-maturity

#### Grant No. 28-contd.

of claims (Rs. 1.40 lakhs) and (viii) conversion of posts under Contributory ProvidentFund Scheme into pensionable posts (Rs. 1.28 lakhs), partly set off by excess mainly due to (i) revision of pay scales of Government employees (Rs. 43.76 lakhs), (ii) increase in rates of daily travelling allowance (Rs. 2.94 lakhs) and (iii) increase in printing charges (Rs. 1.06 lakhs).

Reasons for the final excess of Rs. 0.55 lakh have not been intimated (December 1989).

6.07—Punjab Roadways, Moga—

Reduction in provision by Rs. 17.75 lakhs through reappropriation in March 1989 was mainly due to (i) plying of over-aged buses (Rs. 20.77 lakhs), (ii) less cover-age of mileage(Rs. 17.28 lakhs), (iii) decrease in interest charges (Rs. 6.85 lakhs), (iv) decrease in rent, rate and taxes (Rs. 5.70 lakhs), (v) non-maturity of claims (Rs. 2.27 lakhs) and (vi) conversion of posts under Contributory Provident Fund Scheme into pensionable posts (Rs. 1.13 lakhs), partly set off by excess mainly due to revision of pay scales of Government employees (Rs. 35.49 lakhs).

Reasons for the final saving of Rs. 7.14 lakhs have not been intimated (December 1989).

7.02-Punjab Roadways, Amritsar-II-

Patti-

Reduction in provision by Rs. 14.73 lakhs through reappropriation in March 1989 was mainly due to (i) less coverage of mileage (Rs. 16.01 lakhs), (ii) plying of over-aged buses (Rs. 11.34 lakhs), (iii) decrease in rent, rate and taxes (Rs. 4.49 lakhs), (iv) non-maturity of claims (Rs. 3.77 lakhs), (v) non-receipt of bills for stores (Rs. 2.43 lakhs), (vi) less purchase of spare parts (Rs. 1.42 lakhs) and (vii) conversion of posts under Contributory Provident Fund Scheme into pensionable posts (Rs. 1.15 lakhs), partly set off by excess mainly due to revision of pay scales of Government employees (Rs. 26.59 lakhs).

Reasons for the final saving of Rs. 8.91 lakhs have not been intimated (December 1989). 8.09—Pun jab Roadways, Nangal---

Reduction in provision by Rs. 16.89 lakhs through reappropriation in March 1989 was mainly due to (i) plying of over-aged buses (Rs. 16.76 lakhs), (ii) less coverage of mileage (Rs. 1.09 lakhs), (iii) decrease in rent, rates and taxes (Rs. 2.76 lakhs), (iv) non-maturity of supply order (Rs. 1.13 lakhs), (v) less purchase of spare parts (Rs. 1.01 lakhs) and (vi) conversion of posts under Contributory Provident Fund Scheme into pensionable posts (Rs. 0.84 lakh), partly set off by excess due to (i) revision of pay scales of Government employees' (Rs. 8.22 lakhs) and (ii) payment of printing bills (Rs. 0.86 lakh).

Reasons for the final saving of Rs. 0.78 lakh have not been intimated (December 1989). 9.15—Punjab Roadways,

Reduction in provision by Rs. 14.31 lakhs through reappropriation in March 1989 was mainly due to (i) plying of overaged buses (Rs. 14.59 lakhs), (ii) less coverage of mileage (Rs. 9.88 lakhs), (iii) decrease in rent, rates and taxes (Rs. 3.51 lakhs), (iv) decrease in interest charges (Rs. 2.58 lakhs) and (v) economy measures (Rs. 1.85 lakhs), partly set off by excess mainly due to revision of pay scales of Government employees (Rs. 18.52 lakhs).

Reasons for the final saving of Rs. 0.65 lakh have not been intimated (December 1989)

10-10-Punjab Roadways Ferozepur-

O 5,87·91 5,67·77 -20·14

5,73 -70

<sub>1</sub>.5 93

R.

Reduction in provision by Rs. 20.14 lakhs through reappropriation in March 1989 was mainly due to (i) less coverage of mileage (Rs. 32.12 lakhs), (ii) plying of overaged buses (Rs. 16.55 lakhs), (iii) decrease in interest (Rs. 7.71 lakhs), (iv) non-maturity of claims (Rs. 3.52 lakhs), (v) less purchase of spare parts (Rs. 3.32 lakhs), (vi) conversion of posts under Contributory Provident Fund Scheme into pensionable posts (Rs. 1.63 lakhs), (vii) non-maturity of supply orders (Rs. 1.30 lakhs) (viii), decrease in rent rates and taxes (Rs. 1.19 lakhs) and (ix) economy measures (Rs. 0.83 lakh), partly set off by excess due to (i) revision of pay scales of Government employees (Rs. 15.68 lakhs) and (ii) increase in rates of daily travelling allowances (Rs. 3 lakhs).

Reasons for the final excess of Rs. 5.93 lakhs have not been intimated (December 1989).

11 02-Divisional Office

Transport, Chandigath-

O 2,91·12], R -13·93 2,77·19 2,78·16 -1-0·97

Reduction in provision by Rs. 13-93 lakhs through reappropriation in March 1989 was due to transfer of Punjab Roadways Hoshiarpur Depot from this division.

Reasons for the final excess of Rs. 0.97 lakh have not ben intimated (December 1989).

12.17-Punjab Roadways

Jagraon—

O 3,09·28 3·02·41 2,99·06 —3·35

Reduction in provision by Rs. 6.87 lakhs through reappropriation in March 1989 was mainly due to (i) plying of over-aged buses (Rs. 15.54 lakhs), (ii) less coverage of mileage (Rs. 4.94 lakhs), (iii) decrease in rent rates and taxes (Rs. 3.70 lakhs) and (iv) conversion of posts under Contributory Provident Fund Scheme into pensionable posts (Rs. 0.85 lakh), partly set off by excess mainly due to (i) revision of pay scales of Government employees (Rs. 12.27 lakhs) and (ii) increase in interest (Rs. 6.18) lakhs).

Reasons for the final saving of Rs. 3 25 lakhs have not been intimated (December 1989).

13 ·12—Punjab Roadways, Nawan Shahar—

O 5,23·06 5,15·88 5,15·53 -0·35

Reduction in provision by Rs. 7.18 lakhs through reappropriation in March 1989 was mainly due to (i) plying of over-aged buses (Rs. 17.29 lakhs), (ii) non-maturity of claims (Rs. 6.27 lakhs), (iii) less coverage of mileage (Rs. 5.19 lakhs), (iv) decrease in rent, rates and taxes (Rs. 4.21 lakhs), (v) less purchase of spare parts (Rs. 3.53 lakhs), (vi) decrease in interest (Rs. 2.55 lakhs), (vii) conversion of posts under Contributory Provident Fund Scheme into pensionable posts (Rs. 1.42 lakhs) and (viii) non-maturity of supply orders (Rs. 1.20 lakhs), partly set off by excess due to (i) revision of pay scales of Government employees (Rs. 26.05 lakhs), (ii) increase in rates of travelling allowances (Rs. 4 lakhs) and (iii) payment for printing of bills (Rs. 3 lakhs).

Reasons for the final saving of Rs. 0.35 lakh have not been intimated (December 1989).

14 ·03—Divisional, Office

Transport, Jalandha<sub>i</sub>—

O 2,41.76)

2,37,24

2.37.04

- O 20

Reduction in provision by Rs. 4.52 lakhs through reappropriation in March 1989 was mainly due to non-receipt of documents from the suppliers (Rs..6.52 lakhs), partly set off by excess due to revision of pay scales of Government cmployees (Rs. 1.55 lakhs).

800-Other expenditure-

15.01—Government Central Workshop—

0

13.50

13 -50

11.81

--1 -69

Reasons for the final saving of Rs. 1 69 lakhs have not been intimated (December 1989).

(iii) Excess occurred mainly under:-

Head

Total grant

Actual expenditure

Excess-H Saving-

(In lakhs of rupees)

3055-Road Transport-

201-Government Transport Service-Punjab Roadways-

1 09-Punjab Roadways, Hoshiarpur-

Q 4,08·17 R 55.33

4,63.54

4,60 · 69

-2.84

Augmentation of provision by Rs. 55.37 lakhs through reappropriation in March 1989 was mainly due to (i) increase in interest charges (Rs. 37.51 lakhs), (ii) revision of pay scales of Government employees (Rs. 37.84 lakhs) and (iii) payment of printing bills (Rs. 3.14 lakhs), partly set off by saving due to (i) less coverage of mileage (Rs. 14.30 lakhs), (ii) less purchase of spare parts (Rs. 2.30 lakhs), (iii) decrease in rent, rates and taxes (Rs. 2.23 lakhs) and (iv) non-maturity of claims (Rs. 1.33 lakhs).

Reasons for the final saving of Rs. 2.85 lakhs have not been intimated (December 1989).

2.05—Punjab Roadways, Chandigarh-I—

> O 4,80-887 R 58-83

5,39 .71

5,24.35.

**--15**⋅36

Augmentation of provision by Rs. 58 ·83 lakhs through reappropriation in March 1989 was mainly due to (i) revision of pay scales of Government employees (Rs. 49.76 lakhs), (ii) increase in daily wages (Rs. 6 ·14 lakhs), (iii) coverage of more mileage (Rs. 3 ·57 lakhs), (iv) increase in interest charges (Rs. 2 ·37 lakhs), (v) clearance of outstanding liabilities (Rs. 1 ·50 lakhs), and (vi) increase in repairs from the local market (Rs. 1 ·50 lakhs), partly set off by saving mainly due to (i) decrease in rent, rate and taxes (Rs. 2 ·43 lakhs), (ii) non-receipt of bills of Printing and Stationery (Rs. 1 ·83 lakhs), (iii) conversion of posts under Contributory Provident Fund into pensionable posts (Rs. 1 ·30 lakhs) and (iv) less purchase of spareparts (Rs. 1 ·23 lakhs).

Reasons for the final saving of Rs. 15.36 lakhs have not been intimated (December 1989).

3.04—Punjab Roadways, Jullundur-II—

O 4,02-41

4,31.06

4.41 .03

+9.97

Augmentation of provision by Rs. 28.65 lakhs through reappropriation in March 1989 was mainly due to (i) revision of pay scales of Government employees (Rs. 34.14 lakhs), (ii) increase in

interest charges (Rs. 5.41 lakhs), and (iii) payment of more claims under Mctor Transport (Accident) Reserve Fund (Rs. 1.88 lakhs), partly set off by saving mainly due to (i) less coverage of mileage (Rs. 7.90 lakhs), (ii) decrease in rent, rates and taxes (Rs. 2.37 lakhs), (iii) less purchase of spare parts (Rs. 1.87 lakhs) and (iv) non-receipt of uniform cloth. (Rs. 0.98 lakh).

Reasons for the final excess of (Rs. 9.97 lakhs) have not been intimated (December 1989).

4.03—Punjab Roadways, Jullundur-I—

Augmentation of provision by Rs. 37.61 lakhs through reappropriation in March 1989 was mainly due to (i) revision of pay scales of Government employees (Rs. 50.44 lakhs), (ii) increase in daily travelling allowance (Rs. 4.77 lakhs) and (iii) payment of printing bills (Rs. 0.71 lakh), partly set off by saving due to (i) decrease in interest charges (Rs. 10.44 lakhs), (ii) plying of over-aged buses (Rs. 4.31 lakhs), (iii) decrease in rent, rates and taxes (Rs. 3.03 lakhs) and (iv) conversion of posts under Contributory Provident Fund Scheme into pensionable posts (Rs. 1.21 lakhs).

Reasons for the final saving of Rs. '4 lakhs have not been intimated (December 1989).

5.16—Punjab Roadways, Ropar—

Augmentation of provision by Rs. 31.65 lakhs through reappropriation in March 1989 was mainly due to (i) revision of pay scales of Government employees (Rs. 23.76 lakhs), (ii) increase in rates of material and supply (Rs. 9.73 lakhs), (iii) increase in travelling allowances (Rs. 3.26 lakhs), (iv) coverage of extra mileage (Rs. 2.47 lakhs) and (v) payment of more claims under Motor Transport (Accident) Reserve Fund (Rs. 1.23 lakhs) and (vi) late receipt of supply orders (Rs. 0.84 lakh), partly set off by saving mainly due to (i) decrease in interest charges (Rs. 3.15 lakhs), (ii) decrease in rent, rates and taxes (Rs. 2.72 lakhs), (iii) less purchase of spare parts (Rs. 1.60 lakhs), (iv) conversion of posts under Contributory Provident Fund Scheme into pensionable posts (Rs. 1.10 lakhs) and (v) non-maturity of supply order (Rs. 0.80 lakh).

Reasons for the final saving of (Rs. 11.12 lakhs) have not been intimated (December 1989).

001—Direction and
Administration—

6.04—Divisional Office, Transport, Ferozepur—

Augmentation of provision by Rs. 17.94 lakhs through reappropriation in March 1989 was mainly due to (i) advance payment on receipt of urgent documents regarding material and supply from the bank (10.08 lakhs) and (ii) revision of pay scales of Government employees (Rs. 6.50 lakhs).

7.01—Punjab Roadways, Amritsar-I—

O 4,36.77 R 4,51.22 4,44.97 
$$-6.25$$

Augmentation of provision by Rs. 14.45 lakhs through reappropriation in March 1989 was mainly due to (i) revision of pay scales of Government employees (Rs. 29.41 lakhs), (ii) payment of more claims under Motor Transport (Accident) Reserve Fund (Rs. 4.24 lakhs), (iii) increase in

#### Grant No. 28-contd.

interest charges (Rs. 3·13 lakhs), (iv) increase in rates of travelling allowance (Rs. 2·05 lakhs) and (v) payment of bills of printing charges (Rs. 0·63 lakh), partly set off by saving mainly due to (i) less coverage of mileage (Rs. 16·65 lakhs), (ii) plying of over-aged buses (Rs. 4·81 lakhs), (iii) less purchase of spare parts (Rs. 1·80 lakhs) and (iv) conversion of posts under Contributory Provident Fund Scheme into pensionable posts (Rs. 1·21 lakhs).

Reasons for the final saving of Rs. 6.25 lakhs have not been intimated ( December 1989 ).

8·14—Punjab Roadways, Mukatsar—

O 3,38·92 } 3,38·19 3,41·49 +3·30

Reduction in provision by Rs. 0.73 lakh through reappropriation in March 1989 was mainly due to (i) plying of overaged buses (Rs. 11.58 lakhs), (ii) decrease in rent, rates and taxes (Rs. 2.04 lakhs), (iii) conversion of posts under Contributory Provident Fund Scheme into pensionable posts. (Rs. 0.93 lakh) and (iv) economy measure (Rs. 0.67 lakh), partly set off by excess mainly due to (i) revision of pay scales of Government employees (Rs. 10.18 lakhs), (ii) payment of more claims under Motor Transport (Accident) Reserve Fund (Rs. 2.38 lakhs), (iii) increase in interest charges (Rs. 1.45 lakhs) and (iv) payment on account of out side repair of machinery (Rs. 1.01 lakhs).

Reasons for the final excess of Rs. 3.30 lakhs have not been intimated (December 1989).

2041—Taxes on Vehicles—

102—Inspection of Motor Vehicles—

9.01—Inspection of

Motor Vehicles-

O 65·50 65·50 77

77 · 13 + 11 · 63

Reasons for the final excess of Rs. 11-63 lakhs have not been intimated ( December 1989). 101—Collection Charges—

10.01—Collection Charges—

O .. 1.18. +1.18

Reasons for incurring expenditure without provision of funds in the above case have not been intimated (December 1989).

3053-Civil Aviation-

80-General-

800-Other expenditure-

11.01-Maintenance of

Air Crafts-

O 37:11 41:43 +4:32

Reasons for the final excess of Rs. 4.32 lakhs have not been intimated ( December 1989 ).

001—Direction and Administration—

12.01—Direction and Administration—

Q 4.27 4.27 6.65 +2.38

Reasons for the final excess of Rs. 2.38 lakhs have not been intimated (December 1989).

<u> </u>				
3055—Road Transport—		<u> </u>	· · · · · · · · · · · · · · · · · · ·	
001—Direction and Administration—				
13.01—Directorate—			•	
О .	` 44⋅34`)			
R	1 -38	45 · 72	45 <i>-</i> 78	+0.06
Augmentation of mainly due to payment of	provision by Rs. 1-3 pending printing char	8 lakhs through reap ges bills.	ppropriation in Marc	h 1989 was
3053—Civil Aviation—				
80—General—		•		
003—Training and Education—	·			
14·01—Training and Education—			·	
0	21 •00	21 -00	21 74	+0:74
Reasons for the fir	nal excess of Rs. 0.74 l	akh have not been	intimated. (December	•
Capital:			months of December	JI 1909 J.
<del>-</del>	counterbalanced by der:	excess under other	heads as mentioned	in note (v)
Head	-	Total grant	Actual expenditure	Excess+
5053—Capital Outlay on Civil Aviation—		•	(In lakhs of rupees)	,
80—General—	•			
1.800—Other expenditure—	-			
0	8 -00	8 -00	3 • 25	<b>-4</b> ·75
Reasons for the final	saving of Rs. 4-75 la		ntimated ( December 19	
5055—Capital Outlay on . Road Transport—				
2.05—Land and Buildings—				
. 0	- 1,00.00	1,00 .00	98 -36	—1 ·64
Reasons for the fina 4-103—Workshop facilities—	al saving of Rs. 1 64	lakhs have not be	en intimated ( Decemb	
0	14-00 -	14 -00	13 •08 `	0.03
Reasons for the fin			timated. (December	<b>-0</b> .92
(v) Excess occurred n			a.cu. ( December	1 A9A ) <sup>F</sup>
Head		Total .	Actual	Excess-
055—Capital Outlay on Road Transport—		grant (	expenditure In lakhs of rupees)	Saving—
-799—Suspense—			•	
0	2.00	2.00	4 •59 ´	10.50
		_ ~~	マージフ	+2 · 59

#### Grant No. 28-concid.

Reasons for the final excess of Rs. 2.59 lakhs have not been intimated ( December 1989 ).

(vi) The expenditure under the grant includes contribution (Rs. 5,59.51 lakhs) and adjustments (Rs. 11,22.23 lakhs) against the Reserve Funds shown below:—

Name of the Reserve Fund and its purpose	Contribution during the year 1988-89	Interest on accumulations under the Fund	Total amount credited to the Fund during 1988-89	Expenditure adjusted during 1988-89	Balance at the credit of the Fund on the 31st March 1989
1	2	3	4	5	6
(i) Depreciation Reserve Fund (Motor Transport), (To meet the cost of renewals and replacement of buses, machinery and furniture etc.)	4,71 ·45	(In lakhs o	of rupees) 5,46 ·17	10,32 -83	4,95,64
(ii) Motor Transport (Accident) Reserve Fund (To meet the third party claims and the cost of heavy repairs arising out of accidents to vehicles operated on the Ser- vices run by Punjab Government)	88 <b>-</b> 06	0 -98	- 89∙04	89 -40	9·30

Contribution to the Depreciation Reserve Fund (Motor Transport) are made every year at certain rates on the book value of fixed assets.

The Motor Transport (Accident) Reserve Fund is credited with an amount equal to the annual insurance premium due on each vehicle in commission for a period of four years. Government vehicles are exempted from insurance. The actual expenditure is debited in the first instance under this grant. Subsequently the expenditure is transferred to the Funds before the close of the accounts for the year.

An account of transactions relating to the Funds is included in statement no. 16 of Finance Accounts 1988-89.

### Grant No. 29

	G	rant No. 29—Vigilanc	· <del>-</del>	•
· .		Total grant/ appropriation		Excess + Saving -
Revenue:		Rs.	Rs.	Rs.
Major head:				
2070 -Other Administrat	: i <b>ve</b> , .		•	
Services—			•	_
Voted-		t	. •	<u>.</u>
Original	1,42,37,0	00 ר		•
Supplementary	31,14,00	· > 1,73,51,000	1,61,20,444	—12,30,556
Amount surrendered duri (March 1989)				74,000
Charged—	•		_ ,	
<b>Origina</b> ļ	3,000	· ·		
Supplementary	·· }	3,000	•• •	<b>3,00</b> 0
	_	-	• •	
(March 1989)  Notes and comments—  (i) In view of the	final saving of Re	s. 12-31 lakhs in voted oved excessive.	d grant the supplements	•
(March 1989)  Notes and comments—  (i) In view of the less 31 · 14 lakhs obtained  (ii) Rupees 0 · 74 lass 12 · 31 lakhs.	final saving of Re in March 1989 pro akh were surrender	red in March 1989, ult	i grant the supplements	ary grant of
(March 1989)  Notes and comments—  (i) In view of the ls. 31 · 14 lakhs obtained  (ii) Rupees 0 · 74 las. 12 · 31 lakhs.  (iii) The entire ch	final saving of Re in March 1989 pro akh were surrender arged provision re	Yed excessive.	•	ary grant of
(March 1989)  Notes and comments—  (i) In view of the less 31 14 lakhs obtained  (ii) Rupees 0.74 lass 12.31 lakhs.  (iii) The entire ch	final saving of Re in March 1989 pro akh were surrender	red in March 1989, ult	•	ary grant of
(March 1989) Notes and comments—  (i) In view of the as. 31 14 lakhs obtained  (ii) Rupees 0.74 las. 12.31 lakhs.  (iii) The entire che (iv) Saving occurred Head	final saving of Re in March 1989 pro akh were surrender arged provision re	red in March 1989, ult mained unutilised — Total	timate saving in votes  Actual	ary grant of digrant was
(March 1989)  Notes and comments—  (i) In view of the ls. 31 · 14 lakhs obtained  (ii) Rupees 0 · 74 las. 12 · 31 lakhs.  (iii) The entire che (iv) Saving occurred Head	final saving of Re in March 1989 pro akh were surrender arged provision re	red in March 1989, ult mained unutilised — Total	timate saving in vote Actual expenditure	ary grant of digrant was
(March 1989)  Notes and comments—  (i) In view of the ls. 31 · 14 lakhs obtained  (ii) Rupees 0 · 74 las. 12 · 31 lakhs.  (iii) The entire che (iv) Saving occurred Head	final saving of Re in March 1989 pro akh were surrender arged provision re	red in March 1989, ult mained unutilised — Total	timate saving in vote Actual expenditure	ary grant of digrant was
(March 1989)  Notes and comments—  (i) In view of the ls. 31·14 lakhs obtained  (ii) Rupees 0·74 laks. 12·31 lakhs.  (iii) The entire che (iv) Saving occurred Head  March 1989)	final saving of Rein March 1989 pro akh were surrender arged provision re ed mainly under :-	red in March 1989, ult mained unutilised — Total	timate saving in vote Actual expenditure	ary grant of digrant was
(March 1989)  Notes and comments—  (i) In view of the is. 31·14 lakhs obtained  (ii) Rupees 0·74 laks. 12·31 lakhs.  (iii) The entire che (iv) Saving occurred Head  14—Vigilance—  O  S  R	final saving of Rein March 1989 pro  akh were surrender  arged provision rein  and mainly under:  1,19.95  21.54  —0.34	red in March 1989, ult mained unutilised  Total grant	Actual expenditure (In lakhs of rupees)	ary grant of d grant was Excess+- Saving
(March 1989)  Notes and comments—  (i) In view of the les. 31 14 lakhs obtained  (ii) Rupees 0.74 lasts.  (iii) The entire che (iv) Saving occurred Head  14—Vigilance—  O  S  R  O1—Vigilance Department	final saving of Rein March 1989 pro  akh were surrender  arged provision reinder  and mainly under:  1,19.95  21.54  —0.34	red in March 1989, ult mained unutilised  Total grant	Actual expenditure (In lakhs of rupees)	ary grant of d grant was Excess+- Saving
(March 1989)  Notes and comments—  (i) In view of the is. 31-14 lakhs obtained  (ii) Rupees 0.74 laks.  (iii) The entire che (iv) Saving occurred Head  14—Vigilance—  O2—Vigilance Bureau—  O  S  R	final saving of Rein March 1989 pro  akh were surrender  arged provision reinder  and mainly under:  1,19.95  21.54  —0.34	red in March 1989, ult mained unutilised  Total grant	Actual expenditure (In lakhs of rupees)	ary grant of d grant was Excess+- Saving
(i) In view of the Rs. 31 ·14 lakhs obtained (ii) Rupees 0 ·74 laks. (iii) The entire che (iv) Saving occurred Head  Output  O	final saving of Rein March 1989 pro  akh were surrender  arged provision reinder  and mainly under:  1,19.95  21.54  —0.34	red in March 1989, ult mained unutilised  Total grant	Actual expenditure (In lakhs of rupees)	d grant was , , Excess-i Saving

# APPENDIX—CONSOLIDATED STATEMENT OF RECOVERIES

Grant-wise details of estimates and actuals of recoveries adjusted in the account for 1988-89 in reduction of expenditure (referred to in the summary of Appropriation Accounts at page 8)

	В	udget Estimate	s Ac	tuals	Actuals compared Estima	d with Budget tes	
	•			•		More+ Less—	
Number and name of grant	Reve	nue Capital	l Reyent		Revenue	Capital	
1	2	3	4	5	· 6	7	
1—Agriculture and		1,19,30,000	······································	1,32,16,017		+ 12,86,017	
Forests 3—Co-operation	••	••	••	3,13,83,202	••	+3,13,83,202 8,35,000	
5—Education	••	8,40,000		5,000 1,88,44,46,505		-2,81,85,98,495	
9—Food and Supplies	••	4,70,30,45,000	•••				
12—Home Affairs and Justice	9,00,000		9,00,000	••		••	
15—Irrigation and Power	12,18,26,000	1,56,39,17,000	0 15,43,19,216	3,17,01,90,466	+ 3,24,93,216	+1,60,62,73,466	
17—Local Government, Housing and Urban Development		4,05,00,00	00	4,37,59,36		+32,59,369	
21—Public Works	25,96,70,000		. 1,00,90,71,8	366 9,43,98	6 +74,94,01,866		
27-Tourism and Cultural Affairs		٠	••	11,00.00			
28—Transport	1,00,00,000						
Total	39,23,96,00	0 6,37,36,3	2,000 1,17,32,3	1,088 5,24.83,27	,850 +78,08,35,0	088 —1,12,53,04,	

APPROPRIATION ACCOUNTS FOR THE YEAR 1989-89



Ņ	<u>,</u> 1	i i lagring	
Page No.	Particulars .	For	<u>Read</u>
20.	3rd line	December	December -
39.	lst line	Grand No.	Grant No.
112.	3rd line from hottom	lartly	partly
140.	9th line from bottom	Electonic	Electronia
158.	2nd line	Dįstributries	Distributaries
171.	5th-6th line	Distributeries	Distributaries
266,	17th line	Schehuled	Scheduled
269.	12th line	Captial	Capital
270.	3rd line	Graet	Grant
270, _	7th line	Revenuc	Revenue