

Table of Contents

Introduction:	2
Steps to access SPARROW application through SACCESS:	2
Note:	



Access of SPARROW Application Through SACESS

Introduction:

SACCESS is an application providing WebVPN over internet. NIC WebVPN service provides user friendly and secure access to internal applications over public network. Users can access internal web applications hosted in NIC Data Centers over any internet connected device using a web browser.

This setup helps ensure that only authorized personnel can access sensitive or restricted government applications, enhancing both security and efficiency.

Steps to access SPARROW application through SACCESS:

Step I: Officer will login using their official NIC or government email credentials into **SACCESS** portal. (**URL: - https://saccess.nic.in**) (Refer Fig: 1.0)

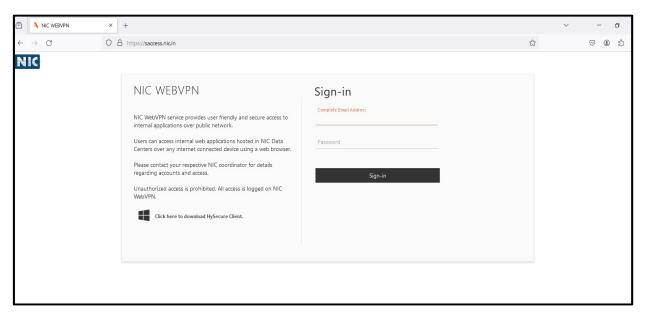


Fig: 1.0



Step II: Officer authenticate in SACCESS portal by choosing either one of the two options (Refer Fig. 1.1).

- 1. Through OTP on the registered Mobile Number
- 2. Or through Mobile Token (Mobile Token based OTP is provided via TOTP supported mobile apps. SMS OTP is provided via text message)

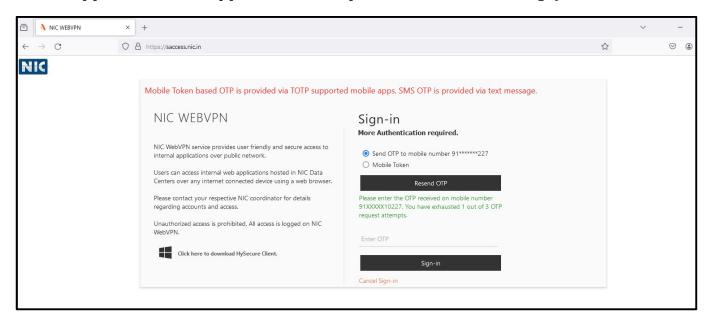


Fig: 1.1

Step III: Officer will get respective SPARROW service icon (Refer **Fig: 1.2**).





Fig: 1.2

Step IV: By clicking on respective service icon (Refer **Fig: 1.3**) will redirect the user to SPARROW login page.

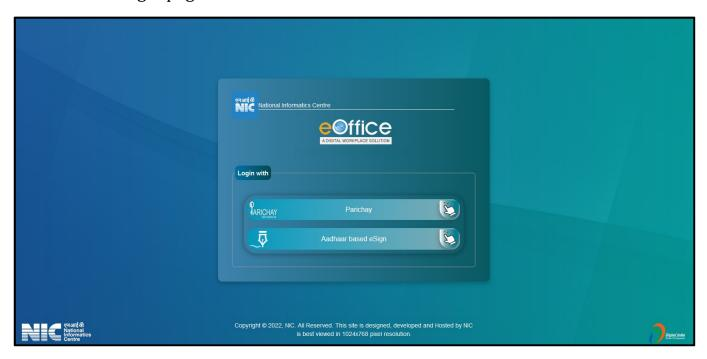


Fig: 1.3

Note: To get an account in SACCESS, officials may contact their respective NIC Coordinators.